Clinton Power Station 8401 Power Road Clinton, IL 61727



U-604278April 29, 2016

10CFR50.36a

Document Control Desk U.S. Nuclear Regulatory Commission Washington, DC 20555

> Clinton Power Station, Unit 1 Facility Operating License No. NPF-62 NRC Docket No. 50-461

Subject:

Clinton Power Station 2015 Annual Radioactive Effluent Release Report

Exelon Generating Company, LLC (Exelon), Clinton Power Station is submitting the 2015 Annual Radioactive Effluent Release Report. This report is submitted in accordance with Technical Specification requirement 5.6.3, "Radioactive Effluent Release Report," and covers the period from January 1, 2015 through December 31, 2015.

There are no commitments contained in this letter.

Questions on this letter may be directed to Mr. Rick Bair, Chemistry Manager, at 217-937-3200.

Respectfully,

Theodore R. Stoner Site Vice President

Clinton Power Station

dra/bsz

Attachments:


Radioactive Effluent Release Report Offsite Dose Calculation Manual (ODCM), Revision 25

cc: Regional Administrator - NRC Region III

NRC Senior Resident Inspector – Clinton Power Station

Office of Nuclear Facility Safety - Illinois Emergency Management Agency

IE48





01 January 2015 - 31 December 2015

ANNUAL RADIOACTIVE EFFLUENT RELEASE REPORT

CLINTON POWER STATION - DOCKET NUMBER 50-461

Prepared by:

Clinton Power Station

TABLE OF CONTENTS

SECTION	TITLE	PAGE
1	Executive Summary	5
2	Introduction	6
3	Supplemental Information	12
4	Radioactive Effluent Data	17
5	Solid Waste Disposal Information	28
6	Dose Measurements and Assessments	32
7	Meteorological Data and Dispersion Estimates	43
8	ODCM Operational Remedial Requirement Reports	103
9	Changes to Radioactive Waste Treatment Systems	104
10	New Locations for Dose Calculation and / or Environmental Monitoring	105
11	Corrections to Data Reported in Previous Reports	108
12	Changes to the Offsite Dose Calculation Manual	109

LIST OF TABLES

TABLE NUMBER	TITLE	PAGE
	Gaseous Effluents – Summation of All Releases	17
1	• 1A Air Doses Due to Gaseous Releases	18
'	1B Doses to a Member of the Public Due to Radioiodines, Tritium, Carbon-14, and Particulates in Gaseous Releases	18
2	Gaseous Effluents – Nuclides Released	19
3	Radioactive Gaseous Waste LLD Values	20
4	Waterborne Effluents – Summation of All Releases	22
5	Waterborne Effluents - Nuclides Released	23
6	Radioactive Liquid Waste LLD Values	24
7	Solid Waste and Irradiated Fuel Shipments	29
8	Maximum Offsite Doses and Dose Commitments to Members of the Public In Each Sector	33
9	Calculated Doses to Members of the Public During Use of the Department of Natural Resources Recreation Area in the East-Southeast Sector within the CPS Site Boundary	36
10	Calculated Doses to Members of the Public During Use of the Road in the Southeast Sector within the CPS Site Boundary	37
11	Calculated Doses for the Residents in the South-Southeast Sector within the CPS Site Boundary	38
12	Calculated Doses for the Residents in the Southwest Sector within the CPS Site Boundary	39
13	Calculated Doses to Members of the Public During Use of the Agricultural Acreage in the South-Southwest Sector within the CPS Site Boundary	40
14	Calculated Doses for the Residents in the West-Southwest Sector within the CPS Site Boundary	41
15	Calculated Doses to Members of the Public During Use of Clinton Lake in the Northwest Sector within the CPS Site Boundary	42
16	Meteorological Data Availability	44
17	Classification of Atmospheric Stability	45
18	Joint Wind Frequency Distribution by Stability Class	46

LIST OF FIGURES

FIGURE NUMBER	TITLE	PAGE
1	CPS Airborne Effluent Release Points	7
2	CPS Waterborne Effluents Release Pathway	8
3	Effluent Exposure Pathways	11
4	Areas Within the CPS Site Boundary Open to Members of the Public	35

SECTION 1

EXECUTIVE SUMMARY

The Annual Radioactive Effluent Release Report is a detailed description of gaseous and liquid radioactive effluents released from Clinton Power Station [CPS] and the resulting radiation doses for the period of 01 January 2015 through 31 December 2015. This report also includes a detailed meteorological section providing weather history of the surrounding area during this period. This information is used to calculate the offsite dose to our public.

The report also includes a summary of the amounts of radioactive material contained in solid waste that is packaged and shipped to a federally approved disposal / burial facility offsite. Additionally, this report notifies the U.S. Nuclear Regulatory Commission [NRC] staff of changes to CPS's Offsite Dose Calculation Manual [ODCM] and exceptions to the CPS effluent monitoring program that must be reported in accordance with ODCM Remedial Requirements 2.7.1.b and 3.9.2.b.

The Report also includes a summary of events that are to be included per ODCM Remedial Requirements.

The NRC requires that nuclear power facilities be designed, constructed, and operated in such a manner as to maintain radioactive effluent releases to unrestricted areas As Low As Reasonably Achievable [ALARA]. To ensure compliance with this criterion, the NRC has established limitations governing the release of radioactivity in effluents.

During 2015, CPS operations were well within these federally required limits. The maximum annual radiation dose delivered to the inhabitants of the area surrounding CPS - due to radioactivity released from the station — was 5.95E-02 [or 0.0595] mR [milli-Roentgen]. The radiation dose to the public in the vicinity of CPS was calculated by using the concentration of radioactive nuclides from each gaseous effluent release coupled with historical weather conditions. The dose from CPS gaseous radioactive effluents was only a small fraction of the limit for the maximum exposed member of the public. There were no liquid effluent releases in 2015. As such, there was no dose received by the public from the liquid radioactive effluent pathway.

SECTION 2

INTRODUCTION

CPS is located in Harp Township, DeWitt County approximately six (6) miles east of the city of Clinton in east-central Illinois. CPS is a ~1,140 megawatt gross electrical power output boiling water reactor. Initial fuel load commenced in September of 1986 with initial criticality of the reactor occurring on 27 February 1987. Commercial operation commenced in April 1987 and the reactor reached 100% power for the first time on 15 September 1987.

CPS releases airborne effluents via two (2) gaseous effluent release points to the environment. They are the Common Station Heating, Ventilating, and Air Conditioning [HVAC] Vent and the Standby Gas Treatment System [SGTS] Vent [see Figure 1]. Each gaseous effluent release point is continuously monitored consisting of a surveillance program of periodic sampling and analysis as specified in the ODCM.

CPS is licensed to release radioactive liquid effluents in a batch mode, however there were no radioactive liquid releases in 2015 at CPS. Each release would have been sampled and analyzed prior to release. Depending upon the amount of activity in a release, liquid effluents would vary from 10 to 300 gallons per minute [GPM]. This volume is then further combined with both Plant Service Water flow [a minimum of approximately 5,000 GPM] along with Plant Circulating Water flow [0 to 567,000 GPM] in the seal well, just prior to entering the 3.4 mile discharge flume into Lake Clinton [see Figure 2].

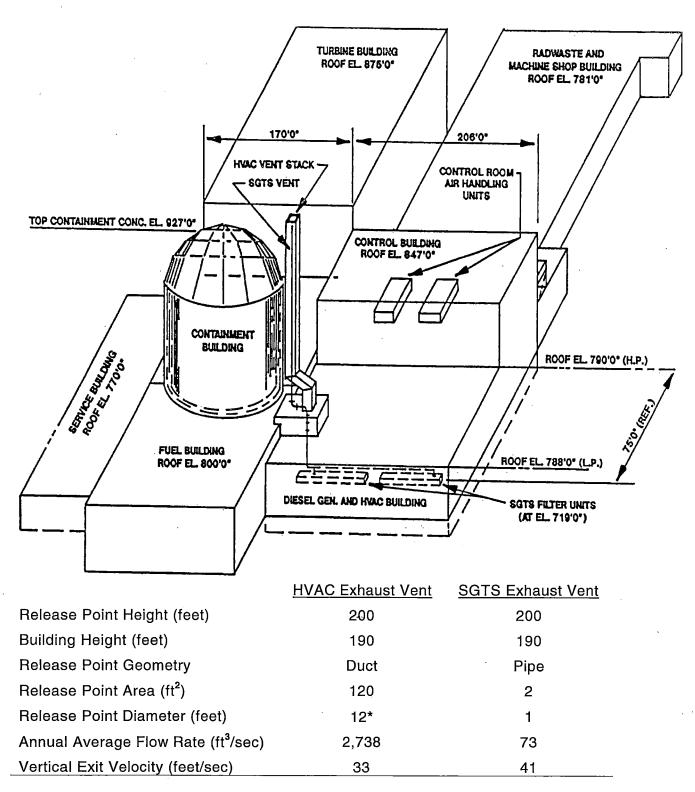
Processing and Monitoring

CPS strictly controls effluents to ensure radioactivity released to the environment is maintained ALARA and does not exceed federal release limit criteria. Effluent controls include the operation of radiation monitoring systems within the plant as well as an offsite environmental analysis program. In-plant radiation monitoring systems are used to provide a continuous indication of radioactivity in effluent streams. Some are also used to collect particulate and radioiodine samples. Radioactive effluent related samples are analyzed in a controlled laboratory environment to identify the specific concentration of those radionuclides being released. Sampling and analysis provides for a more sensitive and precise method of determining effluent composition to complement the information provided by real-time radiation monitoring instruments.

Beyond the plant itself, a Radiological Environmental Monitoring Program [REMP] is maintained in accordance with Federal Regulations. The purpose of the REMP program is to assess the radiological impact on the environment due to the operation of CPS. Implicit in this charter is the license requirement to trend and assess radiation exposure rates and radioactivity concentrations that may contribute to dose to the public. The program consists of two phases; pre-operational and operational. During the pre-operational phase of the program, the baseline for the local radiation environment was established. The operational phase of the program includes the objective of making confirmatory measurements to verify that the in-plant controls for the release of radioactive material are functioning as designed. Assessment of the operational impact of CPS on the environment is based on data collected since initial criticality of the reactor.

Figure 1

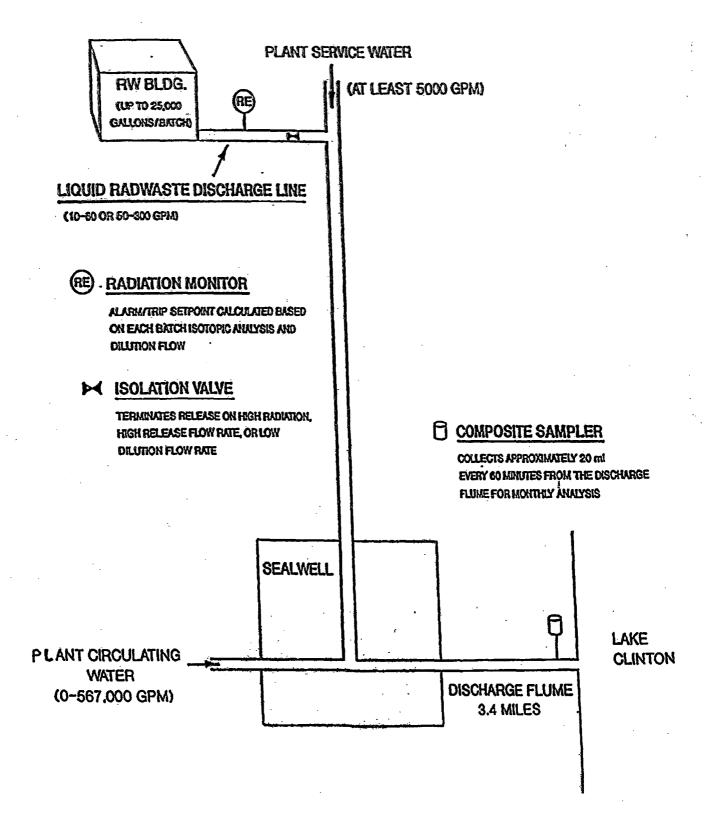
CPS AIRBORNE EFFLUENT RELEASE POINTS



^{*} Effective $2(A/\pi)^2$ diameter

Figure 2

CPS WATERBORNE EFFLUENTS RELEASE PATHWAY



Exposure Pathways

A radiological exposure pathway is the vehicle by which the public may become exposed to radioactivity released from nuclear facilities. The major pathways of concern are those that could cause the highest calculated radiation dose. These pathways are determined from the type and amount of radioactivity released, the environmental transport mechanism, and how the plant environs are used (i.e., residence, gardens, etc.). The environmental transport mechanism includes the historical meteorological characteristics of the area that are defined by wind speed and wind direction. This information is used to evaluate how the radionuclides will be distributed within the surrounding area. The most important factor in evaluating the exposure pathway is the use of the environment by the public living around CPS. Factors such as location of homes in the area, use of cattle for milk, and the growing of gardens for vegetable consumption are important considerations when evaluating exposure pathways. Figure 3 illustrates the effluent exposure pathways that were considered.

The radioactive gaseous effluent exposure pathways include direct radiation, deposition on plants and soil, and inhalation by animals and humans. The radioactive liquid effluent exposure pathways include fish consumption and direct exposure from Clinton Lake.

Dose Assessment

Whole body radiation involves the exposure of all organs in the human body to ionizing radiation. Most naturally occurring background radiation exposures consist of whole body exposure although specific organs can receive radiation exposure from distinct radionuclides. These radionuclides enter the body through inhalation and ingestion and seek different organs depending on the nuclide. For example, radioactive iodine selectively concentrates in the thyroid, radioactive cesium collects in muscle and liver tissue, and radioactive strontium in mineralized bone.

The total dose to organs from a given radionuclide also depends on the amount of activity in the organ and the amount of time that the radionuclide remains in the body. Some radionuclides remain for very short periods of time due to their rapid radioactive decay and / or elimination rate from the body, while others may remain longer.

Radiation dose to the public in the area surrounding CPS is calculated for each release using historical weather conditions coupled with the concentrations of radioactive material present. The dose is calculated for all sixteen geographical sectors surrounding CPS and includes the location of the nearest residents, vegetable gardens producing broad leaf vegetables and dairy animals in all sectors. The calculated dose also uses the scientific concept of a "maximum exposed individual" and "standard man", and the maximum use factors for the environment, such as how much milk an average person consumes and how much air a person breathes in a year.

Section 6 contains more detailed information on dose to the public.

Gaseous Effluents

Gaseous effluent radioactivity released from CPS is classified into two (2) categories. The first category is noble gases. The second category consists of I^{131} , I^{133} , H^3 , C^{14} and all radionuclides in particulate form with radioactive half-lives greater than eight (8) days. Noble gases - such as xenon and krypton - are biologically and chemically non-reactive. As such, these radionuclides – specifically Kr^{85m} , Xe^{133} and Xe^{135} – are the major contributors to external doses. Halogens I^{131} and I^{133} , H^3 , C^{14} and radionuclides in particulate form with radioactive half-lives greater than eight (8) days are the major contributors to internal doses.

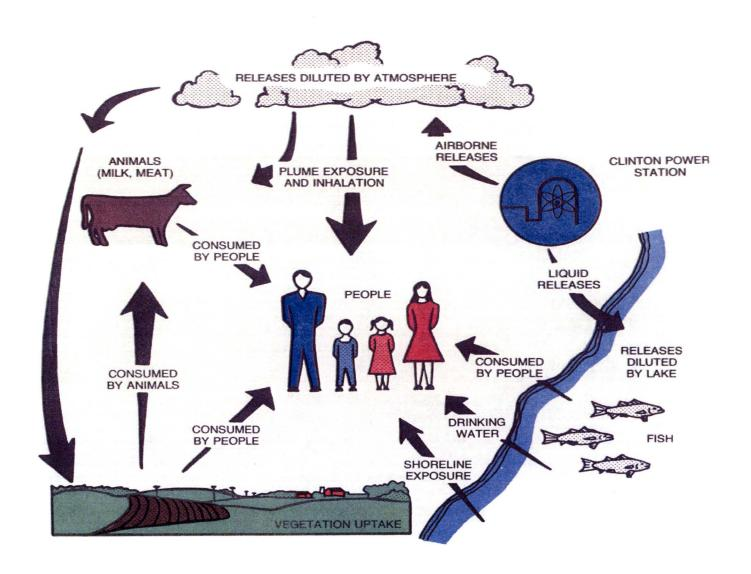
Liquid Effluents

Liquid effluents may originate from two (2) sources at CPS. The first is effluent from the Radioactive Waste Treatment System. This water is demineralized prior to release. Samples are taken after the tank has been allowed to adequately recirculate. The second is from heat exchanger leaks found in closed cooling water systems that service radioactively contaminated systems. This would be considered an abnormal release. As a matter of station management commitment, CPS strives to be a zero (0) radioactive liquid release plant. The last liquid release occurred in September of 1992.

Solid Waste Shipments

To reduce the radiation exposure to personnel and maintain the federally required ALARA concept, the NRC and the Department of Transportation [DOT] have established limits on the types of radioactive waste and the amount of radioactivity that may be packaged and shipped offsite for burial or disposal. To ensure that CPS is complying with these regulations, the types of waste and the radioactivity present are reported to the NRC.

FIGURE 3 EFFLUENT EXPOSURE PATHWAYS



SECTION 3

SUPPLEMENTAL INFORMATION

I. REGULATORY LIMITS

The NRC requires nuclear power facilities to be designed, constructed and operated in such a way that the radioactivity in effluent releases to unrestricted areas is kept ALARA. To ensure these criteria are met, each license authorizing nuclear reactor operation includes the Offsite Dose Calculation Manual [ODCM] governing the release of radioactive effluents. The ODCM designates the limits for release of effluents, as well as the limits for doses to the general public from the release of radioactive liquids and gases. These limits are taken from Title 10 of the Code of Federal Regulations, Part 50, Appendix I (10CFR50 Appendix I), Title 10 of the Code of Federal Regulations, Part 20.1301 (10CFR20.1301) and Section 5.5.1 of our Station's Technical Specifications. Maintaining effluent releases within these operating limitations demonstrates compliance with ALARA principles. These limits are just a fraction of the dose limits established by the Environmental Protection Agency [EPA] found within Environmental Dose Standard Title 40, Code of Federal Regulations, Part 190 [40CFR190]. The EPA has established dose limits for members of the public in the vicinity of a nuclear power plant. These dose limits are:

- Less than or equal to 25 mRem per year to the total body.
- Less than or equal to 75 mRem per year to the thyroid.
- Less than or equal to 25 mRem per year to any other organ.

Specific limit information is given below.

A. Gaseous Effluents

- 1. The maximum permissible concentrations for gaseous effluents shall not exceed the values provided within Section 5.5.4.g of Station Technical Specifications. To ensure these concentrations are not exceeded, dose rates due to radioactive materials released in gaseous effluents from the site to areas at and beyond the site area boundary shall be limited to the following:
 - a. Noble gases
 - Less than or equal to 500 mRem/year to the total body.
 - Less than or equal to 3,000 mRem/year to the skin.
 - b. I^{131} , I^{133} , H^3 , C^{14} , and all radionuclides in particulate form with radioactive half-lives greater than eight (8) days:
 - Less than or equal to 1,500 mRem/year to any organ.

- 2. In accordance with Title 10 of the Code of Federal Regulations, Part 50, Appendix I, (10CFR50 Appendix I) air dose due to noble gases released in gaseous effluents to areas at and beyond the site boundary shall be limited to the following:
 - a. Less than or equal to 5 mRad for gamma radiation and less than or equal to 10 mRad for beta radiation during any calendar quarter.
 - b. Less than or equal to 10 mRad for gamma radiation and less than or equal to 20 mRad for beta radiation during any calendar year.
- 3. In accordance with Title 10 of the Code of Federal Regulations, Part 50, Appendix I, (10CFR50 Appendix I), dose to a member of the public (from I¹³¹, I¹³³, H³, C¹⁴, and all radionuclides in particulate form with radioactive half-lives greater than eight (8) days) in gaseous effluents released to areas at and beyond the site boundary shall be limited to the following values:
 - a. Less than or equal to 7.5 mRem to any organ, during any calendar quarter.
 - b. Less than or equal to 15 mRem to any organ, during any calendar year.

B. Liquid Effluents

- 1. The concentration of radioactive material released in liquid effluents to unrestricted areas shall be limited to the values provided within Section 5.5.4.b of Station Technical Specifications for radionuclides other than dissolved or entrained noble gases. For dissolved or entrained noble gases, the concentration shall be limited to 2.0E-04 µCi/ml total activity.
- 2. The dose or dose commitment to a member of the public from radioactive materials in liquid effluents released to unrestricted areas shall be limited to:
 - a. Less than or equal to 1.5 mRem to the total body and less than or equal to 5 mRem to any organ during any calendar quarter.
 - b. Less than or equal to 3 mRem to the total body and less than or equal to 10 mRem to any organ during any calendar year.

II. AVERAGE ENERGY

The CPS ODCM limits the dose equivalent rates due to the release of fission and activation gases to less than or equal to 500 mRem per year to the total body and less than or equal to 3,000 mRem per year to the skin. These limits are based on dose calculations using actual isotopic concentrations from our effluent release streams and not based upon the gross count rate from our monitoring systems. Therefore, the average beta and gamma energies [E] for gaseous effluents as described in Regulatory

Guide 1.21, "Measuring, Evaluating, and Reporting Radioactivity in Solid Wastes and Releases of Radioactive Materials in Liquid and Gaseous Effluents from Light-Water-Cooled Nuclear Power Plants", are not applicable.

III. MEASUREMENT AND APPROXIMATIONS OF TOTAL RADIOACTIVITY

A. Fission and Activation Gases

- 1. Gas samples are collected weekly and are counted on a high purity germanium detector (HPGe) for principal gamma emitters. The HVAC and SGTS release points are continuously monitored and the average release flow rates for each release point are used to calculate the total activity released during a given time period.
- 2. Tritium is also collected by passing a known volume of the sample stream through a gas washer containing a known quantity of demineralized water. The collected samples are distilled and analyzed by liquid scintillation. The tritium released was calculated for each release point from the measured tritium concentration, the volume of the sample, the tritium collection efficiency, and the respective stack exhaust flow rates.
- 3. Carbon-14 release values were estimated using the methodology included in the EPRI Technical Report 1021106, using the 2015 Clinton Power Station specific parameters of normalized Carbon-14 production rate of 5.049 Ci/GWt-yr, a gaseous release fraction of 0.99, a Carbon-14 carbon dioxide fraction of 0.95, a reactor power rating of 3473 MWt, and equivalent full power operation of 332.24 days.

B. Iodines

lodine is continuously collected on a silver zeolite cartridge filter via an isokinetic sampling assembly from each release point. Filters are normally exchanged once per week and then analyzed on an HPGe system. The average flow rates for each release point are averaged over the duration of the sampling period and these results - along with specific isotopic concentrations - are then used to determine the total activity released during the time period in question.

C. Particulates

Particulates are continuously collected on a filter paper via an isokinetic sampling assembly on each release point. Filters are normally exchanged once per week and then analyzed on an HPGe system. The average flow rates for each release point are averaged over the duration of the sampling period and these results - along with specific isotopic concentrations - are then used to determine the total activity released during the time period in question.

D. Liquid Effluents

Each tank of liquid radwaste is recirculated for at least two (2) tank volumes, sampled, and analyzed for principal gamma emitters prior to release. Each sample tank is recirculated for a sufficient amount of time prior to sampling ensuring that a representative sample is obtained. Samples are then analyzed on an HPGe system and liquid release permits are generated based upon the values obtained from the isotopic analysis and the most recent values for H³, gross alpha, Fe⁵⁵, Sr³⁰ and Sr⁰¹. An aliquot based on release volume is saved and added to composite containers. The concentrations of composited isotopes and the volumes of the releases associated with

these composites establish the proportional relationships that are then utilized for calculating the total activity released for these isotopes.

IV. DESCRIPTION OF ERROR ESTIMATES

Estimates of measurement and analytical error for gaseous and liquid effluents are calculated as follows:

$$E_T = \sqrt{[(E_1)^2 + (E_2)^2 + ...(E_n)^2]}$$

where:

 E_T = total percent error, and

 $E_1...E_N$ = percent error due to calibration standards,

laboratory analysis, instruments, sample flow, etc.

SECTION 4

RADIOACTIVE EFFLUENT DATA

TABLE 1

GASEOUS EFFLUENTS - Summation Of All Releases Data Period: 01 January 2015 – 31 December 2015 Continuous Mixed Mode

		Units	ts Quarter Qua		Quarter	Quarter	Est.
			1	2	3	4	Total Error, %
Λ	Fission & Activation	Gases	!		3	<u> </u>	
1.	Total Release	Ci	2.745E+00	5.675E+00	1.601E+00	5.634E+00	30
2.	Average release		2.11-102.100	0.0702100	1.0012100	0.0042100	
	rate for period	μCi/sec	3.530E-01	7.217E-01	2.015E-01	7.088E-01	
3.	Percent of ODCM Limit	%	*	*	*	*	
B.	lodines						
1.	Total Iodine-131	Ci	1.981E-05	1.346E-05	0.000E+01	1.811E-06	31
2.	Average release rate for period	μCi/sec	2.547E-06	1.712E-06	0.000E+01	2.278E-07	
3.	Percent of ODCM Limit	%	*	*	*	*	
C.	Particulates				·		-
1.	Particulates with half-lives >8 days	Ci	3.715E-05	7.399E-05	5.082E-06	9.984E-06	24
2.	Average release rate for period	μCi/sec	4.778E-06	9.411E-06	6.393E-07	1.256E-06	
3.	Percent of ODCM Limit	%	*	*	*	*	
4.	Gross alpha radioactivity	Ci	0.000E+01	0.000E+01	0.000E+01	0.000E+01	
	Tritium						
1.	Total Release	Ci	6.832E+00	5.133E+00	5.066E+00	5.976E+00	21
2.	Average release rate for period	μCi/sec	8.786E-01	6.528E-01	6.373E-01	7.519E-01	
3.	Percent of ODCM Limit	%	*	*	*	*	
E.	Carbon-14						_
1.	Total Release	Ci	4.008E+00	3.210E+00	4.368E+00	4.375E+00	
2.	Average release Rate for period	μCi/sec	5.154E-01	4.083E-01	5.495E-01	5.504E-01	

^{*} Applicable limits are expressed in terms of dose. See Tables 1A and 1B of this report.

TABLE 1A

Air Doses Due to Gaseous Releases

Doses per Quarter

<u>-</u>	, <u> </u>								
Type of	ODCM	1 st	% of	2 nd	% of	3 rd	% of	4 th	% of
Radiation	Limit	Quarter	Limit	Quarter	Limit	Quarter	_Limit	Quarter	Limit
Gamma	5 mRad	1.27E-04	2.54E-03	2.44E-04	4.88E-03	7.41E-05	1.48E-03	2.61E-04	5.22E-03
Beta	10 mRad	4.48E-05	4.48E-04	9.06E-05	9.06E-04	2.61E-05	2.61E-04	9.20E-05	9.20E-04

Doses per Year

2 0000 pv.			
Type of Radiation	ODCM Limit	Year	% of Limit
Gamma	10 mRad	7.06E-04	7.06E-03
Beta	20 mRad	2.53E-04	1.27E-03

TABLE 1B

Doses to a Member of the Public Due to Radioiodines, Tritium, Carbon-14, and Particulates in Gaseous Releases

Doses per Quarter

_DOSES h	ci Quai	rei							
Type of	ODCM	Quarter	% of						
Organ	Limit	1	Limit	_ 2	Limit	3	Limit	4	Limit
Bone	7.5	1.49E-02	1.99E-01	1.20E-02	1.59E-01	1.63E-02	2.17E-01	1.63E-02	2.17E-01
Liver	7.5	1.14E-04	1.52E-03	8.61E-05	1.15E-03	8.35E-05	1.11E-03	9.86E-05	1.31E-03
TBody	7.5	2.98E-03	4.13E-02	2.38E-03	3.32E-02	3.24E-03	4.44E-02	3.25E-03	4.46E-02
Thyroid	7.5	1.82E-04	2.43E-03	1.32E-04	1.76E-03	8.34E-05	1.11E-03	1.04E-04	1.39E-03
Kidney	7.5	1.13E-04	1.51E-03	8.52E-05	1.14E-03	8.35E-05	1.11E-03	9.85E-05	1.31E-03
Lung	7.5	1.13E-04	1.51E-03	8.51E-05	1.13E-03	8.34E-05	1.11E-03	9.85E-05	1.31E-03
GI LLI	7.5	1.15E-04	1.53E-03	9.16E-05	1.22E-03	8.38E-05	1.12E-03	9.92E-05	1.32E-03

Doses per Year

Type of Organ	ODCM Limit	Dose	% of Limit
Bone	15	5.95E-02	3.96E-01
Liver	15	3.82E-04	2.55E-03
TBody	15	1.19E-02	8.17E-02
Thyroid	15	5.01E-04	3.34E-03
Kidney	15	3.80E-04	2.53E-03
Lung	15	3.80E-04	2.53E-03
GI LLI	15	3.90E-04	2.60E-03

TABLE 2

CLINTON POWER STATION GASEOUS EFFLUENTS - Nuclides Released

YEAR: 2015

Mixed Mode Release	Х
Elevated Release	San Dis
Ground-Level Release	

Continuous Mode	Х
Batch Mode	

	Units	Quarter	Quarter	Quarter	Quarter
A. Fission Gases [1]		1 ^[2]	2 ^[2]	3 ^[2]	4 ^[2]
Xe-135	Ci	0.00E+01	5.06E-01	0.00E+01	0.00E+01
Ar-41	Ci	2.74E+00	5.17E+00	1.60E+00	5.63E+00
Total for Period	Ci	2.74E+01	5.67E+00	1.60E+00	5.63E+00
B. lodines [1]					
j ¹³¹	C:	1.98E-05	1.35E-05	0.00E+01	1.81E-06
l ¹³³	Ci	5.94E-05	4.14E-05	0.00E+01	0.00E+01
Total for Period	Ci	7.92E-05	5.49E-05	0.00E+01	1.80E-06
C. Particulates [1]					
Co ⁶⁰	Ci	0.00E+01	8.23E-06	0.00E+01	0.00E+01
Na ²⁴	Ci	7.70E-05	9.07E-06	0.00E+01	0.00E+01
Tc ^{99M}	Ci	4.78E-05	0.00E+01	0.00E+01	0.00E+01
As ⁷⁶	Ci	8.36E-05	0.00E+01	0.00E+01	0.00E+01
Y ^{91M}	Ci	3.81E-02	4.80E-04	0.00E+01	0.00E+01
Mo ⁹⁹	Ci	3.97E-06	0.00E+01	0.00E+01	0.00E+01
Mn ⁵⁴	Ci	3.72E-05	5.38E-05	5.08E-06	9.98E-06
Cs ¹³⁸	. Ci	0.00E+01	1.16E-02	0.00E+01	4.21E-02
Cr ⁵¹	Ci	0.00E+01	1.20E-05	0.00E+01	0.00E+01
Gross Alpha	Ci	0.00E+01	0.00E+01	0.00E+01	0.00E+01
Total for Period	Ci	3.83E-02	1.21E-02	5.08E-06	4.21E-02
D. Tritium [1]					
Total for Period	Ci	6.83E+00	5.13E+00	5.07E+00	5.98E+00
E. Carbon-14 [1]	<u> </u>				
Total for Period	Ci	4.01E+00	3.21E+00	4.37E+00	4.38E+00

- Ten (10) times the values found in 10CFR20 Appendix B, Table 2, Column 1 are used for all Effluent Concentration Limit [ECL] calculations. For dissolved and entrained noble gases, the concentration is limited to 2.00E-04 μCi/cc total activity.
- The lower the value of the actual sample activity with respect to background activity the greater the counting error. Proportionally, large errors are reported for the various components of CPS gaseous effluents because of their consistent low sample activity.

An entry of 0.00E+01 indicates that the Minimum Detectable Activity (MDA) concentration of the radionuclide was below the LLD value listed in Table 6.

TABLE 3

RADIOACTIVE GASEOUS WASTE LLD VALUES

TYPE OF ACTIVITY ANALYSIS	Lower Limit of Detection (LLD) ^a (μCi/cc)
Principal Gamma Emitters, [Noble Gases] ^{b,c}	≤1.00E-04
H ^{3 c}	≤1.00E-06
^{131 d}	≤1.00E-12
¹³³ d	≤1.00E-10
Principal Gamma Emitters, [Particulates] ^{b,e}	≤1.00E-11
Sr ⁸⁹ , Sr ^{90 g}	≤1.00E-11
Gross Alpha ^f	≤1.00E-11

Table 3 Notations

The Lower Limit of Detection (LLD) as defined for purposes of these specifications, as an "a priori" determination of the smallest concentration of radioactive material in a sample that will yield a net count - above system background - that will be detected with a 95% probability and with a low (5%) probability of incorrectly concluding that a blank observation represents a "real" signal.

For a particular measurement system, which may include radiochemical separation:

$$LLD = \frac{4.66 \cdot s_b}{E \cdot V \cdot 2.22 \times 10^6 \cdot Y \cdot e^{-\lambda \Delta t}}$$

Table 3 Notations (continued)

Where:

LLD is the "a priori" lower limit of detection as defined above, as μCi per unit mass or volume,

 s_b is the standard deviation of the background counting rate or of the counting rate of a blank sample as appropriate, in counts per minute (cpm),

E is the counting efficiency, in counts per disintegration,

V is the sample size in units of mass or volume,

2.22E+06 is the number of disintegrations per minute (dpm) per microcurie,

Y is the fractional radiochemical yield, when applicable,

 λ is the radioactive decay constant for the particular radionuclide (sec⁻¹) and

 Δt for plant effluents is the elapsed time between the midpoint of sample collection and the time of counting (sec).

Typical values of E, V, Y, and Δt should be used in the calculation.

The LLD is defined as an *a priori* (before the fact) limit representing the capability of a measurement system and not as an *a posteriori* (after the fact) limit for a particular measurement.

^bThe principal gamma emitters for which the LLD specification applies include the following radionuclides: Kr⁸⁷, Kr⁸⁸, Xe¹³³, Xe^{133m}, Xe¹³⁵, and Xe¹³⁸ in noble gas releases and Mn⁵⁴, Fe⁵⁹, Co⁵⁸, Co⁶⁰, Zn⁶⁵, Mo⁹⁹, I¹³¹, Cs¹³⁴, Cs¹³⁷, Ce¹⁴¹, and Ce¹⁴⁴ in iodine and particulate releases. This list does not mean that only these nuclides are to be considered. Other gamma peaks that are identifiable - together with those of the above nuclides - shall also be analyzed and reported in the Radioactive Effluent Release Report.

^cWeekly grab sample and analysis

^dContinuous charcoal sample analyzed weekly

^eContinuous particulate sample analyzed weekly

^fComposite particulate sample analyzed monthly

^gComposite particulate sample analyzed quarterly

TABLE 4

WATERBORNE EFFLUENTS - Summation Of All Releases Data Period: 01 January 2015 through 31 December 2015

There were zero (0) liquid radwaste releases from CPS in 2015.

		Units	Quarter 1	Quarter 2	Quarter 3	Quarter 4	Est. Total Error, %
Α.	Fission & Activation P	roducts					
1.	Total Release	Ci	0.00E+01	0.00E+01	0.00E+01	0.00E+01	N/A
2.	Average diluted concentration during period	μCi/ml	0.00E+01	0.00E+01	0.00E+01	0.00E+01	
3.	Percent of ODCM Limit	%	N/A	N/A	N/A	N/A	
	Tritium		· · · · · · · · · · · · · · · · · · ·		· · · · · · · · · · · · · · · · · · ·		
1.	Total Release	Ci	0.00E+01	0.00E+01	0.00E+01	0.00E+01	N/A_
2.	Average diluted concentration during period	μCi/ml	0.00E+01	0.00E+01	0.00E+01	0.00E+01	
3.	Percent of ODCM Limit	%	N/A	N/A	N/A	N/A	
	Dissolved and Entrain			, -			,
1.	Total Release	Ci	0.00E+01_	0.00E+01	0.00E+01	0.00E+01	N/A
2.	Average diluted concentration during period	μCi/ml	0.00E+01	0.00E+01	0.00E+01	0 <u>.</u> 00E+01	
3.	Percent of ODCM Limit	%	N/A	N/A	N/A	N/A	
D.	Gross Alpha Radioact	ivity					
	Gross alpha radioactivity	Ci	0.00E+01	0.00E+01	0.00E+01	0.00E+01	N/A
Rele	Volume of Waste eased (prior to tion)	Liters	0.00E+01	0.00E+01	0.00E+01	0.00E+01	N/A
1	Volume of dilution er used during period	Liters	0.00E+01	0.00E+01	0.00E+01	0.00E+01	N/A

TABLE 5

WATERBORNE EFFLUENTS - Nuclides Released [1] Data Period: 01 January 2015 - 31 December 2015 All Modes

There were zero (0) liquid radwaste releases from CPS in 2015.

Continuous Mode			Batc	h Mode	X
Nuclide	Units	Quarter 1	Quarter 2	Quarter 3	Quarter 4
A. Tritium					
H ³	Ci	0.00E+01	0.00E+01	0.00E+01	0.00E+01
		, ,,,,,,,,,,,,,,,,,,,,,,,,,,,,,,,,,,,,,			
B. Fission a	ınd Activa	tion Products			
Sr ⁸⁹	Ci	0.00E+01	0.00E+01	0.00E+01	0.00E+01
Sr ⁹⁰	Ci	0.00E+01	0.00E+01	0.00E+01	0.00E+01
Cs ¹³⁴	Ci	0.00E+01	0.00E+01	0.00E+01	0.00E+01
Cs ¹³⁷	Ci	0.00E+01	0.00E+01	0.00E+01	0.00E+01
¹³¹	Ci	0.00E+01	0.00E+01	0.00E+01	0.00E+01
Co ⁵⁸	Ci	0.00E+01	0.00E+01	0.00E+01	0.00E+01
Co ⁶⁰	Ci	0.00E+01	0.00E+01	0.00E+01	0.00E+01
Fe ⁵⁹	Ci	0.00E+01	0.00E+01	0.00E+01	0.00E+01
Zn ⁶⁵	Ci	0.00E+01	0.00E+01	0.00E+01	0.00E+01
Mn ⁵⁴	Ci	0.00E+01	0.00E+01	0.00E+01	0.00E+01
Cr ⁵¹	Ci	0.00E+01	0.00E+01	0.00E+01	0.00E+01
Zr/Nb ⁹⁵	Ci	0.00E+01	0.00E+01	0.00E+01	0.00E+01
Mo ⁹⁹	Ci	0.00E+01	0.00E+01	0.00E+01	0.00E+01
Tc-99m	Ci	0.00E+01	0.00E+01	0.00E+01	0.00E+01
Ba/La ¹⁴⁰	Ci	0.00E+01	0.00E+01	0.00E+01	0.00E+01
Ce ¹⁴¹	Ci	0.00E+01	0.00E+01	0.00E+01	0.00E+01
Ce ¹⁴⁴	Ci	0.00E+01	0.00E+01	0.00E+01	0.00E+01
Total	Ci	0.00E+01	0.00E+01	0.00E+01	0.00E+01
C. Dissolved and Entrained Noble Gases					0.000
Xe ¹³³	Ci	0.00E+01	0.00E+01	0.00E+01	0.00E+01
Xe ¹³⁵	Ci	0.00E+01	0.00E+01	0.00E+01	0.00E+01
Total	Ci	0.00E+01	0.00E+01	0.00E+01	0.00E+01

 $^{^{[1]}}$ A value corresponding to ten times the values found in 10CFR20 Appendix B, Table 2, Column 2 is used for all Effluent Concentration Limit (ECL) calculations. For dissolved and entrained noble gases, the concentration is limited to 2.00E-04 $\mu\text{Ci/ml}$ total activity.

TABLE 6

RADIOACTIVE LIQUID WASTE LLD VALUES

TYPE OF ACTIVITY ANALYSIS	Lower Limit of Detection (LLD) ^a (μCi/ml)
Principal Gamma Emitters ^b	≤5.00E-07
[¹³¹	≤1.00E-06
Dissolved and Entrained Gases (Gamma Emitters) °	≤1.00E-05
H ³	≤1.00E-05
Gross Alpha	≤1.00E-07
Sr ⁸⁹ , Sr ⁹⁰	≤5.00E-08
Fe ⁵⁵	≤1.00E-06

Table 6 Notations

^aThe Lower Limit of Detection (LLD) as defined for purposes of these specifications, as an "a priori" determination of the smallest concentration of radioactive material in a sample that will yield a net count - above system background - that will be detected with a 95% probability and with only a 5% probability of falsely concluding that a blank observation represents a "real" signal.

For a particular measurement system, which may include radiochemical separation:

$$LLD = \frac{4.66 \cdot s_b}{E \cdot V \cdot 2.22 \times 10^6 \cdot Y \cdot e^{-\lambda \Delta t}}$$

Where:

LLD is the "a priori" lower limit of detection as defined above, as μCi per unit mass or volume,

 s_b is the standard deviation of the background counting rate or of the counting rate of a blank sample as appropriate, in counts per minute (cpm),

Table 6 Notations (continued)

E is the counting efficiency, as counts per disintegration,

V is the sample size in units of mass or volume,

2.22E+06 is the number of disintegrations per minute (dpm) per microcurie,

Y is the fractional radiochemical yield, when applicable,

 λ is the radioactive decay constant for the particular radionuclide (sec⁻¹) and

 Δ_t for plant effluents is the elapsed time between the midpoint of sample collection and the time of counting (sec).

Typical values of E, V, Y, and λt should be used in the calculation.

The LLD is defined as an *a priori* (before the fact) limit representing the capability of a measurement system and not as an *a posteriori* (after the fact, MDA) limit for a particular measurement.

The principal gamma emitters for which the LLD requirement applies include the following radionuclides: Mn⁵⁴, Fe⁵⁹, Co⁵⁸, Co⁶⁰, Zn⁶⁵, Mo⁹⁹, Cs¹³⁴, Cs¹³⁷, Ce¹⁴¹, and Ce¹⁴⁴ shall also be measured, but with an LLD of 5.0E-06. This list does not mean that only these nuclides are detected and reported. Other gamma peaks that are measurable - together with those of the above nuclides - shall also be analyzed and reported in the Radioactive Effluent Release Report.

 $^{\circ}$ Dissolved and entrained gases are: Xe^{133} , Xe^{135} , Xe^{138} , Kr^{85m} , Kr^{87} and Kr^{88} .

BATCH RELEASES

There were zero (0.0) liquid radwaste releases from CPS in 2015.

A.	Batch Liquid Releases: 2015	
1.	Number of batch releases:	0
2.	Total time period for batch releases:	N/A
3.	Maximum time period for batch release:	N/A
4.	Average time period for batch release:	N/A
5.	Minimum time period for batch release:	N/A
6.	Average stream flow during periods of release:	N/A
7.	Total waste volume:	N/A
8.	Total dilution volume:	N/A
В.	Batch Gaseous Releases: 2015	
1.	Number of batch releases:	0
2.	Total time period for batch releases:	N/A
3.	Maximum time period for batch release:	N/A
4.	Average time period for batch release	N/A
5.	Minimum time period for batch release:	N/A

ABNORMAL RELEASES

Information concerning abnormal radioactive liquid and gaseous releases is presented below for the year 2015. There were no abnormal or unplanned liquid or gaseous releases from CPS in 2015.

Liquid Releases:

Number of Abnormal Liquid Releases: Zero (0)

Activity Released [Ci]

Nuclides	Activity [Ci]
N/A	0.0
Total	0.0

Gaseous Releases:

Number of Abnormal Gaseous Releases: Zero (0)

Activity Released [Ci]

Nuclides	Activity [Ci]
N/A	0.0
Total	0.0

SECTION 5

SOLID WASTE DISPOSAL INFORMATION

During this reporting period – 01 January 2015 through 31 December 2015 - there were twenty-three (23) radioactive waste shipments and zero (0) irradiated fuel shipments from CPS. In addition, the CPS ODCM requires reporting of the following information for solid waste shipped offsite during the above reporting period:

Container volume: Class A Waste: 2.62E+04 ft³ / Class B Waste: 0.0 ft³ / Class C Waste: 0.0 ft³

This total includes Dry Active Waste (DAW), resins, filter sludges and evaporator bottoms.

- 2. Total curie quantity: Class A Waste was 313 curies and Class B Waste was 0.0 curies (determined by dose-to-curie and sample concentration methodology estimates) and Class C Waste was 0.0 curies in 2015.
- 3. Principal radionuclides: See A.2 for listing of measured radionuclides.
- 4. Source of waste and processing employed: Resins, filter sludges and evaporator bottoms dewatered and non-compacted dry active waste.
- 5. Type of container: Type A, Type B and Strong Tight Container.
- 6. Solidification agent or absorbent: None.

Table 7
SOLID WASTE AND IRRADIATED FUEL SHIPMENTS

A.1 Solid Waste Shipped Offsite for Burial or Disposal: [NOT irradiated fuel]

,	A.1. Type of Waste	Units	January – June 2015	July – December 2015	Est. Total Error, %
a.	Spent resins, filter sludges, evaporator	ft ³	1.43E+03	6.14E+02	25
	bottoms, etc.	Ci	172	129	<u>.</u>
	Dry compactable	ft ³	1.51E+04	9.08E+03	
b.	b. waste, contaminated		The Control of the Co		
	equipment, etc.	Ci	0.183	12.3	
	Irradiated	ft ³	0	0	
c.	components, control	No.		the second of	25
L	rods, etc.	Ci	0	0	
		ft ³	0.0	0.0	
d.	Other Wastes	· in the state of	ng a Sangaran ng Asangan ng Kabupatan ng Kab		25
		Ci	0.0	0.0	

^{*} Total curie quantity and principal radionuclides were determined by measurements.

A.2 Estimate of major nuclide composition (by type of waste)

1. Spent resins, filters, evaporator bottoms, etc.

Waste	Nuclide	% Percent	Curies
Class	Name	Abundance	Curies
A	Mn ⁵⁴	6.9	20.6
	Fe ⁵⁵	80.8	243
	Co ⁶⁰	8.3	25
	C ¹⁴	2.5	7.36
	Other	1.6	4.87

Waste Class	Nuclide Name	% Percent Abundance	Curies
В	Mn ⁵⁴	0.0	0.0
	Fe ⁵⁵	0.0	0.0
	Co ⁶⁰	0.0	0.0
	C ¹⁴	0.0	0.0

2. Dry compactable waste, contaminated equipment, etc.

Waste	Nuclide	% Percent	Curies
Class	Name_	Abundance	Curies
A	Mn ⁵⁴	14.9	1.87
	Fe ⁵⁵	50.0	6.26
	Co ⁶⁰	8.2	1.02
	Zn ⁶⁵	6.2	0.77
	Co ⁵⁸	1.5	0.18
	C ¹⁴	17.8	2.23
	Other	1.5	0.19

Table 7 (continued)

SOLID WASTE AND IRRADIATED FUEL SHIPMENTS

3. Irradiated Components

Waste Class	Nuclide Name	% Percent Abundance	Curies
A	Mn ⁵⁴	0.0	0.0
The state of the state of	Fe ⁵⁵	0.0	0.0
And Company	Co ⁶⁰	0.0	0.0
	Zn ⁶⁵	0.0	0.0
All the state of t	Other	0.0	0.0

Waste	Nuclide	% Percent	Curies
Class	Name	Abundance	
B	Mn ⁵⁴	0.0	0.0
	Fe ⁵⁵	0.0	0.0
The second secon	Co ⁶⁰	0.0	0.0
	Zn ⁶⁵	0.0	0.0
	Other	0.0	0.0

Waste Class	Nuclide Name	% Percent Abundance	Curies
С	Mn ⁵⁴	0.0	0.0
	Fe ⁵⁵	0.0	0.0
· 中華東西斯里	Co ⁶⁰	0.0	0.0
and the property of the second	Zn ⁶⁵	0.0	0.0
	Other	0.0	0.0

Table 7 (continued)

SOLID WASTE AND IRRADIATED FUEL SHIPMENTS

A.3 Solid Waste Disposition

January - June 2015

Number of Shipments	Mode of Transportation	Destination
5	Hittman Transport	Energy Solutions – Clive, UT Disposal Facility
8	Hittman Transport	Energy Solutions Bear Creek, TN

July - December 2015

Number of Shipments	Mode of Transportation	Destination
3	Hittman Transport	Energy Solutions – Clive, UT Disposal Facility
7	Hittman Transport	Energy Solutions Bear Creek, TN

B. Irradiated Fuel Shipments (Disposition)

Number of Shipments	Mode of Transportation	Destination
N/A	N/A	N/A

SECTION 6

DOSE MEASUREMENTS AND ASSESSMENTS

This section of the Annual Effluent Release Report provides the dose received by receptors around CPS from gaseous and liquid effluents. The dose to the receptor that would have received the highest dose in each sector (defined as the Critical Receptor for that sector) is listed within this report. This section also provides the dose to individuals who were inside the Site Boundary. This section also summarizes CPS's compliance with the requirements found within 49CFR190.

The 2015 maximum expected annual dose from Carbon-14 released from CPS has been calculated using the methodology included in the EPRI Technical Report 1021106 using the maximum gross thermal capacity maintained for 332.24 days of equivalent full power operation.

The assumptions used in determining dose values are as follows:

- All receptors within a five (5) mile radius are included in the Annual Land Use Census. This Annual Census determines what dose pathways are present as well as the distance of each receptor from the site.
- The annual average meteorological data for 2015 was used in conjunction with the Annual Land Use Census to determine the dose to each receptor within five (5) miles.
- The doses for each receptor from each sector were determined using methodologies given in the ODCM.
- The activity used in these assessments is the total activity released by CPS for the year 2015 including radionuclides with half-lives less than eight (8) days and when dose pathway factors were available.
- The occupancy factor was taken into consideration by calculating the dose to individuals using areas inside the Site Boundary in non-residential areas. The occupancy factor is determined by dividing the number of hour[s] of occupancy per year (taken from the ODCM) and dividing that value by the total number of hour[s] per year.
- Dose to individuals using areas inside the Site Boundary (that are not residences) was calculated using the Ground Plane and Inhalation pathways.

TABLE 8

MAXIMUM OFFSITE DOSES AND DOSE COMMITMENTS TO MEMBERS OF THE PUBLIC IN EACH SECTOR Data Period: 01 January 2015 – 31 December 2015

This table illustrates the dose that a member from the public would most likely be exposed to from radioactive effluents in each sector from CPS. These values represent the maximum dose likely to expose a member of the public in each sector.

RECEPTOR INFORMATION				AIRBORNE EFFLUENT DOSE				WATERBORNE			
			lodine and Particulates (mRem).		Noble Gases (mRad)		EFFLUENT DOSE (mRem) ^[1]				
Sector	Distance (miles)	Pathways	Organ	Age	Organ	Skin	Total Body	Gamma	Beta	Organ	Total Body
. N	0.9	GP, I, M, V	В _	A.	2.53E-03	2.55E-05	8.92E-04	6.16E-04	2.21E-04	0.00E+01	0.00E+01
NNE	0.9	GP, I, V	В	Α	2.19E-03	2.60E-05	7.87E-04	6.07E-04	2.18E-04		
NE	1.3	GP, I, V	В	Α	7.60E-04	5.77E-06	3.02E-04	2.68E-04	9.62E-05		
ENE	1.8	GP, I, V	В	Α	7.03E-04	6.26E-06	2.71E-04	2.31E-04	8.31E-05		
Е	1.0	GP, I, V	В	Α	1.38E-03	1.85E-05	4.79E-04	3.47E-04	1.24E-04		
ESE	3.2	GP, I, V	В	Α	5.02E-04	3.59E-06	2.02E-04	1.81E-04	6.50E-05	ļ	
SE	2.8	GP, I	В	С	6.76E-04	4.22E-06	1.60E-04	1.66E-04	5.97E-05		
SSE	1.7	GP, I,V	В	Α	8.11E-04	2.66E-06	2.49E-04	1.08E-04	3.89E-05		
S	3.0	GP, I, V	В	Α	3.77E-04	3.29E-06	1.46E-04	1.25E-04	4.50E-05		
ssw	2.9	GP, I	В	Т	4.57E-04	3.34E-06	1.20E-04	1.55E-04	5.57E-05		•
sw	0.8	GP, I, V	В	Α	1.02E-03	2.49E-06	3.37E-04	1.67E-04	5.99E-05		
wsw	2.2	GP, I, V	В_	Α	4.26E-04	2.88E-06	1.72E-04	1.56E-04	5.62E-05		
W	1.2	GP, I	В	С	5.64E-04	4.79E-06	1.34E-04	1.38E-04	4.97E-05		
wnw_	1.6	GP, I	В	Α_	4.04E-04	2.82E-06	1.63E-04	1.47E-04	5.28E-05		
NW	1.6	GP, I	В	Α	5.55E-04	2.55E-06	1.32E-04	1.85E-04	6.65E-05		
NNW	1.3	GP, I, M, V	В	Α	1.39E-03	1.14E-05	5.27E-04	4.02E-04	1.44E-04		

Key for Table 8

GP = Ground Plane	V = Vegetables	A = Adult
I = Inhalation	B = Bone	T = Teen
M = Cows Meat		I = Infant
		C = Child

All doses were within all regulatory limits, including limits from 40CFR190.

There were zero (0) liquid radwaste releases from CPS in 2015.

COMPLIANCE WITH 40CFR190 REQUIREMENTS

Thermoluminescent dosimeters [TLD] are stationed around CPS to measure the ambient gamma radiation field. Monitoring stations are placed near the site boundary and approximately five (5) miles from the reactor, in locations representing the sixteen (16) compass sectors. Other locations are chosen to measure the radiation field at places of special interest such as nearby residences, meeting places and population centers. Control sites are located further than ten (10) miles from the site, in areas that should not be affected by plant operations. The results from the TLDs are reported in the Annual Radiological Environmental Monitoring Report [REMP]. The results from this effort indicated no excess dose to offsite areas.

Additionally, NUREG-0543, METHODS FOR DEMONSTRATING LWR COMPLIANCE WITH THE EPA URANIUM FUEL CYCLE STANDARD (40 CFR PART 190) states in section IV, "As long as a nuclear plant site operates at a level below the Appendix I reporting requirements, no extra analysis is required to demonstrate compliance with 40 CFR Part 190." The organ and whole body doses reported in Table 8 are determined using 10 CFR 50 Appendix I methodology. The doses reported are well below the limits of Appendix I.

DOSE TO MEMBERS OF THE PUBLIC WITHIN THE SITE BOUNDARY

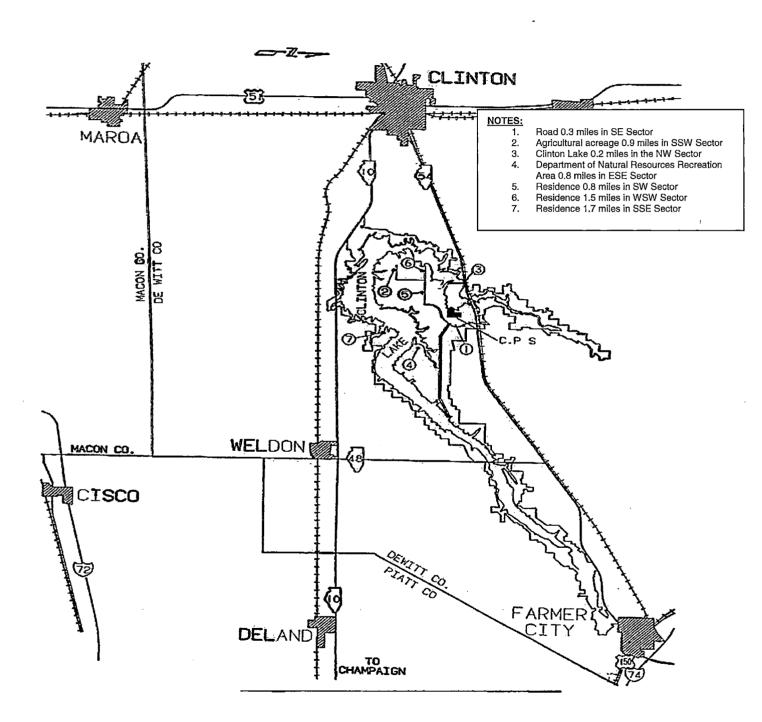
CPS Offsite Dose Calculation Manual section 6.2 requires that the Radioactive Effluent Release Report include an assessment of the radiation doses from radioactive liquids and gaseous effluents to MEMBERS OF THE PUBLIC due to their activities inside the SITE BOUNDARY. Within the CPS site boundary there are seven areas that are open to members of the public as identified by CPS ODCM Table 5-3 (see Figure 4):

- The Department of Natural Resources Recreation Area at 1.287 kilometers (0.8 miles) in the ESE sector
- A road at 0.495 kilometers (0.3 miles) in the SE sector
- A residence at 2.736 kilometers (1.7 miles) in the SSE sector
- A residence at 1.219 kilometers (0.8 miles) in the SW sector
- Agricultural acreage at 1.372 kilometers (0.9 miles) in the SSW sector
- A residence at 2.414 kilometers (1.5 miles) in the WSW sector
- A portion of Clinton Lake at 0.335 kilometers (0.2 miles) in the NW sector

At all of the above locations, the plume, inhalation and ground-plane exposure pathways are used for dose calculations. The 2015 Annual Land Use Census identified no other exposure pathways. All dose calculations were performed using the methodology contained in the CPS ODCM, with the exception of dose due to C-14, which was calculated using methodology included in the EPRI Technical Report 1021106.

FIGURE 4

AREAS WITHIN THE CPS SITE BOUNDARY OPEN TO MEMBERS OF THE PUBLIC



CALCULATED DOSES TO MEMBERS OF THE PUBLIC DURING USE OF THE DEPARTMENT OF NATURAL RESOURCES RECREATION AREA IN THE EAST-SOUTHEAST SECTOR WITHIN THE CPS SITE BOUNDARY

Data Period: 01 January 2015 – 31 December 2015

DESCRIPTION	DOSE	UNITS
Total Body Dose Rate (Noble Gases)	4.60E-04	mRem/year
Skin Dose Rate (Noble Gases)	6.75E-04	mRem/year
		Management of the Control of the Con
Gamma Air Dose	4.41E-04	mRad
Beta Air Dose	1.58E-04	mRad
Total Body Dose (Particulates)	2.80E-04	mRem
Skin Dose (Particulates) [1]	2.43E-05	mRem

^[1] DOSE includes the dose values resulting from the release of iodines, particulates (with half lives >8 days) tritium, and carbon-14 in gaseous effluents.

Highest Organ Dose by Age Group:

Adult Bone	9.25E-04	mRem
Teen Bone	NA ^[2]	mRem
Child.Bone	NA ^[2]	mRem
Infant Bone	NA ^[2]	mRem

[2] Dose calculated only for the age groups likely to be in the field.

CALCULATED DOSES TO MEMBERS OF THE PUBLIC DURING USE OF THE ROAD IN THE SOUTHEAST SECTOR WITHIN THE CPS SITE BOUNDARY Data Period: 01 January 2015 – 31 December 2015

DESCRIPTION	DOSE	UNITS
Total Body Dose Rate (Noble Gases)	1.30E-03	mRem/year
Skin Dose Rate (Noble Gases)	1.90E-03	mRem/year
Common Air Door		and the contract of the contra
Gamma Air Dose	1.29E-03	mRad
Beta Air Dose	4.62E-04	mRad
Total Body Dose (Particulates) Skin Dose (Particulates) [1]	1.28E-03	mRem
Skin Dose (Particulates) [1]	7.93E-05	mRem

[1] DOSE includes the dose values resulting from the release of iodines, particulates (with half lives >8 days) tritium, and carbon-14 in gaseous effluents.

Highest Organ Dose by Age Group:

Child Bone	5.27E-03	mRem
Infant Bone	3.90E-03	mRem
Teen Bone	3.83E-03	mRem
Adult Bone	2.70E-03	mRem

CALCULATED DOSES FOR THE RESIDENTS IN THE SOUTH-SOUTHEAST SECTOR WITHIN THE CPS SITE BOUNDARY

Data Period: 01 January 2015 - 31 December 2015

DESCRIPTION	DOSE	UNITS
Total Body Dose Rate (Noble Gases)	1.48E-04	mRem/year
Skin Dose Rate (Noble Gases)	2.17E-04	mRem/year
	man come manifester, build and an definition for the land contribution	desired to a control of the control
Gamma Air Dose	1.46E-04	mRad
Beta Air Dose	5.24E-05	mRad
Total Body Dose (Particulates)	1.14E-04	mRem
Skin Dose (Particulates) [1]	4.93E-06	mRem

[1] DOSE includes the dose values resulting from the release of iodines, particulates (with half lives >8 days) tritium, and carbon-14 in gaseous effluents.

Highest Organ Dose by Age Group:

Teen Bone	4.32E-04	mRem
Adult Bone	3.04E-04	mRem
Child Bone	N/A ^[2]	mRem
Infant Bone	N/A ^[2]	mRem

[2] No receptors of this age at this location

CALCULATED DOSES FOR THE RESIDENTS IN THE SOUTHWEST SECTOR WITHIN THE CPS SITE BOUNDARY

Data Period: 01 January 2015 - 31 December 2015

DESCRIPTION	DOSE	UNITS
Total Body Dose Rate (Noble Gases)	4.12E-04	mRem/year
Skin Dose Rate (Noble Gases)	6.05E-04	mRem/year
Gamma Air Dose	3.99E-04	mRad
Beta Air Dose	1.43E-04	mRad
Total Body Dose (Particulates) Skin Dose (Particulates) [1]	2.51E-04	mRem
Skin Dose (Particulates) [1]	1.94E-05	mRem

^[1] DOSE includes the dose values resulting from the release of iodines, particulates (with half lives >8 days) tritium, and carbon-14 in gaseous effluents.

Highest Organ Dose by Age Group:

Adult Bone	8.34E-04	mRem
Teen Bone	N/A ^[2]	mRem
Child Bone	N/A ^[2]	mRem
Infant Bone	N/A ^[2]	mRem

[2] No receptors of this age at this location

CALCULATED DOSES TO MEMBERS OF THE PUBLIC DURING USE OF THE AGRICULTURAL ACREAGE IN THE SOUTH-SOUTHWEST SECTOR WITHIN THE CPS SITE BOUNDARY

Data Period: 01 January 2015 - 31 December 2015

DESCRIPTION	DOSE	UNITS
Total Body Dose Rate (Noble Gases)	3.40E-04	mRem/year
Skin Dose Rate (Noble Gases)	4.99E-04	mRem/year
Gamma Air Dose	3.29E-04	mRad
Beta Air Dose	1.18E-04	mRad
Total Body Dose (Particulates) Skin Dose (Particulates) [1]	2.08E-04	mRem
Skin Dose (Particulates) [1]	1.73E-05	mRem

^[1] DOSE includes the dose values resulting from the release of iodines, particulates (with half lives >8 days) tritium, and carbon-14 in gaseous effluents.

Highest Organ Dose by Age Group:

Adult Bone	6.88E-04	mRem
Teen Bone	N/A ^[2]	mRem
Child Bone	N/A ^[2]	mRem
Infant Bone	N/A ^[2]	mRem

[2] Dose calculated only for the age groups likely to be in the field.

CALCULATED DOSES FOR THE RESIDENTS IN THE WEST-SOUTHWEST SECTOR WITHIN THE CPS SITE BOUNDARY

Data Period: 01 January 2015 - 31 December 2015

DESCRIPTION	DOSE	UNITS
Total Body Dose Rate (Noble Gases)	1.82E-04	mRem/year
Skin Dose Rate (Noble Gases)	2.67E-04	mRem/year
Gamma Air Dose	1.80E-04	mRad
Beta Air Dose	6.47E-05	mRad
Total Body Dose (Particulates) Skin Dose (Particulates) [1]	1.10E-04	mRem
Skin Dose (Particulates) [1]	4.92E-06	mRem

[1] DOSE includes the dose values resulting from the release of iodines, particulates (with half lives >8 days) tritium, and carbon-14 in gaseous effluents.

Highest Organ Dose by Age Group:

Adult Bone	3.74E-04	mRem
Teen Bone	N/A ^[2]	mRem
Child Bone	N/A ^[2]	mRem
Infant Bone	N/A ^[2]	mRem

[2] No receptors of this age at this location

CALCULATED DOSES TO MEMBERS OF THE PUBLIC DURING USE OF CLINTON LAKE IN THE NORTHWEST SECTOR WITHIN THE CPS SITE BOUNDARY Data Period: 01 January 2015 – 31 December 2015

DESCRIPTION	DOSE	UNITS
Total Body Dose Rate (Noble Gases)	1.38E-03	mRem/year
Skin Dose Rate (Noble Gases)	2.02E-03	mRem/year
Gamma Air Dose	1.38E-03	mRad
Beta Air Dose	4.97E-04	mRad
Total Body Dose (Particulates)	8.54E-04	mRem
Total Body Dose (Particulates) Skin Dose (Particulates) [1]	4.64E-05	mRem

^[1] DOSE includes the dose values resulting from the release of iodines, particulates (with half lives >8 days) tritium, and carbon-14 in gaseous effluents.

Highest Organ Dose by Age Group:

Adult Bone	2.88E-03	mRem
Teen Bone	N/A ^[2]	mRem
Child Bone	N/A ^[2]	mRem
Infant Bone	N/A ^[2]	mRem

[2] Dose calculated only for the age groups likely to be in the field.

SECTION 7

METEOROLOGICAL DATA AND DISPERSION ESTIMATES

On 13 April 1972, the meteorological monitoring program commenced at the Clinton Power Station site. The meteorological system consists of a tower 199 feet high with two (2) levels of instrumentation at the 10-meter and 60-meter elevations. A combined cup and vane sensor measures wind direction and wind speed[s] at the 10-meter and 60-meter levels. An aspirated dual temperature sensor senses the temperatures at these levels. One-half of the dual sensors at each elevation are used for ambient temperature while the other half is used to provide a differential temperature between the 10-meter and 60-meter levels.

Meteorological monitoring instruments have been placed on the Clinton Power Station microwave tower at the 10-meter level to serve as a backup to the primary meteorological tower.

Clinton Power Station meteorological data is transmitted to the Main Control Room [MCR] via a dedicated communication link. Once the signals are received at the MCR, they are then converted to a 4 to 20 milliamp signal and fed individually to a microprocessor and chart recorders. The microprocessor is part of the Clinton Power Station Radiation Monitoring System [RMS]. Meteorological data is available via the microprocessors in the Main Control Room and the Technical Support Center [TSC].

Dispersion modeling for effluents for normal operation of Clinton Power Station is a straight-line, sector-averaged Gaussian plume model designed to estimate average relative concentration at various receptor points. The model was developed in accordance with routine release analysis procedures specified in Regulatory Guide 1.111. For joint frequency input data, periods of calm are distributed in accordance with a directional distribution. For hourly input data, periods of calm are the previous hour's wind direction. Periods of calm are assigned a wind speed value of half the specified instrument threshold value. Reference Table 18 for more detailed information on meteorology and dispersion data.

METEOROLOGICAL DATA AVAILABILITY

Data Period: 01 January 2015 – 31 December 2015

	PERCENT OF VALID PARAMETER HOURS						
PARAMETER	Quarter 1	Quarter 2	Quarter 3	Quarter 4			
1. Wind Speed							
a. 10-Meter sensor	99.9%	99.9%	100.0%	99.6%			
b. 60 Meter sensor	95.4%	99.9%	100.0%	99.6%			
2. Wind Direction							
a. 10-Meter sensor	99.9%	99.9%	100.0%	99.9%			
b. 60 Meter sensor	99.9%	99.9%	100.0%	99.9%			
3. Temperature							
a. 10-Meter sensor	99.8%	99.9%	100.0%	99.9%			
b. 60 Meter sensor	99.8%	99.9%	100.0%	99.8%			
c. Temperature Difference (10m-60m)	99.8%	99.9%	100.0%	99.8%			
4. Percent of hours for which valid 10-							
meter Wind Speed, Wind Direction, and							
Delta Temperature were available	99.9%	99.9%	100.0%	99.8%			
5. Percent of hours for which valid 60-							
meter Wind Speed, Wind Direction, and							
Delta Temperature were available	99.4%	99.9%	100.0%	99.8%			

Clinton Power Station was able to achieve 99.7% Meteorological Recoverable Data during 2015 exceeding the minimum criteria of 90% as delineated within Regulatory Guide 1.23.

TABLE 17
CLASSIFICATION OF ATMOSPHERIC STABILITY

Stability Classification	Pasquill Category	Defining Conditions
Extremely unstable	А	<ΔT <u><</u> -1.042
Moderately unstable	В	-1.042 <ΔT <u><</u> -0.933
Slightly unstable	С	-0.933 <ΔT <u><</u> -0.823
Neutral	D	-0.823 <ΔT <u><</u> -0.274
Slightly stable	E	-0.274 <ΔT <u><</u> 0.823
Moderately stable	F	0.823 <ΔT <u><</u> 2.195
Extremely stable	G	2.195 <ΔT <u><</u>

 ΔT = temperature difference in degrees Fahrenheit per 100 feet

JOINT WIND FREQUENCY DISTRIBUTION BY STABILITY CLASS

Reporting Period: 01 January 2015 through 31 December 2015

The following table contains the joint wind frequency tables for CPS. The tables are segregated by sensor elevation and calendar quarter. All tabled values are in hours.

Period of Record: January - March 2015 Stability Class - Extremely Unstable - 60m-10m Delta-T (F) Winds Measured at 10 Meters

Wind Speed (in mph)

Wind	mana bpood (III mpi)									
Direction	1-3	4-7	8-12	13-18	19-24	> 24	Total			
N	0	0	6	12	0	0	18			
NNE	0	0	0	2	1	0	3			
NE	0	0	0	0	0	0	0			
ENE	0	1	4	0	0	0	5			
E	0	0	1	. 0	0	0	1			
ESE	0	0	1	0	0	0	1			
SE	0	0	0	0	0	0	0			
SSE	0	Ó	0	2	0	0	2			
S	0	0	0	0	0	0	0			
SSW	0	0	O.	0	0	0	0			
SW	0	0	0	0	0	. 0	0			
WSW	0	0	2	2	0	0	4			
W	0	0	0	1	0	0	1			
WNW	0	0	0	1	0	0	1			
NW	0	0	4	3	2	1	10			
NNW	0	0	9	3	2	0	14			
Variable	0	0	0	0	0	0	0			
Total	0	1	27	26	5	1	60			

Hours of calm in this stability class:

Hours of missing wind measurements in this stability class:

Period of Record: January - March 2015 Stability Class - Moderately Unstable - 60m-10m Delta-T (F) Winds Measured at 10 Meters

Wind Speed (in mph)

	nina speca (in mpi)								
Wind Direction	1-3	4-7	8-12	13-18	19-24	> 24	Total		
N	0	0	5	5	1	0	11		
	0	0	0	0	1	0	1		
NNE									
NE	0	1	0	0	0	0	1		
ENE	0	1	1	0	0	0	2		
E	0	.0	2	0	0	0	2		
ESE	0	1	2	0	0	0	3		
SE	0	2	7	0	0	0	9		
SSE	0	0	0	1	0	0	1		
S	0	0	0	0	0	0	0		
SSW	0	0	0	0	0	0	0		
SW	0	0	1	1	0	0	2		
WSW	0	0	1	2	0	0	3		
W	0	0	2	2	0	0	4		
WNW	0	0	0	3	0	0	3		
NW	0	0	3	5	2	0	10		
NNW	0	1	5	6	1	0	13		
Variable	0	0	0	0	0	0	0		
Total	0	6	29	25	5	0	65		

Hours of calm in this stability class: 0

Hours of missing wind measurements in this stability class:

Period of Record: January - March 2015
Stability Class - Slightly Unstable - 60m-10m Delta-T (F)
Winds Measured at 10 Meters

Wind Speed (in mph)

1 _	wind speed (in mpn)							
Wind Direction	1-3	4-7	8-12	13-18	19-24	> 24	Total	
N	0	0	7	5	0	0	12	
NNE	0	0	4	0	0	0	4	
NE	0	2	3	0	1	0	6	
ENE	0	2	5	0	0.	0	7	
E	0	1	3	0	0	0	4	
ESE	0	1	3	0	0	0	4	
SE	0	10	4	0	0	0	14	
SSE	0	2	1	4	1	0	8	
S	0	0	0	0	0	0	0	
SSW	0	0	1	4	0	0	5	
SW	0	0	1	1	O	0	2	
WSW	0	0	3	3	2	0	. 8	
W	0	0	1	3	0	0	4	
WNW	0	0	4	4	2	0	10	
NM	0	1	9	7	2	1	20	
NNW	0	2	3	5	0	0	10	
Variable	0	0	0	0	0	0	0	
Total	0	21	52	. 36	8	1	118	

Hours of calm in this stability class: 0

Hours of missing wind measurements in this stability class: 0

Period of Record: January - March 2015 Stability Class - Neutral - 60m-10m Delta-T (F)

Winds Measured at 10 Meters

Wind	Speed	(in	mnh)
WILLICE	Sueea	(111	IIIDII)

	wind Speed (in mpn)							
Wind Direction	1-3	4-7	8-12	13-18	19-24	> 24	Total	
N	4	17	78	27	1	0	127	
NNE	5	15	22	4	11	0	57	
NE	1	12	22	7	1	0	43	
ENE	1	12	. 23	0	0	0	36	
E	4	16	15	1	0	0	36	
ESE	6	39	9	0	0	0	54	
SE	3	41	12	0	0	0	56	
SSE	3	22	23	17	0	0	65	
S	1	21	29	23	4	0	78	
SSW	6	16	33	24	5	0	84	
SW	2	21	25	10	0	0	58	
WSW	4	12	28	11	1	0	56	
W	4	10	22	13	1	0	50	
WNW	4	23	42	47	11	0	127	
ИМ	3	22	40	42	8	0	115	
NNW	4	10	58	22	6	0	100	
Variable	0	0	0	0	0	0	0	
Total	55	309	481	248	49	0	1142	

Hours of calm in this stability class: 1
Hours of missing wind measurements in this stability class: 0

Period of Record: January - March 2015
Stability Class - Slightly Stable - 60m-10m Delta-T (F)
Winds Measured at 10 Meters

Wind Speed (in mph)

	wild Speed (III mpi)								
Wind Direction	1-3	4-7	8-12	13-18	19-24	> 24	Total		
И	3	4	8	1	0	0	16		
NNE	0	8	10	0	0	0	18		
NE	6	6	1	0	0	0	13		
ENE	1	23	3	0	0	0	27		
E	7	16	6	0	0	0	29		
ESE	9	29	2	0	0	0	40		
SE	5	12	1	0	0	0	18		
SSE	4	15	15	4	. 0	0	38		
S	5	8	27	7	0	0	47		
SSW	2	15	46	21	0	0	84		
SW	3	17	19	12	0	0	51		
WSW	4	21	25	8	0	0	58		
W	6	9	12	11	0	0	38		
WNW	3	15	23	0	0	0	41		
NW	2	10	11	0	0	0	23		
NNW	5	2	3	0	0	0	10		
Variable	0	0	0	0	0	0	0		
Total	65	210	212	64	0	0	551		

Hours of calm in this stability class: 2

Hours of missing wind measurements in this stability class:

Period of Record: January - March 2015 Stability Class - Moderately Stable - 60m-10m Delta-T (F) Winds Measured at 10 Meters

Wind Speed (in mph)

	wind speed (in mpn)								
Wind Direction	1-3	4-7	8-12	13-18	19-24	> 24	Total		
N	0	1	1.	0	0	0	2		
NNE	4	4	1	0	0	0	9		
NE	7	11	3	0	0	0	21		
ENE	2	4	0	0	0	0	6		
E	, 1	2	0	0	О	0	3		
ESE	0	0	0	0	0	0	0		
SE	2	2	0	0	0	0	4		
SSE	0	8	0	0	0	0	8		
S	1	10	5	0	0	0	16		
SSW	3	9	4	0	0	0	16		
SW	2	13	1	0	0	0	16		
wsw *	1	7	10	1	0	0	19		
W	0	10	1	0	0	0	11		
WNW	1	10	4	0	0	0	15		
NM	2	5	4	0	0	0	11		
MNM	0	2	1	0	0	0	3		
Variable	0	0	0	0	0	0	0		
Total	26	98	35	1	0	0	160		

Hours of calm in this stability class: 1
Hours of missing wind measurements in this stability class:

Period of Record: January - March 2015
Stability Class - Extremely Stable - 60m-10m Delta-T (F)
Winds Measured at 10 Meters

Wind Speed (in mph)

	wind speed (in mpn)							
Wind Direction	1-3	4-7	8-12	13-18	19-24	> 24	Total	
N	0	0	0	0	0	0	0	
NNE	1	2	0	0	0	0	3	
NE	4	15	0	0	0	0	19	
ENE	2	3	0	0	0	0	5	
E	0	0	0	0	0	0	0	
ESE	1	0	0	0	0	0	1	
SE	0	1	0	0	0	0	1	
SSE	0	0	0	0	0	0	0	
S	1	1	0	0	0	0	2	
SSW	0	3	0	0	0	0	3	
SW	1	2	0	0	0	0	3	
WSW	0	1	0	0	0	0	1	
W	2	5	0	0	0	0	7	
WNW	0	3	0	0	0	0	3	
NM	0	4	0	0	0	0	4	
NNW	1	1	0	0	0	0	2	
Variable	0	0	0	0	0	0	0	
Total	13	41	0	0	0	0	54	

Hours of calm in this stability class: 2

Hours of missing wind measurements in this stability class:

Period of Record: January - March 2015 Stability Class - Extremely Unstable - 60m-10m Delta-T (F) Winds Measured at 60 Meters

Wind Speed (in mph)

Wind	apota (an input)									
Direction	1-3	4-7	8-12	13-18	19-24	> 24	Total			
DT										
N	0	0	1	10	4	0	15			
NNE	0	0	0	2	0	0	2			
NE	0	0	0	0	1	1	2			
ENE	0	0	1	3	1	0	5			
E	0	0	0	1	0	0	1			
ESE	0	0	0	1	. 0	0	1			
SE	0	0	0	0	0	0	0			
SSE	0	0	0	0	1	1	2			
S	0	0	0	0	0	0	0			
SSW	0	0	0	0	0	0	0			
SW	0	0	0	0	0	0	0			
WSW	0	0	0	3	1	0	4			
W	0	0	0	1	0	0	1			
WNW	0	Q	0	1	0	0	1			
NW	0	0	0	6	1	3	10			
NNW	0	0	0	13	1	2	16			
Variable	0	0	0	0	0	0	0			
Total	٠ 0	0	2	41	10	7	60			

Hours of calm in this stability class: 0

Hours of missing wind measurements in this stability class:

Period of Record: January - March 2015
Stability Class - Moderately Unstable - 60m-10m Delta-T (F)
Winds Measured at 60 Meters

Wind Speed (in mph)

! >		wind bpeed (in mpn)									
Wind Direction	1-3	4-7	8-12	13-18	19-24	> 24	Total				
N	0	0	1	8	1	1	11				
NNE	0	0	0	0	0	1	1				
NE	0	0	0	0	0	0	0				
ENE	0	1	1	0	1	0	3				
E	0	0	1	1	0	0	2				
ESE	0	0	6	1	0	0	7				
SE	0	0	5	0	0	0	5				
SSE	0	0	0	0	0	1	1				
S	0	0	0	0	0	0	0				
SSW	0	0	0	0	0	0	0				
SW	0	0	0	2	0	0	2				
WSW	0	0	0	1.	2	0	3				
W	0	0	0	4	0	0	4				
WNW	0	0	0	1	2	0	3				
NW ·	0	0	1	7	2	1	11				
NNW	0	0	2	9	0	1	12				
Variable	0	0	0	0	0	0	0				
Total	0	1	17	34	8	5	65				

Hours of calm in this stability class: 0

Hours of missing wind measurements in this stability class:

Period of Record: January - March 2015
Stability Class - Slightly Unstable - 60m-10m Delta-T (F)
Winds Measured at 60 Meters

Wind Speed (in mph)

		wind speed (in mpn)									
Wind Direction	1-3	4-7 	8-12	13-18	19-24	> 24	Total				
N	0	0	3	7	2	0	12				
NNE	0	0	3	1	0	0	4				
NE	0	1	4	0	0	1	6				
ENE	0	1	2	1	3	0	7				
E	0	0	2	2	0	0	4				
ESE	0	0	3	- 3	0	0	6				
SE	0	7	6	0	0	0	13				
SSE	0	1	1	0	4	1	7				
S	0	0	0	0	0	0	0				
SSW	0	0	1	. 2	1	0	4				
SW	0	0	0	1	2	0	3				
WSW	0	.0	1	3	2	2	8				
W	0	0	0	1	3	0	4				
WNW	0	0	1	3	3	3	10				
NW	0	0	4	8	5	` 3	20				
NNW	0	0	3	6	· 1	0	10				
Variable	0	0	0	0	0	0	0				
Total	0	10	34	38	26	10	118				

Hours of calm in this stability class: 0

Hours of missing wind measurements in this stability class:

Period of Record: January - March 2015 Stability Class - Neutral - 60m-10m Delta-T (F)

Winds Measured at 60 Meters

Wind Sp	beed (:	in m	ph)
---------	---------	------	-----

! -		n.	wand bpeed (iii mpii)						
Wind Direction	1-3	4-7	8-12	13-18	19-24	> 24	Total		
N	1	13	29	74	10	3	130		
NNE	2	10	9	13	2	7	43		
NE	3	8	10	7	9	8	45		
ENE	1	6	9	1.5	9	0	40		
E	0	4	12	10	7	0	33		
ESE	0	19	29	7	5	0	60		
SE	3	28	28	6	1	0	66		
SSE	0	10	12	20	11	4	57		
S	0	13	21	. 8	25	9	76		
SSW	2	7	12	37	11	4	73		
SW	3	15	25	21	4	3	. 71		
WSW	1	8	17	18	11	2	57		
W	2	5	10	23	7	1	48		
WNW	4	15	17	33	36	18	123		
NW	0	15	19	39	37	11	121		
NNW	2	8	27	44	11	7	99		
Variable	0	0	0	0	0	0	0		
Total	24	184	286	375	196	77	1142		

Hours of calm in this stability class: 1
Hours of missing wind measurements in this stability class: 0

Period of Record: January - March 2015
Stability Class - Slightly Stable - 60m-10m Delta-T (F)
Winds Measured at 60 Meters

Wind Speed (in mph)

	wind speed (in mpn)								
Wind Direction	1-3	4-7	8-12	13-18	19-24	> 24	Total		
N	0	4	3	5	4	0	16		
NNE	1	1	5	9	0	0	16		
NE	0	1	2	4	1	0	8		
ENE	2	2	6	3	1	0	14		
E	2	4	10	12	2	0	30		
ESE	2	6	25	16	1.	0	50		
SE	2	8	12	1	0	0	23		
SSE	2	8	12	15	2	2	41		
S	2	4	5	14	17	2	44		
SSW	1	3	6	41	24	· 1	76		
SW	. 2	0 .	14	28	19	1	64		
WSW	0	0	8 -	22	15	0	45		
W	1	3	6	13	18	2	43		
WNW ·	1 .	3	5	24	4	0	37		
NW	0	12	. 8	14	0	0	34		
NNW	1.	3	2	6	0	0	12		
Variable	0	0	0	0	0	0	0		
Total	19	62	129	227	108	8	553		

Hours of calm in this stability class: 0

Hours of missing wind measurements in this stability class:

Period of Record: January - March 2015
Stability Class - Moderately Stable - 60m-10m Delta-T (F)
Winds Measured at 60 Meters

Wind Speed (in mph)

	wind speed (in mpn)								
Wind Direction	1-3	4-7	8-12	13-18	19-24	> 24	Total		
N	0	1	0	3	0	0	4		
NNE	0	1	2	3	0	0	6		
NE	0	0	1	3	3	0	7		
ENE	0	0	7	5	0	0	12		
E	0	3	4	3	0	0	10		
ESE	0	0	2	0	0	0	2		
SE	0	2	2	0	0	0	4		
SSE	0	0	0	1	0	0	1		
S	0	2	3	7	5	0	17		
SSW	1	0	4	8	1	0	14		
SW	0	0	. 1	15	2	0	18		
WSW	0	2	3	6	9	1	21		
W	1	0	5	4	1	0	11		
WNW	0	0	2	16	1	0	19		
NW	1	0	4	6	1	0	12		
NNW	0	0	0	3	0	0	3		
Variable	0	0	0	0	0	0	0		
Total	3	11	40	83	23	1	161		

Hours of calm in this stability class: 0

Hours of missing wind measurements in this stability class:

Period of Record: January - March 2015
Stability Class - Extremely Stable - 60m-10m Delta-T (F)
Winds Measured at 60 Meters

Wind Speed (in mph)

1 -	Willia Speed (III lilpii)									
Wind Direction	1-3	4-7	8-12	13-18	19-24	> 24	Total			
N	0	0	0	. 2	0	0	2			
NNE	. 0	Ó	1	0	0	0	1			
NE	0	0	4	0	0	0	4			
ENE	0	0	5	6	0	0	11			
E	0	2	3	6	0	0	11			
ESE	0	0	1	0	0	0	1			
SE	0	0	0	0	0	0	0			
SSE	0	0	0	0	0	0	0			
S	0	0	0	0	0	0	0			
SSW	0	2	1	0	0	0	3			
SW	0	0	2	0	0	0	2			
WSW	1.	1	2	1	0	0	5			
W	0	0	2	2 .	0	0	4			
MMM	0	0	1	5	0	0	6			
NW	1	0	0	. 3	0	0	4			
NNW	0	1	0	1	0	0	2			
Variable	0	0	0	0	0	0	0			
Total	2	6	22	26	0	0	56			

Hours of calm in this stability class: 0

Hours of missing wind measurements in this stability class:

Period of Record: April - June 2015 Stability Class - Extremely Unstable - 60m-10m Delta-T (F) Winds Measured at 10 Meters

Wind Speed (in mph)

Wind			_	_			
Direction	1-3	4-7	8-12	13-18	19-24	> 24	Total
N	0	0	2	4	0	0	6
NNE	0	0	1	3	0	0	4
NE	0	0	0	5	0	0	5
ENE	0	0	2	0	0	0	2
E	0	1	0	3	0	0	4
ESE	0	0	0	0	0	0	0
SE	0	0	1	0	0	0	1
SSE	0	0	0	0	0	0	0
S	0	0	1	0	0	0	1
SSW	0	0	0	0	0	0	0
SW	0	0	0	1	0	0	1
WSW	0	0	1	5	1	0	7
W	0	0	0	4	5	0	9
WNW	0	0	1	1	0	0	2
NW	0	0	7	1	0	0	8
NNW	0	0	4	2	0	0	6
Variable	0	0	0	0	0	0	0
Total	0	1	20	29	6	0	56

Hours of calm in this stability class: 0

Hours of missing wind measurements in this stability class:

Period of Record: April - June 2015
Stability Class - Moderately Unstable - 60m-10m Delta-T (F)
Winds Measured at 10 Meters

Wind Speed (in mph)

	Hilla Speca (III lipii)									
Wind Direction	1-3	4-7	8-12	13-18	. 19-24	> 24	Total			
N	0	0	8	2	0	0	10			
NNE	0	0	2	4	0	0	6			
NE	0	0	4	0	0	0	4			
ENE	0	3	4	0	0	0	7			
E	0	3	1	2	0	0	6			
ESE	.0	1.	0	0	0	0	1			
SE	0	0	2	0	0	0	2			
SSE	0	3	1	0	0	0	4			
S	0	0	4	0	0	0	4			
SSW	0	0	1	5	0	0	6			
SW	0	0	0	3	0	0	3			
WSW	0	0	1	1	1	0	3			
W	0	0	2	5	1	0	8			
WNW	0	1.	4	2	1.	0	8			
NW	0	0	6	2	0	0	8			
NNW	0	0	2	0	0	0	2			
Variable	0	0	0	0	0	0	0			
Total	0	11	42	26	3	0	82			

Hours of calm in this stability class:

Hours of missing wind measurements in this stability class:

Period of Record: April - June 2015 Stability Class - Slightly Unstable - 60m-10m Delta-T (F) Winds Measured at 10 Meters

Wind Speed (in mph)

		maria sposa (ari mpar)									
Wind Direction	1-3	4-7	8-12	13-18	19-24	> 24	Total				
N	0	1	3	2	0	0	6				
NNE	0	5	2	3	0	0	10				
NE	0	1	7	0	0	0	8				
ENE	0	4	3	0	0	0	7				
E	0	2	1	0	0	0	3				
ESE	0	3	0	0	0	0	3				
SE	0	2	1	0	0	0	3				
SSE	0	2	3	1	0	0	6				
S	0	4	4	1	0	0	9				
SSW	0	1	3	5	0	0	9				
SW	0	1	11	1	0	0	13				
WSW	0	1	9	1	1	. 0	12				
W	0	1	4	1	2	0	8 ·				
WNW	0	3	5	5	1	0	14				
NW	1	4	6	3	0	0	14				
MNM	0	3	3	0	0	0	6				
Variable	0	0	0	0	0	0	0				
Total	1	38	65	23	4	0	131				

Hours of calm in this stability class:

Hours of missing wind measurements in this stability class:

Period of Record: April - June 2015 Stability Class - Neutral - 60m-10m Delta-T (F)

Winds Measured at 10 Meters

Wind Speed (in mph)

	wind bpeed (in hpn)								
Wind Direction	1-3	4-7	8-12	13-18	19-24	> 24	Total		
N	1	8	18	6	0	0	33		
NNE	3	14	39	10	0	0	66		
NE	4	25	42	11	0	0	82		
ENE	4	28	20	1	0	0	53		
E	5	13	8	0	0	0	26		
ESE	6	17	6	0	0	0	29		
SE	5	14	12	0	0	0	. 31		
SSE	6	39	45	6	0	0	96		
S	3	33	55	23	0	0	114		
SSW	3	12	73	38	3	0	129		
SW	0	26	62	14	1	0	103		
WSW	3	6	18	3	2	0	32		
W	2	. 12	13	16	20	1	64		
WNW	1	15	17	6	3	0	42		
NW	2	12	19	6	2	0	41		
NNW	0	15	14	0	0	0	29		
Variable	0	0	0	0	0	0	0		
Total	48	289	461	140	31	1	970		

Hours of calm in this stability class: 1

Hours of missing wind measurements in this stability class: 0

Period of Record: April - June 2015 Stability Class - Slightly Stable - 60m-10m Delta-T (F) Winds Measured at 10 Meters

Wind Speed (in mph)

1	wind bpeed (in mpn)							
Wind Direction	1-3	4-7	8-12	13-18	19-24	> 24	Total	
N	3	15	5	1	0	0	24	
NNE	4	13	7	0	0	0	24	
NE	3	26	8	0	0	0	37	
ENE	2	32	9	0	0	0	43	
E	10	12	3	0	0	0	25	
ESE	11	22	· 2	0	0	0	35	
SE	4	41	3	0	0	0	48	
SSE	5	48	18	2	0	0	73	
S	7	40	43	8	3	0	101	
SSW	4	29	62	10	1	0	106	
SW	7	21	25	7	0	0	60	
WSW	2	9	18	2	0	0	31	
W	1	13	13	3	0	0	30	
WNW	6	12	7	1	0	0	26	
NM	2	11	15	3	0	0	31	
NNW	5	5	3	0	0	0	13	
Variable	0	0	0	0	0	0	0	
Total	76	349	241	37	4	0	707	

Hours of calm in this stability class:

Hours of missing wind measurements in this stability class: 0

Period of Record: April - June 2015
Stability Class - Moderately Stable - 60m-10m Delta-T (F)
Winds Measured at 10 Meters

Wind Speed (in mph)

Wind			-	• •	•		
Direction	1-3	4-7	8-12	13-18	19-24	> 24	Total
N	4	8	0	0	0	0	12
NNE	3	8	2	0	0	0	13
NE	7	25	0	0	0	0	32
ENE	3	2	0	0	0	0	5
E	2	2	0	0	0	0	4
ESE	2	1	0	0	0	0	3
SE	4	8	0	0	0	0	12
SSE	3	12	0	0	0	0	15
s	6	4	1	0	0	0	11
SSW	3	4	0	1	0	0	8
SW	5	8	0	0	0	0	13
WSW	1	3	0	0	0	0	4
W	1	3	3	0	0	0	7
WNW	4	3	0	0	0	0	7
NW	1	4	0	0	0	0	5
NNW	3	2	0	0	. 0	0	5
Variable	0	0	0	0	0	0	0
Total	52	97	6	1	0	0	156

Hours of calm in this stability class: 1

Hours of missing wind measurements in this stability class: 0

Period of Record: April - June 2015
Stability Class - Extremely Stable - 60m-10m Delta-T (F)
Winds Measured at 10 Meters

Wind Speed (in mph)

	wind speed (in mpn)							
Wind Direction	1-3	4-7	8-12	13-18	19-24	> 24	Total	
N	0	0	0	0	0	0	0	
NNE	5	5	0	0	0	0	10	
NE	7	11	0	0	0	0	18	
ENE	6	0	0	0	0	0	6	
E .	1	0	0	0	0	0	1	
ESE	3	1	0	0	0	0	4	
SE	6	0	0	0	0	0	6	
SSE	2	1	0	0	0	0	3	
S	0	0	0	0	0	0	0	
SSW	2	0	0	. 0	0	0	2	
SW	2	0	0	0	0	0	2	
WSW	2	3	0	0	0	0	5	
. M	3	0	0	0	O	0	3	
MNM	5	0	0	0	0	Ó	5	
NW	2	0	0	0	0	. 0	2	
NNW	1	1	0	0	0	0	2	
Variable	0	0	0	0	0	0	0	
Total	47	22	0	0	0	0	69	

Hours of calm in this stability class: 5

Hours of missing wind measurements in this stability class: 0

Period of Record: April - June 2015 Stability Class - Extremely Unstable - 60m-10m Delta-T (F) Winds Measured at 60 Meters

Wind Speed (in mph)

	wild Speed (in lipit)							
Wind Direction	1-3	4-7	8-12	13-18	19-24	> 24	Total	
N	0	0	1	4	0	0	5	
NNE	0	0	0	3	2	0	5	
NE	0	0	0	3	2	0	5	
ENE	0	0	2	0	0	0	2	
E	0	0	0	0	3	0	3	
ESE	0	0	0	1	0	0	1	
SE	0	0	1	0	0	0	1	
SSE	0	0	0	0	0	0	0	
S	0 .	0	0	1	0	0	1	
SSW	0	0	0	0	0	0	0	
SW	0	0	0	0	1	0	1	
WSW	0	0	0	4	2	1	7	
W	0	0	0	0	3	4	7	
WNW	0	0	0	0	2	1	3	
NW	0	0	1	6	0	0	7	
NNW	0	. 0	2	6	0	0	8	
Variable	0	0	0	0	0	0	0	
Total	0	0	7	28	15	6	56	

Hours of calm in this stability class: 0

Hours of missing wind measurements in this stability class: 0

Period of Record: April - June 2015 Stability Class - Moderately Unstable - 60m-10m Delta-T (F) Winds Measured at 60 Meters

Wind Speed (in mph)

Wind		,							
Direction	1-3	4-7	8-12	13-18	19-24	> 24	Total		
N	0	0	4	4	2	0	10		
NNE	0	0	2	3	1	0	6		
NE	0	0	0	2	1	0	3		
ENE	0	0	4	3	0	0	7		
E	0	0	5	0	2	1	8		
ESE	0	0	1	0	0	0	1		
SE	0	0	1	1	0	0	2		
SSE	0	0	4	1	0	0	5		
S	. 0	0	2	2	0	0	4		
SSW	0	0	0 ,	2	4	0	6		
SW	0	0	0	2	0	0	2		
WSW	0	0	0	2	0	1	3		
W	0	0	0	2	5	1	8		
WNW	0	0	1	4	2	1	8		
NW	0	0	4	3	1	0	8		
NNW	0	. 0	0	1	0	0	1		
Variable	0	0	0	0	0	0	0		
Total	0	0	28	32	18	4	82		

Hours of calm in this stability class: 0

Hours of missing wind measurements in this stability class: 0

Period of Record: April - June 2015
Stability Class - Slightly Unstable - 60m-10m Delta-T (F)
Winds Measured at 60 Meters

Wind Speed (in mph)

	with pheed (in mbit)						
Wind Direction	1-3	4-7	8-12	13-18	19-24	> 24	Total
N.	0	0	2	4	0	0	6
NNE	0	2	3	2	2	0	9
NE	0	1	4	3	0	0	8
ENE	0	0	4	3	0	0	7
E	0	1	2	0	1	0	4
ESE	0	0	3	0	0	0	3
SE	0	1	1	1	0	0	3
SSE	0	1	1	3	1	0	6
S	0	0	7	2	1	. 0	10
SSW	0	1	3	3	1	0	8
SW	0	0	8	4	0	0	12
WSW	0	0	6	5	1	1	13
W	0	0	1	4	1	2	8
WNW	0	1	4	3	5	1	14
NW	0	4	3	5	2	0	14
NNW	0	2	3	1	0	0	6
Variable	0	0	0	0	0	0	0
Total	0	14	55	43	15	4	131

Hours of calm in this stability class: 0

Hours of missing wind measurements in this stability class:

Period of Record: April - June 2015
Stability Class - Neutral - 60m-10m Delta-T (F)

Winds Measured at 60 Meters

Wind	Speed	(in	mph)
MATTICE	ppeea	(T T T	""

	wind speed (in mpn)							
Wind Direction	1-3	4-7	8-12	13-18	19-24	> 24	Total	
N	0	2	15	12	6	0	35	
NNE	0	6	16	21	4	2	49	
NE	2	7	18	38	13	4	82	
ENE	1	7	20	26	3	0	57	
E	2	6	12	9 .	3	0	32	
ESE	2	12	10	10	3	0	37	
SE	3	10	11	11	1	0	36	
SSE	3	10	27	38	11	1	90	
S	3	11	30	45	18	11	118	
SSW	0	4	31	51	29	4	119	
SW	2	9	36	44	10	2	103	
WSW	2	7	10	13	4	4	40	
W	1	5	11	12	11	22	62	
WNW	2	6	10	16	3	5	42	
NW	0	2	.17	12	6	2	39	
NNW	0	3	14	12	0	0	29	
Variable	0	0	0	0	0	0	0	
Total	23	107	288	370	125	57	970	

Hours of calm in this stability class: 1

Hours of missing wind measurements in this stability class: 0

Period of Record: April - June 2015
Stability Class - Slightly Stable - 60m-10m Delta-T (F)
Winds Measured at 60 Meters

Wind Speed (in mph)

Wind	mand spood (and input)									
Wind Direction	1-3	4-7	8-12	13-18	19-24	> 24	Total			
NT.					1	0	22			
N	1	5	4	11						
NNE	0	0	9	7	1	0	17			
NE	1	2	11	13	2	0	29			
ENE	0	3	23	13	1	0	40			
E	2	6	3	20	3	0	34			
ESE	1	3	13	14	0	0	31			
SE	0	5	28	7	0	0	40			
SSE	.0	8	34	26	12	0	80			
S	1	3	29	60	12	6	111			
SSW	1	8	16	41	24	2	92			
SW	2	3	25	28	10	1	69			
WSW	2	4	7	13	8	0	34			
W	0	1	10	13	7	1	32			
WNW	0	5	13	8	3	0	29			
NM	1	3	7	13	9	0	33			
NNW	0	5	7	4	0	0	16			
Variable	0	0	0	0	0	0	0			
Total	12	64	239	291	93	10	709			

Hours of calm in this stability class: 0

Hours of missing wind measurements in this stability class: 0

Period of Record: April - June 2015
Stability Class - Moderately Stable - 60m-10m Delta-T (F)
Winds Measured at 60 Meters

Wind Speed (in mph)

	wind speed (in mpn)									
Wind Direction	1-3	4-7 	8-12	13-18	19-24	> 24	Total			
N	0	2	5	1	0	0	8			
NNE	0	1	6	8	0	0	15			
NE	0	1	10	15	0	0	26			
ENE	0	1	6	4	0	0	11			
E	0	0	3	1	0	0	4			
ESE	0	0	4	1	0	0	5			
SE	1	2	2	0	0	0	5			
SSE	0	0	2	5	0	0	7			
S	1	7	7	9	0	. 0	24			
SSW	0	2	2	1	0	1	6			
SW	1	4	3	5	0	0	1.3			
WSW	1	2	6	2	0	0	11			
W	0	1	3	1	0	0	5			
WNW	0	2	1	4	1	0	8			
NW	0	0	4	2	0	0	6			
NNW	0	0	3	0	0	0	3			
Variable	0	0	0	0	0	0	0			
Total	4	25	67	59	1	1	157			

Hours of calm in this stability class: 0

Hours of missing wind measurements in this stability class:

Period of Record: April - June 2015
Stability Class - Extremely Stable - 60m-10m Delta-T (F)
Winds Measured at 60 Meters

Wind Speed (in mph)

		willia becca (iii lipii)								
Wind Direction	1-3	4-7	8-12	13-18	19-24	> 24	Total			
N	0	0	0	0	0	0	0			
NNE	1	2	6	0	0	0	9			
NE	0	1	7	5	0	0	13			
ENE	1	1	5	3	0	0	10			
E	0	1	1	2	0	0	4			
ESE	0	2	3	0	0	0	5			
SE	0	3	2	0	0	0	5			
SSE	0	1	2	0	0	0	3			
S	1	2	0	0	0	0	3			
SSW	0	2	3	0	0	0	5			
SW	2	0	4	2	0	0	8			
WSW	0	1	1	0	0	0	2			
W	0	0	0	1	0	0	1			
WNW	1	1	0	0	0	0	2			
NW	0	1	1	0	0	0	2			
NNW	0	0	0	0	0	0	0			
Variable	0	0	. 0	0	0	0	0			
Total	6	18	35	13	0	0	72			

Hours of calm in this stability class: 2

Hours of missing wind measurements in this stability class: 0

Period of Record: July - September 2015 Stability Class - Extremely Unstable - 60m-10m Delta-T (F) Winds Measured at 10 Meters

Wind Speed (in mph)

	wind bpeca (in mpir)									
Wind Direction	1-3	4-7	8-12	13-18	19-24	> 24	Total			
N	0	0	10	1	0	0	11			
NNE	0	0	0	1	0	0	1			
NE	0	0	5	3	0	0	8			
ENE	0	1	0	0	0	0	1			
E	0	0	0	0	0	0	0			
ESE	0	0	0	0	0	0	0			
SE	0	1	1	0	0	0	2			
SSE	0	1.	1	0	0	0	2			
S	0	0	12	3	0	. 0	15			
SSW	0	1	5	0	0	0	6			
SW	0	1	2	0	0	0	3			
WSW	0	0	1	1	0	0	2			
W	0	0	5	3	0	0	8			
MMM	0	0	9	7	0	0	16			
NW	0	1	6	0	0	0	7			
NNW	0	0	0	0	0	0	0			
Variable	0	0	0	0	0	0	0			
Total	0	6	57	19	0	0	82			

Hours of calm in this stability class: 0

Hours of missing wind measurements in this stability class: 0

Period of Record: July - September 2015 Stability Class - Moderately Unstable - 60m-10m Delta-T (F) Winds Measured at 10 Meters

Wind Speed (in mph)

	wind Speed (in mpn)									
Wind Direction	1-3	4-7	8-12	13-18	19-24	> 24	Total			
N	0	1	7	0	0	0	8			
NNE	0	1	1	1	0	0	3			
NE	0	1	8	1	0	0	10			
ENE	0	2	2	0	0	0	4			
E	0	2	3	0	0	0	5			
ESE	0	1	0	0	. 0	0	1			
SE	0	4	0	0	0	0	4			
SSE	0	9	0	0	0	. 0	9			
S	0	9	7	2	0	· 0	18			
SSW	0	2	6	1	0	0	9			
SW	0	5	2	0	0	0	7			
WSW	0	0	3	0	0	0	3			
W	0	4	3	1	0	0	8			
WNW	0	0	4	2	0	0	6			
NW	0	3	10	1	0	0	14			
NNW	0	0	3	0	0	0	3			
Variable	0	0	0	0	0	0	0			
Total	0	44	59	9	0	0	112			

Hours of calm in this stability class:

Hours of missing wind measurements in this stability class: 0 Hours of missing stability measurements in all stability classes: 21

Period of Record: July - September 2015
Stability Class - Slightly Unstable - 60m-10m Delta-T (F)
Winds Measured at 10 Meters

Wind Speed (in mph)

	wind speed (in mpn)									
Wind Direction	1-3	4-7	8-12	13-18	19-24	> 24	Total			
N	0	1	9	0	0	0	10			
NNE	0 .	5	4	1	0	0	10			
NE	0	8	4	0	0	0	12			
ENE	0	8	0	0	0	0	8			
E	0	4	3	0	0	0	7			
ESE	0	1	0	0	0	0	1			
SE	0	7	0	0	0	0	7			
SSE	0	10	3	0	0	0	13			
S	0	8	11	1	0	0	20			
SSW	0	5	3	3	O	0	11			
SW	0	12	5	0	0	0	17			
WSW	0	13	6	0	0	0	19			
W	0	8	5	0	0	0	13			
MMM	0	3	9	1	0	0	13			
NW	0	4	10	. 1	0	0	15			
NNW	1	4	5	0	0	0	10			
Variable	0	0	0	0	0	0	0			
Total	1	101	77	7	0	0	186			

Hours of calm in this stability class: 0

Hours of missing wind measurements in this stability class:

Hours of missing stability measurements in all stability classes:

Page **77** of 109

Period of Record: July - September 2015 Stability Class - Neutral - 60m-10m Delta-T (F)

Winds Measured at 10 Meters

Wind Speed (in mph)

rad a	Hilla Speca (III mpi)									
Wind Direction	1-3	4-7	8-12	13-18	19-24	> 24	Total			
N	2	13	14	0	0	0	29			
NNE	1	14	8	23	0	0	46			
NE	3	35	15	0	0	0	53			
ENE	2	19	3	0	0	0	24			
E	5	26	1	0	0	0	32			
ESE	9	17	1	0	0	0	27			
SE	8	26	3	0	0	0	37			
SSE	4	35	20	0	0	0	59			
S	7	43	24	2	0	0	76			
SSW	4	29	14	2	0	0	49			
SW	5	33	28	1	0	0	67			
WSW	3	13	13	2	0	0	31			
W	1	11	9	0	0	0	21			
WNW	4	20	6	0	0	0	30			
NW	1	14	11	3	0	0	29			
NNW	1	11	8	0	0	0	20			
Variable	2	0	0	0	0	0	2			
Total	62	359	178	33	0	0	632			

Hours of calm in this stability class: 1

Hours of missing wind measurements in this stability class: 0

Period of Record: July - September 2015
Stability Class - Slightly Stable - 60m-10m Delta-T (F)
Winds Measured at 10 Meters

Wind Speed (in mph)

	wind speed (in mpn)								
Wind Direction	1-3	4-7	8-12	13-18	19-24	> 24	Total		
N	1.	17	0	0	0	0	18		
NNE	4	22	10	2	0	0	38		
NE	11	23	7	0	0	0	41		
ENE	6	20	6	0	0	0	32		
E	18	14	2	0	0	0	34		
ESE	19	12	2	0	0	0	33		
SE	14	29	1	0	0	0	44		
SSE	19	65	11	0	0	0	95		
S	7	66	16	1	0	0	90		
SSW	7	63	12	3	0	0	85		
SW	8	27	17	0	0	0	52		
WSW	10	13	14	1	0	0	38		
W	10	13	7	1	0	0	31		
WNW	5	35	4	0	0	0	44		
NW	3	23	4	0	0	0	30		
NNW	1	15	2	0	0 .	0	18		
Variable	0	2	0	0	0	0	2		
Total	143	459	115	8	0	0	725		

Hours of calm in this stability class: 2

Hours of missing wind measurements in this stability class:

Period of Record: July - September 2015
Stability Class - Moderately Stable - 60m-10m Delta-T (F)
Winds Measured at 10 Meters

Wind Speed (in mph)

	wind speed (in mpn)								
Wind Direction	1-3	4-7	8-12	13-18	19-24	> 24	Total		
N	3	5	0	0	0	0	. 8		
NNE	4	2	0	0	0	0	6		
NE	19	22	1	0	0	0	42		
ENE	22	9	0	0	0	0	31		
E	14	3	0	0	0	. 0	17		
ESE	9	8	0	0	0	0	17		
SE	6	10	0	0	0	0	16		
SSE	3	16	0	0	0	0	19		
S	5	9	0	0	0	0	14		
SSW	9	22	0	0	0	0	31		
SW	6	15	1	0	0	0	22		
WSW	7	1	2	0	0	0 ·	10		
W	1	5	0	0	0	0	6		
WNW	3	9	0	0	0	0	12		
NW	7	9	0	0	0	0	16		
NNW	2	3	0	0	0	0	5		
Variable	0	. 0	0	0	0	0	0		
Total	120	148	4	0	0	0	272		

Hours of calm in this stability class: 8

Hours of missing wind measurements in this stability class:

Period of Record: July - September 2015
Stability Class - Extremely Stable - 60m-10m Delta-T (F)
Winds Measured at 10 Meters

Wind Speed (in mph)

	Willa Speed (III mpi)									
Wind Direction	1-3	4-7	8-12	13-18	19-24	> 24	Total			
N	4	1.	0	0	0 .	0	5			
NNE	16	4	0	0	0	0	20			
NE	36	21	0	0	0	0	57			
ENE	17	2	0	0	0	0	19			
E	9	0	0	0	0	0	9			
ESE	1	2	0	0	0	0	3			
SE	2	0	0	0	0	0	2			
SSE	2	0	0	0	0	0	2			
S	2	1	0	0	0	0	3			
SSW	2	0	0	0	0	0	2			
SW	3	2	0	0	0	0	5			
WSW	4	2	0	0	0	0	6			
W	1	0	0	0	0	0	1			
WNW	10	0	0	0	0	0	. 10			
NW	4	0	0	0	0	0	4			
NNW	10	1	0	0	0	0	11			
Variable	0	0	0	0	0	0	0			
Total	123	36	0		0	0	159			

Hours of calm in this stability class: 8

Hours of missing wind measurements in this stability class: 0

Period of Record: July - September 2015
Stability Class - Extremely Unstable - 60m-10m Delta-T (F)
Winds Measured at 60 Meters

Wind Speed (in mph)

	wind Speed (in mpn)								
Wind Direction	1-3	4-7	8-12	13-18	19-24	> 24	Total		
N	0	0	3	7	1	0	11		
NNE	0	0	0	0	О	0	0		
NE	0	0	0	7	2	0	9		
ENE	0	1	0	0	0	0	1		
E	0	0	0	0	0	0	0		
ESE	0	0	0	0	0	0	0		
SE	0	0	2	0	0	0	2		
SSE	0	0	1	1	0	0	2		
S	0	0	3	10	3	0	16		
SSW	0	0	4	1	0	0	5		
SW	0	0	3	1	0	0	4		
WSW	0	0	0	1	0	0	1		
W	0	0	0	7	0	0	7		
WNW	0	0	1	10	6	0	17		
NW	0	1	2	4	0	0	7		
NNW	0	0	0	0	0	0	0		
Variable	0	0	0	0	0	0	0		
Total	0	2	19	49	12	0	82		

Hours of calm in this stability class: 0

Hours of missing wind measurements in this stability class:

Period of Record: July - September 2015
Stability Class - Moderately Unstable - 60m-10m Delta-T (F)
Winds Measured at 60 Meters

Wind Speed (in mph)

	mina bpeca (in mpi)									
Wind Direction	1-3	4-7	8-12	13-18	19-24	> 24	Total			
N	0	0	5	3	0	0	8			
NNE	0	1	1	0	0	0	2			
NE	0	0	0	7	2	0	9			
ENE	0	2	2	2	0	0	6			
E	0	0	3	1	1	0	5			
ESE	0	1	0	0	0	0	1			
SE	0	2	3	0	0	0	5			
SSE	0	3	4	0	0	0	7			
S	0	1	14	1	3	0	19			
SSW	0	0	7	1	0	0	8			
SW	0	1	6	1	0	0	8			
WSW	0	0	2	1	0	0	3			
W	0	0	7	1	0	0	8			
MMM	0	0	2	3	1	0	6			
NM	0	2	6	6	0	0	14			
NNW	0	0	1	2	0	0	3			
Variable	. 0	0	0	0	0	0	0			
Total	0	13	63	29	7	0	112			

Hours of calm in this stability class: 0

Hours of missing wind measurements in this stability class:

Period of Record: July - September 2015 Stability Class - Slightly Unstable - 60m-10m Delta-T (F) Winds Measured at 60 Meters

Wind Speed (in mph)

	wind speed (in mpn)									
Wind Direction	1-3	4-7	8-12	13-18	19-24	> 24	Total			
N	0	0	3	6	0	0	9			
NNE	0	2	5	2	0	0	9			
NE	0	4	6	1	1	0	12			
ENE	0	3	3	1	0	0	7			
E	0	5	3	3	0	0	11			
ESE	0	1	0	0	0	0	1			
SE	0	6	1	0	0	0	7			
SSE	0	2	8	1	0	0	11			
S	0	5	9	6	1	0	21			
SSW	0	2	6 .	0	2	1	11			
SW	0	9	5	5	0	0	19			
WSW	0	9	8	0	0	0	17			
W	0	5	6	2	0	0	13			
MNM	0	. 2	6	4	1	0	13			
NW	0	2	7	4	0	0	13			
NNW	0	1	6	5	0	0	12			
Variable	0	0	0	0	0	0	0			
Total	0	58	82	40	5	1	186			

Hours of calm in this stability class: 0

Hours of missing wind measurements in this stability class: 0

²¹

Period of Record: July - September 2015
Stability Class - Neutral - 60m-10m Delta-T (F)

Winds Measured at 60 Meters

Wind Speed (in mph)

	willia breed (ill mpil)									
Wind Direction	1-3	4-7	8-12	13-18	19-24	> 24	Total			
N	1	3	14	9	0	0	27			
NNE	0	6	6	7	14	0	33			
NE	1	10	24	13	6	0	54			
ENE	1	11	13	10	0	0	35			
E	4	15	7	3	0	0	29			
ESE	3	18	11	3	0	0	35			
SE	7	22	5	4	0	0	38			
SSE	2	9	16	16	1	0	44			
S	5	36	22	20	7	0	90			
SSW	5	17	14	9	1	0	46			
SW	1.	13	26	22	0	0	62			
WSW	1	14	10	10	1	0	36			
W	0	9	5	9	1	0	24			
MMM	2	9	12	6	0	0	29			
NM	1	7	10	6	3	0	27			
NNW	0	6	11	5	0	0	22			
Variable	1	0	0	0	0	0	1			
Total	35	205	206	152	34	0	632			

Hours of calm in this stability class: 1

Hours of missing wind measurements in this stability class:

Period of Record: July - September 2015
Stability Class - Slightly Stable - 60m-10m Delta-T (F)
Winds Measured at 60 Meters

Wind Speed (in mph)

	wind Speed (in mpn)								
Wind Direction	1-3	4-7	8-12	13-18	19-24	> 24	Total		
N	0	2	14	4	0	0	20		
NNE	0	1	13	7	4	0	25		
NE	4	2	13	13	2	0	34		
ENE	0	7	13	15	0	0	35		
E	2	9	12	6	0	0	29		
ESE	0	. 11	21	3	0	0	35		
SE	0	28	14	3	0	0	45		
SSE	0	15	50	16	0	0	81		
S	0	9	32	60	2	0	103		
SSW	1	7	43	33	6	. 0	90		
SW	1	12	/ 22	25	0	0	60		
WSW	0	8	16	16	1	0	41		
W	1	5	10	7	2	. 0	25		
WNW	· 1	3	18	20	0	0	42		
NW	1	8	15	15	0	0	39		
NNW	0	3	12	5	0	0	20		
Variable	0	1	1	0	0	0	2		
Total	11	131	319	248	17	0	726		

Hours of calm in this stability class: 1

Hours of missing wind measurements in this stability class: 0

Period of Record: July - September 2015 Stability Class - Moderately Stable - 60m-10m Delta-T (F) Winds Measured at 60 Meters

Wind Speed (in mph)

	wind Speed (in mpn)								
Wind Direction	1-3	4-7	8-12	13-18	19-24	> 24	Total		
N	0	1	7	1	0	0	9		
NNE	0	0	3	2	0	0	5		
NE	2	3	2	8	1	0	16		
ENĖ	1	4	12	9	0	0	26		
E	1	5	17	4	0	0	27		
ESE	0	11	5	4	0	0	20		
SE	0	12	9	0	0	0	21		
SSE	1	10	10	3	0	0	24		
s	0	5	12	8	0	0	25		
SSW	0	2	13	12	0	0	27		
SW	1 .	4	6	14	0	0	25		
WSW	1	. 4	5	3	1	0	14		
W	1	2	5	3	. 0	0	11		
WNW	1	0	5	5	0	0	11		
NW	0	3	4	2	0	0	9		
NNW	0	2	3	5	0	0	10		
Variable	0	0	0	0	0	. 0	0		
Total	9	68	118	83	2	0	280		

Hours of calm in this stability class: 0
Hours of missing wind measurements in this stability class:

Period of Record: July - September 2015
Stability Class - Extremely Stable - 60m-10m Delta-T (F)
Winds Measured at 60 Meters

Wind Speed (in mph)

	wind speed (in mpn)									
Wind Direction	1-3	4-7	8-12	13-18	19-24	> 24	Total			
N	0	4	5	1	0	0	10			
NNE	0	5	2	2	0	0	9			
NE	1	0	1	1	0	0	3			
ENE	0	1	8	7	0	0	16			
E	0	2.	14	12	0	0	28			
ESE	0	10	18	4	0	0	32			
SE	· 1	12	4	0	0	- 0	17			
SSE	0	9	2	0	0	0	11			
S	0	7	5	0	0	0	12			
SSW	0	6	0	0	0	0	6			
SW	1	4	0	0	0	0	5			
WSW	1	1	4	5	0	0	11			
W	1	0	1	0	0	0	2			
WNW	0	0	0	0	0	0	0			
NW	1	2	0	0	0	0	3			
NNW	0	1	1	0	0	0	2			
Variable	0	0	0	0	0	0	0			
Total	6	64	65	32	0	0	167			

Hours of calm in this stability class: 0

Hours of missing wind measurements in this stability class: 0

Period of Record: October - December2015
Stability Class - Extremely Unstable - 60m-10m Delta-T (F)
Winds Measured at 10 Meters

Wind Speed (in mph)

Wind		The state of the s									
Direction	1-3	4-7	8-12	13-18	19-24	> 24	Total				
N	0	0	1	3	0	0	4				
NNE	0	0	1	2	O	0	3				
NE	0	0	4	5	0	0	9				
ENE	0	0	0	0	0	0	. 0				
E	0	0	0	0	0	0	0				
ESE	0	0	0	0	0	. 0	0				
SE	0	0	0	0	0	0 .	0				
SSE	0	. 0	0	0	0	0	0				
S	0	0	0	0	0	0	. 0				
SSW	0	1	0	0	0	0	1				
SW	0	0	0	0	0	0	0				
WSW	0	0	0	0	0	0	0				
W	0	0	0	0	0	0	0				
WNW	0	0	0	4	1	0	5				
NM	0	0	0	4	0	0	4				
NNW	0	0	0	0	0	0	0				
Variable	0	0	0	0	0	. 0	0				
Total	0	1	6	18	1	0	26				

Hours of calm in this stability class: 0

Hours of missing wind measurements in this stability class:

Hours of missing stability measurements in all stability classes:

Page **89** of 109

Period of Record: October - December2015
Stability Class - Moderately Unstable - 60m-10m Delta-T (F)
Winds Measured at 10 Meters

Wind Speed (in mph)

1 -		wind bpeed (in mpn)									
Wind Direction	1-3	4-7	8-12	13-18	19-24	> 24	Total				
N	0	1	2	1	0	.0	4				
NNE	0	0	5	5	0	0	10				
NE	0	0	4	3	0	0	7				
ENE	0	. 0	0	0	0	0	0				
E	0	0	3	0	0	0	3				
ESE	0	0	0	0	0	0	0				
SE	0	0	1	0	0	0	1				
SSE	0	0	0	0	0	0	0				
S	0	0	1	0	0	0	1.				
SSW	0	0	1	4	0	0	5				
SW .	0	0	2	2	0	0	4				
WSW	0	0	. 0	3	0	0	3				
W	0	0	. 1	6	0	0	7				
MMM	0	0	0	4	. 2	0	б				
NM	0	0	2	3	0	0	5				
NNW	0	0	1.	0	0	0	1				
Variable	0	0	0	0	0	0	0				
Total	0	1	23	31	2	0	57				

Hours of calm in this stability class: 0

Hours of missing wind measurements in this stability class:

Hours of missing stability measurements in all stability classes:

ر

Period of Record: October - December2015
Stability Class - Slightly Unstable - 60m-10m Delta-T (F)
Winds Measured at 10 Meters

Wind Speed (in mph)

	write speed (III mpi)									
Wind Direction	1-3	4-7	8-12	13-18	19-24	> 24	Total			
N	0	1	1	1	0	0	3			
NNE	0	0	3	0	0	0	3			
NE	0	0	3	3	0	0	6			
ENE	0	2	0	0	0	0	2			
E	0	0	2	0	0	0	2			
ESE	0	0	0	0	0	0	0			
SE	0	4	2	0	О	0	6			
SSE	0	2	0	0	0	0	2			
S	0	1	0	1	0	, 0	2			
SSW	0	1	3	5	1	0	10			
SW	0	1	4	6	0	0	11			
WSW	0	1	7	1	1.	0	10			
W	0	3	5	4	5	0	17			
WNW	0	0	0	4	2	0	6			
NW	0	0	2	3	0	0	5			
NNW	0	0	0	1	0	0	1			
Variable	0	0	0	0	0	0	0			
Total	0	16	32	29	9	0	86			

Hours of calm in this stability class: 0

Hours of missing wind measurements in this stability class:

Period of Record: October - December2015 Stability Class - Neutral - 60m-10m Delta-T (F)

Winds Measured at 10 Meters

Wind Speed (in mph)

	wind speed (in mpn)									
Wind Direction	1-3	4-7	8-12	13-18	19-24	> 24	Total			
N	0	7	10	12	0	0	29			
NNE	4	8	27	30	4	0	73			
NE	1	6	42	20	5	0	74			
ENE	0	5	20	3	9	0	37			
E	1	5	22	2	0	0	30			
ESE	1	16	12	0	0	0	29			
SE	1	32	38	7	0	0	78			
SSE	1	20	47	17	3	0	88			
S	0	21	49	37	5	0	112			
SSW	· 1	15	36	39	16	0	107			
SW	0	11	10	21	4	0	46			
WSW	0	22	22	16	6	4	70			
W	2	4	49	48	10	3	116			
WNW	2	6	42	27	0	0	77			
NW	0	7	16	18	1	0	42			
MMM	0	1	7	1	1	0	10			
Variable	0	0	0	0	0	0	0			
Total	14	186	449	298	64	7	1018			

Hours of calm in this stability class:

Hours of calm in this stability class: 0
Hours of missing wind measurements in this stability class:

Period of Record: October - December2015
Stability Class - Slightly Stable - 60m-10m Delta-T (F)
Winds Measured at 10 Meters

Wind Speed (in mph)

Wind		mana spood (III mpii)								
Direction	1-3	4-7	8-12	13-18	19-24	> 24	Total			
N	1	2	4	0	0	0	7			
NNE	0	14	20	3	0	0	37			
NE	2	8	17	0	0	0	27			
ENE	0	4	11	0	0	0	15			
E	0	8	10	0	0	0	18			
ESE	0	9	2	0	0	0	11			
SE	0	19	11	9	2	0	41			
SSE	3	28	56	12	2	0	101			
S	2	31	96	41	1	0	171			
SSW	0	27	53	19	2	0	101			
SW	0	15	20	2 .	2	0	39			
WSW	. 2	16	30	3	1	1	53			
M	3	11	24	21	0	0	59			
MMM	0	13	35	2	0	0	50			
NM	4	14	12	0	0	0	30			
NNW	0	9	6	0	0	0	15			
Variable	0	0	0	0	0	. 0	. 0			
Total	17	228	407	112	10	1	775			

Hours of calm in this stability class: 0

Hours of missing wind measurements in this stability class:

Period of Record: October - December2015
Stability Class - Moderately Stable - 60m-10m Delta-T (F)
Winds Measured at 10 Meters

Wind Speed (in mph)

! 7	wind Speed (in mpn)									
Wind Direction	1-3	4-7	8-12	13-18	19-24	> 24	Total			
N	4	4	0	0	0	0	8			
NNE	4	2	0	0	0	0	6			
NE	4	6	0	0	0	0	10			
ENE	2	3	0	0	0	0	5			
E	0	1.	0	0	0	0	1			
ESE	1	1	0	0	0	0	2			
SE	1	5	0	0	0	0	6			
SSE	1	6	3	0	0	0	10			
S	0	7	3	0	0	0	10			
SSW	1	18	7	0	0	0	26			
SW	3	7	1	0	0	0	11			
WSW	1	4	. 4	0	0	. 0	9			
W	0	5	1	0	0	0	6			
WNW	1	20	1	0	0	0	22			
NW	4	11	6	0	0	0	21			
NNW	3	2	0	0	0	0	5			
Variable	0	0	0	0	0	0	0			
Total	30	102	26	0	0	0	158			

Hours of calm in this stability class: 0

Hours of missing wind measurements in this stability class:

Period of Record: October - December2015
Stability Class - Extremely Stable - 60m-10m Delta-T (F)
Winds Measured at 10 Meters

Wind Speed (in mph)

	wind pheed (in whi)									
Wind Direction	1-3	4-7	8-12	13-18	19-24	> 24	Total			
N	4	1	0	.0	0	0	5			
NNE	2	5	0	0	0	0	7			
NE	6	13	0	0	0	0	19			
ENE	4	3	0	0	. 0	0	7			
E	3	0	0	0	0	0	3			
ESE	1	0	0	0	0	0	1			
SE	1	1	0	0	0	0	2			
SSE	0	3	0	0	0	0.	3			
S	1	3	0	0	0	0	4			
SSW	2	2	0	0	0		4			
SW	1	1	0	0	0	0	2			
WSW	3	0	0	0	0	0	3			
W	2	4	0	0	0	0	6			
WNW	3	3	Ω	Ω	Ω	n	5			
NW	5	3	0	0	0	0	8			
NNW	2	0	0	0	. 0	0	2			
Variable	0	0	0	0	0	0	0			
Total	40	41	0	0	0	0	81			

Hours of calm in this stability class: 3

Hours of missing wind measurements in this stability class:

Period of Record: October - December2015
Stability Class - Extremely Unstable - 60m-10m Delta-T (F)
Winds Measured at 60 Meters

Wind Speed (in mph)

	wind speed (in mpn)								
Wind Direction	1-3	4-7	8-12	13-18	19-24	> 24	Total		
И	0	0	0	1	2	0	3		
NNE	0	0	1	1	1	1	4		
NE	0	0	0	5	2	1	8		
ENE	0	0	0	0	0	1	1		
E	0	0	0	0	0	0	0		
ESE	0	0	0	0	0	0	0		
SE	0	0	0	0	0	0	0		
SSE	0	0	0	0	0	0	0		
S	0	0	0	0	0	0	0		
SSW	0	1	. 0	0	0	0	1		
SW	0	0	0	0	0	0	0		
WSW	0	0	0	0	0	0	0		
W	0	0	0	0	0	0	0		
WNW	0	0	0	3	1	1	5		
NW	0	0	0	4	0	0	4		
NNW	0	0	0	0	0	0	0		
Variable	0	0	0	0	0	0	0		
Total	0	1	1	14	6	4	26		

Hours of calm in this stability class: 0

Hours of missing wind measurements in this stability class:

Period of Record: October - December2015
Stability Class - Moderately Unstable - 60m-10m Delta-T (F)
Winds Measured at 60 Meters

Wind Speed (in mph)

	wind Speed (in mpn)								
Wind Direction	1-3	4-7 	8-12	13-18	19-24	> 24	Total		
N	0	0	0	3	0	0	3		
NNE	. 0	0	2	2	1	0	5		
NE	0	0	2	7	2	2	13		
ENE	0	0	0	0	0	0	0		
E	0	0	0 .	2	0	0	2		
ESE	0	0	0	0	1	0	1		
SE	0	0	1	0	0	0	1		
SSE	0	0	0	0	0	0	0		
S	0	0	1	0	0	0	1		
SSW	0	0	0	1	4	0	· 5		
SW	0	0	0	4	0	0	4		
WSW	0	0	0	0	3	0	3		
W	0	0	1	3	3	0	7		
MNM	0	0	. 0	3	1	2	б		
NW	0	0	1	2	2	0	5		
NNW	0	0	1	0	0	0	1		
Variable	0	0	0	0	0	0	0		
Total	0	0	9	27	17	4	57		

Hours of calm in this stability class: 0

Hours of missing wind measurements in this stability class: 0

Period of Record: October - December2015
Stability Class - Slightly Unstable - 60m-10m Delta-T (F)
Winds Measured at 60 Meters

Wind Speed (in mph)

	wind Speed (in mpn)								
Wind Direction	1-3	4-7	8-12	13-18	19-24	> 24	Total		
N	0	2	1	0	1	0	4		
NNE	. 0	0	0	0	0	0	0		
NE	0	0	2	3	3	0	8		
ENE	0	1	1	1	0	0	3		
E	0	0	0	2	0	0	2		
ESE	0	0	0	0	0	0	0		
SE	0	5	3	0	0	0	8		
SSE	0	0	0	0	0	0	0		
S	0	1	1	0	1	0	3		
SSW	0	0	1	5	2	1	9		
SW	0	1	1	10	0	0	12		
WSW	0	0	6	2	1	1	10		
W	0	. 1	2	6	2	6	17		
WNW	0	. 0	0	1.	2	2	5		
NW	0	0	0	3	1.	0	4		
NNW	0	0	1	1	0	0	2		
Variable	0	0	0	0	. 0	0	0		
Total	. 0	11	19	34	13	10	87		

Hours of calm in this stability class: 0

Hours of missing wind measurements in this stability class: 0

Period of Record: October - December2015 Stability Class - Neutral - 60m-10m Delta-T (F)

Winds Measured at 60 Meters

Wind Speed (in mph)

***	Willia Speed (211 mg-1)								
Wind Direction	1-3	4-7	8-12	13-18	19-24	> 24	Total		
N	0	2	7	9	7	0	25		
NNE	0	2	, 5	24	18	1	50		
NE	0	3	11	32	21	18	85		
	0	3	3	19	9	13	47		
ENE									
E	0	3	0	17	7	2	29		
ESE	0	4	11	12	6	0	33		
SE	1	10	26	30	9	2	78		
SSE	0	11	14	31	17	10	83		
S	1	6	26	27	33	21	114		
SSW	0	6	24	32	24	15	101		
SW	0	6	9	9	. 15	7	46		
WSW	2	7	17	16	13	11	66		
W	1	3	14	47	36	13	114		
WNW	0	2	17	32	22	4	77		
ИМ	0	2	9	18	14	1	44		
NNW ·	0	0	1	6	2	0	9		
Variable	0	0	0	0	0	0	0		
Total	5	70	194	361	253	118	1001		

Hours of calm in this stability class: 0

Hours of missing wind measurements in this stability class: 17

Period of Record: October - December2015
Stability Class - Slightly Stable - 60m-10m Delta-T (F)
Winds Measured at 60 Meters

Wind Speed (in mph)

rad a	willa speed (iii mpii)							
Wind Direction	1-3	4-7	8-12	13-18	19-24	> 24	Total	
N	0	3	4	3	0	0	10	
NNE	0	0	11	9	6	0	26	
	0	0						
NE 			2	12	13	0	27	
ENE	1	1	3	9	5	0	19	
E	0	0	2	15	5	0	22	
ESE	0	1	7	2	1	0	11	
SE	0	1	13	7	7	6	34	
SSE	1	1	18	49	19	10	98	
S	0	2	18	77	65	15	177	
SSW	0	2	21	41	29	4	97	
SW	0	2	10	18	5	2	37	
WSW	0	1	6	28	15	2	52	
W	0	2	7	23	17	7	56	
WNW	0	2	10	23	8	1.	44	
NW	0	4	9	16	0	0	29	
NNW	0	1	10	14	0	0	25	
Variable	0	0	0	0	0	0	0	
Total	2	23	151	346	195	47	764	

Hours of calm in this stability class: 0

Hours of missing wind measurements in this stability class: 11

Period of Record: October - December2015
Stability Class - Moderately Stable - 60m-10m Delta-T (F)
Winds Measured at 60 Meters

Wind Speed (in mph)

**! 7	wind Speed (III mpi)								
Wind Direction	1-3	4-7	8-12	13-18	19-24	> 24	Total		
N	0	1	2	3	0	0	6		
NNE	0	2	3	1	0	0	6		
NE	0	2	2	1	0	0	5		
ENE	. 0	0	. 4	1	0	0	5		
E	0	0	4	4	0	0	8		
ESE	0	0	2	1	0	0	3		
SE	1	1	1	0	0	0	3		
SSE	1	0	3	3	1	0	8		
S	1	0	3	7	1	0	12		
SSW	0	0	0	13	2	0	15		
SW	0	0	2	14	0	0	16		
WSW	0	1	6	4	2	0	13		
W	0	0	6	4	0	0	10		
MMM	1	2	3	13	1	0	20		
NW	1	0	7	10	0	0	18		
NNW	0	0	4	5	0	0	9		
Variable	0	0	0	0	0	0	0		
Total	5	9	52	84	7	0	157		

Hours of calm in this stability class: 1

Hours of missing wind measurements in this stability class:

Period of Record: October - December2015
Stability Class - Extremely Stable - 60m-10m Delta-T (F)
Winds Measured at 60 Meters

Wind Speed (in mph)

	wring pheed (III mhii)								
Wind Direction	1-3	4-7	8-12	13-18	19-24	> 24	Total		
N	2	1	0	1	0	0	4		
NNE	0	5	4	1	0	0	10		
NE	0	1	2	2	0	0	5		
ENE	0	0	1	4	0	0	5		
E	0	1	2	. 1	0	0	4		
ESE	0	5	9 .	0	0	0	14		
SE	0	3	1	0	0	0	4		
SSE	1	0	1	0	0	0	2		
S	1.	2	1	5	0	0	9		
SSW	0	3	3	2	0	0	8		
SW	,0	0	1	1	0	0	2		
WSW	0	1.	2	0	0	0	3		
W	0	1.	1	0	0	0	2		
WNW	0	. 1	3	0	0	. 0	4		
NW	0	0	2	2	0	0	4		
NNW	0	2	2	0	0	0	4		
Variable	0	0	0	0	0	0	0		
Total	4	26	35	19	0	0	84		

Hours of calm in this stability class: 0

Hours of missing wind measurements in this stability class:

SECTION 8

ODCM OPERATIONAL REMEDIAL REQUIREMENT REPORTS

In accordance with CPS ODCM 3.2.2, Required ACTION G.1; INOPERABLE radioactive liquid and gaseous effluent monitoring instrumentation channels remaining in an INOPERABLE condition for greater than thirty (30) days shall be reported in the Annual Radioactive Effluent Release Report.

During the course of 2015, there was one (1) instance where Channel 1 from 0UIX-PR051-151-1 was INOPERABLE for greater than a thirty (30) day period. That event is documented below.

09 December 2015 -- Issue Report # 02597597

0UIX-PR051-151-1, Stand-by Gas Treatment System (SGTS) Flow Rate Measuring Device was declared INOPERABLE on 09 November 2015 at 0100 hours.

During troubleshooting by Instrument Technicians under Work Order #1877501, it was determined that to repair this instrument, both trains of SGTS would have to be declared INOPERABLE. And so this repair will be performed during C1R16 – commencing on Monday, 16 May 2016.

During periods when SGTS is placed into service and when coupled with this INOPERABLE channel, the station will comply with ODCM Table 3.2.2.1, ACTION E.2 by estimating SGTS flow rates when releases are occurring via this pathway once every four (4) hours -- three (3) hours with our ¾ Administrative Rule.

In summary, the extended INOPERABLE condition was the result of the potential of placing the Unit at risk by having to make both trains of SGTS INOPERABLE and having to enter an immediate Shutdown ACTION Statement.

SECTION 9

CHANGES TO RADIOACTIVE WASTE TREATMENT SYSTEMS

In accordance with Section 6.2 of the CPS ODCM, licensee-initiated changes to the liquid, gaseous or solid radioactive waste treatment systems shall be reported in the Annual Radioactive Effluent Release Report.

The Process Control Program (PCP) for radioactive wastes is controlled by Radioactive Wastes procedure, RW-AA-100, PROCESS CONTROL PROGRAM FOR RADIOACTIVE WASTES with revision 11 issued on 14 August 2015.

There were no permanent changes to the Solid Radioactive Waste Treatment System during the course of the 2015 reporting period.

SECTION 10

NEW LOCATIONS FOR DOSE CALCULATION AND / OR ENVIRONMENTAL MONITORING

The following is a summary of the 2015 Annual Land Use Census. It shows changes in locations for dose calculations and / or environmental monitoring identified by the Annual Land Use Census. The distance of the receptor is being listed in the report in lieu of the name of the resident. This is being done to maintain and respect the privacy of the residents.

1.0 Nearest Residence

The nearest residents identified in each of the sixteen (16) sectors are shown below. An asterisk notes any changes from the previous year below (*)

SECTOR	2015 RESIDENT (miles)	AGE GROUP	2014 RESIDENT (miles)	AGE GROUP
N	0.9	Α	0.9	Α
NNE	0.9	Α	0.9	А
NE	1.3	Α	1.3	Α
ENE.	1.8	Α	1.8	Α
E	1.0	Α	1.0	Α
ESE	3.2	Α	3.2	А
SE	2.8	C, T, A	2.8	C, T, A
SSE	1.8	A	1.8	A
S	3.0	Α	3.0	А
SSW	2.9	T, A	2.9	А
SW	0.7	Α	0.7	А
WSW	2.2	Α	2.2	А
W	1.2	C, T, A	1.2	C, T, A
WNW	1.6	A	1.6	А
NW	1.6	Α	1.6	Α .
NNW	1.3	Α	1.3	А

(I)nfant (C)hild (T)een (A)dult

SECTION 10 (continued)

2.0 Broadleaf Garden Census

Eighty-two (82) gardens within a three (3) mile radius were located in the sixteen (16) geographical sectors surrounding CPS. Fourteen (14) gardens contained broad leaf vegetation, which were specifically identified for this report. Although other crops were identified within these areas, they are not addressed as part of this report.

The nearest gardens greater than fifty (50) square-meters and producing broadleaf vegetation identified in each of the sixteen (16) geographical sectors are shown below. An asterisk notes any changes from the previous year below (*).

	SECTOR	2015 GARDENS (miles)	AGE GROUPS	2014 GARDENS (miles)	AGE GROUPS
	N·	0.9	A .	0.9	Α
*	NNE	0.9	A	3.0	A
*	NE	2.1	Α .	>5	
	ENE	1.8	A	1.8	Α
	E	1.0	А	1.0	A
-	ESE	3.3	A	3.3	A
	SE	>5		>5	
*	SSE	2.7	C, A	>5	
*	S	3.0	Α	4.1	А
	SSW	>5		> 5	
	SW	3.6	C, A	3.6	C, A
	wsw	2.3	А	2.3	А
	W	2.0	Α	2.0	Α
	WNW	1.6	А	1.6	A
*	NW	2.9	i, A	2.8	I, C, T, A
	NNW	1.3	Α	1.3	, A

(I)nfant (C)hild (T)een (A)dult

SECTION 10 (continued)

3.0 Milking Animal Census

Milking animals within the sixteen (16) geographical sectors were located within five (5) miles surrounding CPS. These milking animals were either used for the nursing of the animal's offspring or used for meat production for the resident's own personal use and sold commercially. There were no residents that milked their animals for human consumption.

Milking animals were specifically identified for this report. Although other livestock were identified within these areas, they are not addressed as part of this report.

The nearest milking animals identified in each of the sixteen (16) geographical sectors are shown below. An asterisk notes any changes from the previous year below (*).

SECTOR	2015 MILKING ANIMALS (miles)	AGE GROUPS	2014 MILKING ANIMALS (miles)	AGE GROUPS
N	0.9	Α	0.9	A
NNE	>5		2.3	А
NE	>5		> 5	
ENE	>5		4.1	А
E	>5		> 5	
ESE	>5		> 5	
SE	>5		> 5	
SSE	>5		> 5	
S	4.1	Α	4.1	А
SSW	3.4	Α	3.4	Α
SW	>5		>5	
WSW	3.4	Α	3.4	A
W	>5		> 5	
WNW	>5		> 5	
NW	>5		> 5	
NNW	1.3	Α	1.3	А
	N NNE NE ENE E ESE SSE SSW SW WSW WSW WNW NW	N 0.9 NNE >5 NE >5 ENE >5 ENE >5 ESE >5 SE >5 SSE >5 SW 3.4 SW 3.4 WSW 3.4 WNW >5 NW >5 NW >5	N 0.9 A NNE >5 NE >5 ENE >5 ESE >5 SE >5 SSE >5 SW 3.4 A SW 3.4 A WSW 3.4 A WNW >5 WNW NW >5 NW	SECTOR ANIMALS (miles) GROUPS ANIMALS (miles) N 0.9 A 0.9 NNE >5 2.3 NE >5 >5 ENE >5 4.1 E >5 >5 ESE >5 >5 SE >5 >5 SSE >5 >5 SW 3.4 A 4.1 SW >5 >5 WSW 3.4 A 3.4 W >5 >5 WNW >5 >5 NW >5 >5

(I)nfant (C)hild (T)een (A)dult

SECTION 11

CORRECTIONS TO DATA REPORTED IN PREVIOUS REPORTS

There were no administrative changes identified in 2015 against previously submitted Annual Radioactive Effluent Release Report[s] resulting in an errata data submittal to the Commission.

SECTION 12

, CHANGES TO THE OFFSITE DOSE CALCULATION MANUAL

The Offsite Dose Calculation Manual (ODCM) was revised in 2015.

Licensee initiated changes to the ODCM are still performed in accordance with Technical Specification 5.5.1, Offsite Dose Calculation Manual (ODCM) and are still reviewed per procedure and Plant Oversight Review Committee (PORC) process and approval of the Plant Manager.

Revision (25) of the ODCM is included with this submittal with Revision bars and date of change reflected as required.



OFFSITE DOSE CALCULATION MANUAL CLINTON POWER STATION

Change Matrix

The following table details the linkage between the Revision 23 (pre-ITS format) of the ODCM and the current revision (post-ITS format) of the ODCM regarding the re-numbering of the various sections. The purpose of this section is to permit a cross-reference from the old to new revision of the ODCM for procedures and surveillance tests. Changes to procedures to address the new numbering will occur as the procedures are revised on their normal revision process cycle.

Revision 23 (old)	Rev. 23 page # of 195	Current Revision
Part I - Radiological Effluent Contro	ols	
1.0 General Information/Preface	12	Part I Section 1.0
1.1 Definitions	12	1.0 Definitions
1.2 General Operating Requirements	16	3/4.3.0
1.3 General Surveillance Requirements	17	3/4.4.0
2.3.1 Liquid Effluent Concentration Requirements	20	3/4.3.1
Table 2.3-1 Radioactive Liquid Waste Sampling and Analysis Program	21	Table 4.3.1-1
2.4.1 10CFR50, App. I, Dose Limits	31	3/4.3.2
2.5.1 Liquid Radwaste Treatment System	43	3/4.3.3
2.5.1.1 Liquid Effluent Dose Projections	44	4.3.3.1
2.7.1 Liquid Effluent Monitoring Instrumentation	45	3/4.1
Table 2.7-1 Radioactive Liquid Effluent Monitoring Instrumentation	46	Table 3.1-1
Table 2.7-2 Radioactive Liquid Effluent Monitoring Instrumentation Surveillance Requirements	50	Table 4.1-1
3.4.1 (Gaseous) Tech Spec Release Rate Limits	58	3/4.4.1
Table 3.4-1 Radioactive Gaseous Waste Sampling and Analysis Program	59	Table 4.4.1-1
3.5.1 Noble Gas Dose Limits	68	3/4.4.2
3.5.2 (Gaseous) Effluent Iodine, Tritium, Particulate Dose Limits	69	3/4.4.3
3.6.1 Gaseous Radwaste (Offgas Treatment) System	79	3/4.4.4
3.7.1 Ventilation Exhaust Treatment System	80	3/4.4.5
3.9.1 Offgas Radiation Monitoring Instrumentation	86	3/4.2.1
Table 3.9.1-1 Offgas Radiation Monitoring Instrumentation	87	Table 3.2-1
Table 3.9.1-2 Offgas Radiation Monitoring Instrumentation Surveillance Requirements	92	Table 4.2-1
3.9.2 Radioactive Gaseous Effluent Monitoring Instrumentation	93	3/4.2.2
Table 3.9.2-1 Radioactive Gaseous Effluent Monitoring Instrumentation	94	Table 3.2-2
Table 3.9.2-2 Radioactive Gaseous Effluent Monitoring Instrumentation Surveillance Requirements	98	Table 4.2-2
4.1 Total Dose	134	3/4.5

	T	
	Rev. 23	
Revision 23 (old)	page	Current Revision
(51.1)	#	
EXPEND DULL LIEU LIM 11 L	of 195	0/4.0
5.1 REMP - Radiological Environmental Monitoring Program	137	3/4.6
Table 5.1-1 Radiological Environmental Monitoring Program	139	Table 4.6-1
Table 5.1-2 Reporting Levels for Radioactivity concentrations in	152	Table 4.6-2
Environmental Samples	153	Table 4.6-3
Table 5.1-3 Detection Levels for Environmental Sample Analysis	156	
5.2 REMP - Land Use Census		3/4.7
5.3 REMP - Interlab Comparison Program	158	3/4.8
C.O. Dansa for Organization and Consultance Deputingments	100	
6.0 Bases for Operation and Surveillance Requirements	163	5.0
6.1 General Operation and Surveillance Requirements	163	5.01
6.2 Monitoring Instrumentation	164	Liquid – 5.1,
		Gaseous – 5.2.1,
		5.2.2
COALING Efficients	100	5.0
6.3.1 Liquid Effluents	166	5.3
6.3.2 Gaseous Effluents	169	5.4
6.3.3 Total Dose	173	5.5
6.4 REMP	174	5.6, 5.7, 5.8
7.0 Reporting Requirements	176	6.0
7.1 Annual Radioactive Environmental Operating Report (AREOR)	176	6.1
7.2 Radioactive Effluent Release Report (ARERR)	177	6.2
O O A I' I I I I I I I I I I I I I I I I I	100	5.00
8.0 Adjustment of the CPS ODCM Methodology	182	5.02
Dowl II Mathadalaws and Dayswates		
Part II - Methodology and Parameter 1.0 General Information/Preface		Deut II Continued d
	12	Part II Section 1.1
2.1 Liquid Effluents Introduction	19	4.1
2.3.2 Liquid Radwaste Discharge PRM Setpoints	24	2.1
2.3.3 Plant Service Water Effluent PRM Setpoints	29	2.2
2.3.4 Shutdown Service Water (SX) Effluent PRM Setpoints	30	2.3
2.3.5 Fuel Pool Heat Exchanger Service water Effluent PRM	30	2.4
Setpoints	0.4	
2.3.6 Component Cooling Water PRM Setpoints	31	2.5
2.4.2 10CFR50 App. I Dose Limits - Discussion	33	4.3
2.5.1.1 Liquid Effluent Dose Projection Calculations	44	4.3.1
2.5.1.2 Temporary Liquid Radwaste Hold-up Tanks	44	4.3.2
2.6 Doses From Other Significant Liquid Effluent Pathways	44	4.3
	-	
3.1 Gaseous Effluents Introduction	54	5.1
3.2.1 HVAC Stack Process Radiation Monitoring (PRM) System	55	3.1
3.2.2 SGTS Stack Process Radiation Monitoring (PRM) System	56	3.2
3.3.1 Pre-treatment Air Ejector Off-Gas Process Radiation Monitor	56	3.3.1
(PRM)		0.00
3.3.2 Post-Treatment Air Ejector Off-Gas Process Radiation Monitor	57	3.3.2
(PRM)	1	1 '

Revision 23 (old)	Rev. 23 page # of 195	Current Revision
3.4.2 Dose Rate Due To Noble Gases	62	5.3
3.4.3 Dose Rate Due to Radioiodines, Particulates and Tritium	62	5.4
3.5.3 10CFR50 App. I Release Rate Limits - Noble Gas Air Dose Equations	70	5.5.1
3.5.4 10CFR50 App. I Release Rate Limits - Radioiodines, Particulate and Tritium Dose Equations	71	5.5.2
3.7.2 Gaseous Effluent Dose Projections Calculations	81	5.6
3.8.1 Gaseous Effluent PRM Total Body Dose Rate Setpoint	83	3.4.1
3.8.2 Gaseous Effluent PRM Skin Dose Rate Setpoint	85	3.4.2
5.0-1 REMP Locations Within 1 Mile of CPS	159	Figure 7-1
5.0-2 REMP Locations 1-2 Miles From CPS	160	Figure 7-2
5.0-3 REMP Locations 2-5 Miles From CPS	161	Figure 7-3
5.0-4 REMP Locations Greater Than 5 Miles From CPS	162	Figure 7-4
9.0 Atmospheric Transport and Dispersion Model	183	10.0

TABLE OF CONTENTS

<u>SEC</u>	<u>HON</u>	IIILE	<u>PAGE</u>
PAR	TI-RA	DIOLOGICAL EFFLUENT CONTROLS	
1.0	Definition	n	2
2.0	Not Use	d	8
3/4	Controls	and Surveillance Requirements	10
3/4.1	Radioa	active Liquid Effluent Monitoring Instrumentation	12
3/4.2	Radioa	active Gaseous Effluent Monitoring Instrumentation	21
	3/4.2.1	Offgas Radiation Monitoring Instrumentation Controls	21
	3/4.2.2	Padioactive Gaseous Effluent Monitoring Instrumentation Controls	28
3/4.3	Liquid	Radwaste Effluents	35
	3/4.3.1	Liquid Effluent Concentration	35
	3/4.3.2	•	
	3/4.3.3	B Liquid Radwaste Treatment Systems	40
3/4.4	Radioa	active Gaseous Effluents	41
	3/4.4.1		
	3/4.4.2		
	3/4.4.3 Form	, , ,	
	3/4.4.4		
	3/4.4.5	Ventilation Exhaust Treatment System	48
3/4.5	Total [Oose	50
3/4.6	Radiol	ogical Environmental Monitoring Program	52
3/4.7	Land (Jse Census	70
3/4.8	Inter-L	aboratory Comparison Program	73
3/4.9	Meteo	rological Monitoring Program	74
5.0	Bases		74
	5.0.1	Controls and Surveillance Requirements	74
	5.0.2	Adjustment of the CPS ODCM Methodology	74
5.1	Radioac	tive Liquid Effluent Monitoring Instrumentation	76
5.2	Radioac	tive Gaseous Effluent Monitoring Instrumentation	76
	5.2.1	Offgas Radiation Monitoring Instrumentation	76
	5.2.2	Radioactive Gaseous Effluent Monitoring Instrumentation	76

TION TITLE PA	ᅽ
RT I – RADIOLOGICAL EFFLUENT CONTROLS	
Liquid Radwaste Effluents	76
·	
5.3.2 Dose from Liquid Effluents	77
5.3.3 Liquid Radwaste Treatment Systems	77
Radioactive Gaseous Effluents	78
5.4.1 Gaseous Effluent Dose Rates	78
5.4.2 Dose from Noble Gases	78
5.4.3 Dose from Iodine-131, Iodine-133, Tritium and Radioactive Materials in Particulate Form	79
5.4.4 Gaseous Radwaste Treatment (Off-Gas) System	80
Total Dose	80
Radiological Environmental Monitoring Program	81
Land Use Census	82
Interlaboratory Comparison Program	82
Meteorological Monitoring Program	82
Annual Radiological Environmental Operating Report	83
Radioactive Effluent Release Report	83
	Liquid Radwaste Effluents 5.3.1 Liquid Effluent Concentration 5.3.2 Dose from Liquid Effluents 5.3.3 Liquid Radwaste Treatment Systems Radioactive Gaseous Effluents 5.4.1 Gaseous Effluent Dose Rates 5.4.2 Dose from Noble Gases 5.4.3 Dose from Iodine-131, Iodine-133, Tritium and Radioactive Materials in Particulate Form 5.4.4 Gaseous Radwaste Treatment (Off-Gas) System 5.4.5 Ventilation Exhaust Treatment System Total Dose Radiological Environmental Monitoring Program Land Use Census Interlaboratory Comparison Program Meteorological Monitoring Program Reporting Requirements Annual Radiological Environmental Operating Report Annual Radiological Environmental Operating Report

SEC	CTION	TITLE	PAGE
PAF	RT II — OI	FFSITE DOSE CALCULATION MANUAL	
1.0	General	Information	88
1.1		stion	•
1.2	MCR AF	RPR LAN	88
2.0	Radioad	ctive Liquid System Effluent Monitoring System	89
2.1		Radwaste Discharge Process Radiation Monitoring (PRM) Instrumentation	
	2.1.1	Liquid Radwaste Discharge PRM Setpoints	
2.2	Plant Se	ervice Water Effluent PRM	92
	2.2.1	Plant Service Water Effluent PRM Setpoints	
2.3	Shutdov	wn Service Water (SX) Effluent PRM	93
	2.3.1	Shutdown Service Water (SX) Effluent PRM Setpoints	93
2.4	Fuel Po	ol Heat Exchanger Service Water Effluent PRM	93
	2.4.1	Fuel Pool Heat Exchanger Service Water Effluent PRM Setpoints	93
2.5	Compor	nent Cooling Water PRM	94
	2.5.1	Component Cooling Water PRM Setpoints	94
3.0		ctive Gaseous Effluent Monitoring System	
3.1		Stack Process Radiation Monitoring (PRM) Instrumentation	
3.2		Stack Process Radiation Monitoring (PRM) Instrumentation	
3.3	Main Co 3.3.1	ondenser Off-Gas Monitoring Instrumentation	
	3.3.2	Post-Treatment Air Ejector Off-Gas Process Radiation Monitor (PRM)	
3.4	Gaseou	s Effluent Monitor Setpoint Calculations	101
	3.4.1	Total Body Dose Rate Setpoint	101
	3.4.2	Skin Dose Rate Setpoint	
4.0	Liquid E	ffluents	105
4.1	Introduc	etion	105
4.2	10CFR2	20 Release Concentration Limits	105
4.3		50, Appendix I Dose Limits	
4.4	Liquid E	ffluent Dose Projection Calculations	107
4.5	Tempor	ary Liquid Radwaste Hold-Up Tanks	107

SECTION TITLE

PAGE

PART II - OFFSITE DOSE CALCULATION MANUAL

5.0	Radioactiv	ve Gaseous Effluents	115	
5.1	Introduction	n	115	
5.2	Technical	Specification Release Rate Limits	117	
5.3	Dose Rate	Due To Noble Gases	117	
5.4	Dose Rate	e due to Radioiodines, Particulates and Tritium	117	
5.5	5.5.1	Appendix I Release Rate Limits	122	
5.6		Effluent Dose Projection Calculations		
6.0		9		
7.0 -	Radiologic	cal Environmental Monitoring Program	166	
8.0	Land Use	Census	171	
9.0	Interlabora	atory Comparison Program	170	
10,0	0 Atmospheric Transport and Dispersion Model171			
10.1	Introduction	on	171	
10.2	Concurrer	nt Meteorological Data Processing	171	
	10.2.1	Determinatino of Pasquill Stability Class	172	
	10.2.2	Calculation of Stack Height Wind Speed	172	
	10.2.3	Determination of Release Mode and the Entrainment Coefficient	174	
	10.2.4	Calculation of Vertical Standard Deviation	174	
	10.2.5	Calculation of the Building Wake Correction	174	
	10.2.6	Calculation of Momentum Plume Rise	175	
	10.2.7	Calculation of the Effective Plume Height	176	
	10.2.8	Determination of Affected Sectors	176	
	10.2.9	Calculation of Depletion and Deposition Factors		
	10.2.10	Ground Level X/Q, D2DPXQ, D1XQ, D/Q Analysis	180	
	10.2.11	Elevated X/Q, D2DPXQ, D1XQ, D/Q Analysis	181	

<u>SECTION</u>	TITLE	PAGE
PART I – RAI	DIOLOGICAL EFFLUENT CONTROLS - TABLES	
Table 1-1	Surveillance Frequency Notation	6
Table 3.1-1	Radioactive Liquid Effluent Monitoring Instrumentation	16
Table 4.1-1	Radioactive Liquid Effluent Monitoring Instrumentation Surveillance Requirem	ents19
Table 3.2-1	Offgas Radiation Monitoring Instrumentation	25
Table 4.2-1	Offgas Radiation Monitoring Instrumentation Surveillance Requirements	27
Table 3.2-2	Radioactive Gaseous Effluent Monitoring Instrumentation	31
Table 4.2-2	Radioactive Gaseous Effluent Monitoring Instrumentation Surveillance	
	Requirements	33
Table 4.3.1-1	Radioactive Liquid Waste Sampling and Analysis Program	37
Table 4.4.1-1	Radioactive Gaseous Waste Sampling and Analysis Program	41
Table 4.6-1	Radiological Environmental Monitoring Program	57
Table 4.6-2	Reporting Levels for Radioactivity Concentrations in Environmental Samples.	67
Table 4.6-3	Detection Capabilities for Environmental Sample Analysis Lower Limit of Detection (LLD)	68
PART II – OF	FSITE DOSE CALCULATION MANUAL - TABLES	
Table 4-1	Adult Ingestion Dose Commitment Factors - A _{ij} (mrem/hr per μCi/ml)	110
Table 4-2	Bioaccumulation Factors - BFi (pCi/kg per pCi/liter)	112
Table 4-3	Adult Ingestion Dose Factors - DFi (mrem/pCi ingested)	
Table 5-1	Dose Factors for Noble Gases and Daughters	
Table 5-2	Inhalation Pathway Dose Rate Factors (Child) - P _{ij} (mrem/yr per μCi/m³)	120
Table 5-3	Location of Members of the Public within the CPS Site Boundary and their Associated Occupancy Factors	121
Table 5-4	Inhalation Dose Factors for Infant – (DFA _i) _a (mrem per μ Ci inhaled)	131
Table 5-5	Inhalation Dose Factors for Child – (DFAi)a (mrem per μ Ci inhaled)	132
Table 5-6	Inhalation Dose Factors for Teen – (DFAi)a (mrem per μ Ci inhaled)	133
Table 5-7	Inhalation Dose Factors for Adult – (DFAi) $_{a}$ (mrem per $_{\mu}$ Ci inhaled)	134
Table 5-8	Ground Plane Dose Factors – DFG _i (mrem/hr per μCi/m ²)	135
Table 5-9	Ingestion Dose Factors for Infant – (DFLi) $_{a}$ (mrem per μ Ci ingested)	136
Table 5-10	Ingestion Dose Factors for Child – (DFL $_i$) $_a$ (mrem per μ Ci ingested)	137
Table 5-11	Ingestion Dose Factors for Teen – (DFLi)a (mrem per μCi ingested)	138
Table 5-12	Ingestion Dose Factors for Adult – (DFLi)a (mrem per μCi ingested)	139
Table 5-13	Input Parameters for Calculating R ^C oii	140

SECTION	TITLE	PAGE
PART II – O	FFSITE DOSE CALCULATION MANUAL - TABLES	
Table 5-14	Input Parameters for Calculating R ^M aij	141
Table 5-15	Input Parameters for Calculating R ^V aij	142
Table 5-16	Inhalation Pathway Factors - R ^l aij (Infant) (mrem/yr per μCi/m ³)	143
Table 5-17	Inhalation Pathway Factors - R ^l aij (Child) (mrem/yr per μCi/m ³)	144
Table 5-18	Inhalation Pathway Factors - R ^I aij (Teen) (mrem/yr per μCi/m ³)	145
Table 5-19	Inhalation Pathway Factors - R ^I aij (Adult) (mrem/yr per μCi/m ³)	146
Table 5-20	Cow Milk Pathway Factors - R ^C aij (Infant) (m ² rem/yr per μCi/sec)	147
Table 5-21	Cow Milk Pathway Factors - R ^C aij (Child) (m ² mrem/yr per μCi/sec)	148
Table 5-22	Cow Milk Pathway Factors - R ^C aij (Teen) (m ² mrem/yr per μCi/sec)	149
Table 5-23	Cow Milk Pathway Factors - R ^C aij (Adult) (m ² mrem/yr per μCi/sec)	150
Table 5-24	Goat Milk Pathway Factors - R ^C aij (Infant) (m ² rem/yr per μCi/sec)	151
Table 5-25	Goat Milk Pathway Factors - R ^C aij (Child) (m ² mrem/yr per μCi/sec)	152
Table 5-26	Goat Milk Pathway Factors - R ^C aij (Teen) (m ² mrem/yr per μCi/sec)	153
Table 5-27	Goat Milk Pathway Factors - R ^C aij (Adult) (m ² mrem/yr per μCi/sec)	
Table 5-28	Meat Pathway Factors - R ^M aij (Child) (m ² mrem/yr per μCi/sec)	155
Table 5-29	Meat Pathway Factors - R ^M aij (Teen) (m ² mrem/yr per μCi/sec)	156
Table 5-30	Meat Pathway Factors - R ^M aij (Adult) (m ² mrem/yr per μCi/sec)	157
Table 5-31	Vegetation Pathway Factors - R ^V aij (Child) (m ² mrem/yr per μCi/sec)	158
Table 5-32	Vegetation Pathway Factors - R ^V aij (Teen) (m ² mrem/yr per μCi/sec)	159
Table 5-33	Vegetation Pathway Factors - R ^V aij (Adult) (m ² mrem/yr per μCi/sec)	160
Table 5-34	Ground Plane Pathway Factors - R ^G i (m ² mrem/yr per μCi/sec)	161
Table 5-35	X/Q, D/Q at the Site Boundary 5-Year Average Values from 2008-2012	
Table 5-36	MET DataX/Q, D/Q at Specific Locations with the CPS Site Boundary 5-Year Ave from 2008-2012 MET Data	rage Values
Table 5-37	X/Q, D/Q at Residences and Air Samplers in Each Sector 5-year Average 2008-2012 MET Data	

SECTION	TITLE	PAGE
PART II – OF	FSITE DOSE CALCULATION MANUAL - TABLES	
Table 10.2-1	σz Values	174
Table 10.2-2	Wind Direction Table	176
Table 10.2-3	DPF-Depletion Factors from figures 2 through 5 of Regulatory Guide 1.111	178
Table 10.2-4	DPSF-Deposition Factors from figures 6 through 9 of Regulatory Guide 1.111	179
Table 10.2-5	Gaseous Effluent Release Point Characteristics	183

SECTION	TITLE	PAGE
PART I – I	RADIOLOGICAL EFFLUENT CONTROLS - FIGURES	
Figure 1-1	Unrestricted Area Boundary for Liquid Effluents	7
PART II –	OFFSITE DOSE CALCULATION MANUAL - FIGURES	
Figure 2-1	Unrestricted Area Boundary for Liquid Effluents	95
Figure 2-2	Liquid Radwaste Treatment System	
Figure 2-3	Shutdown and Fuel Pool Heat Exchanger Service Water Effluent Monitors	
Figure 2-4	Solid Radwaste System Simplified Flow Diagram	
Figure 3-1	Main Condenser Off-Gas Treatment System	
Figure 4-1	Unrestricted Area Boundary for Liquid Effluents	
Figure 5-1	CPS Site Boundary for Gaseous Effluents	
Figure 7-1	REMP Locations within 1 Mile of CPS	
Figure 7-2	REMP Locations 1-2 Miles from CPS	
Figure 7-3	REMP Locations 2-5 Miles from CPS	
Figure 7-4	REMP Locations Greater than 5 Miles from CPS	

OFFSITE DOSE CALCULATION MANUAL CLINTON POWER STATION

PART I – RADIOACTIVE EFFLUENT CONTROLS OFFSITE DOSE CALCULATION MANUAL CLINTON POWER STATION



OFFSITE DOSE CALCULATION MANUAL (ODCM)

1.0 <u>DEFINITIONS</u>

The following terms are defined so that uniform interpretation of this manual's requirements may be achieved. The defined terms appear in capitalized type and shall be applicable throughout this manual.

1.1 ACTION

ACTION shall be that part of a Control that prescribes remedial measures required under designated conditions.

1.2 CHANNEL CALIBRATION

A CHANNEL CALIBRATION shall be the adjustment, as necessary, of the channel output such that it responds within the necessary range and accuracy to known values of the parameter that the channel monitors. The Channel Calibration shall encompass the entire channel, including the required sensor, alarm, display and trip functions, and shall include the CHANNEL FUNCTIONAL TEST. Calibration of instrument channels with resistance temperature detector (RTD) or thermocouple sensors may consist of an in-place qualitative assessment of sensor behavior and normal calibration of the remaining adjustable devices in the channel. The CHANNEL CALIBRATION may be performed by means of any series of sequential, overlapping, or total channel steps so that the entire channel is calibrated.

1.3 CHANNEL CHECK

A CHANNEL CHECK shall be a qualitative assessment, by observation, of channel behavior during operation. This determination shall include, where possible, comparison of the channel indication and status to other indications or status derived from independent instrument channels measuring the same parameter.

1.4 CHANNEL FUNCTIONAL TEST

A CHANNEL FUNCTIONAL TEST shall be the injection of a simulated or actual signal into the channel as close to the sensor as practicable to verify Functionality, including required alarm, interlock, display, and trip functions, and channel failure trips. The CHANNEL FUNCTIONAL TEST may be performed by means of any series of sequential, overlapping, or total channel steps so that the entire channel is tested.

1.5 DOSE EQUIVALENT I-131

DOSE EQUIVALENT I-131 shall be as defined in the Clinton Power Station

Technical Specifications.

1.6 FREQUENCY NOTATION

The FREQUENCY NOTATION specified for the performance of surveillance requirements shall correspond to the intervals defined in TABLE 1-1.

1.7 FUNCTIONAL – FUNCTIONALITY

Functionality is an attribute of structures, systems, and components (SSCs) that is not controlled by Technical Specifications (TSs). An SSC is FUNCTIONAL or has FUNCTIONALITY when it is capable of performing its specified safety function, as set forth in the Current Licensing Basis. FUNCTIONALITY does not apply to specified safety functions, but does apply to the ability of non-TS SSCs to perform other specified functions that have a necessary support function.

1.8 GASEOUS RADWASTE TREATMENT SYSTEM

A GASEOUS RADWATE TREATMENT SYSTEM is any system designed and installed to reduce radioactive gaseous effluents by collecting primary coolant system offgases from the main condenser evacuation system and providing for delay or holdup for the purpose of reducing the total radioactivity prior to release to the environment.

1.9 IMMEDIATELY

When IMMEDIATELY is used as a Completion Time, the Required ACTION should be pursued without delay and in a controlled manner.

1.10 MEMBER(S) OF THE PUBLIC

An individual in a controlled or unrestricted area. However, an individual is not a MEMBER OF THE PUBLIC during any period in which the individual receives an occupational dose.

1.11 MODE

A MODE shall correspond to any one inclusive combination of mode switch position, average reactor coolant temperature, and reactor vessel head closure bolt tensioning specified in Technical Specifications in Table 1.1-1 with fuel in the reactor vessel.

1.12 OFFSITE DOSE CALCULATION MANUAL (ODCM)

The OFFSITE DOSE CALCULATION MANUAL (ODCM) contains the methodology and parameters used in the calculation of offsite doses resulting from radioactive gaseous and liquid effluent, in the calculation of gaseous and liquid effluent monitoring Alarm/Trip Setpoints, and in the conduct of the Radiological Environmental Monitoring Program. The ODCM also contains (1) the Radiological Effluent Controls, (2) the Radiological Environmental Monitoring Program and (3) descriptions of the information that should be included in the Annual Radiological Environmental Operating and Annual Radioactive Effluent Release Reports.

1.13 PURGE – PURGING

PURGE or PURGING is the controlled process of discharging air or gas from a confinement to maintain temperature, pressure, humidity, concentration or other operating conditions in such a manner that replacement air or gas is required to purify the confinement.

1.14 SITE BOUNDARY

The SITE BOUNDARY shall be that line beyond which the land is neither owned, nor leased, nor otherwise controlled by the licensee. See FIGURE 1-1.

1.15 SOURCE CHECK

A SOURCE CHECK shall be the qualitative assessment of channel response when the channel sensor is exposed to a source of increased radioactivity.

1.16 UNRESTRICTED AREA

UNRESTRICTRED AREA means an area, access to which is neither limited nor controlled by the licensee.

1.17 VENTILATION EXHAUST TREATMENT SYSTEM

A VENTILATION EXHAUST TREATMENT SYSTEM is any system designed and installed to reduce gaseous radioiodine or radioactive material in particulate form in effluents by passing ventilation or vent exhaust gases through charcoal adsorbers and/or HEPA filters for the purpose of removing iodine or particulates from the gaseous exhaust system prior to the release to the environment. Such a system is not considered to have any effect on noble gas effluents. Engineered Safety Feature (ESF) atmospheric cleanup systems are not considered to be VENTILATION EXHAUST TREATMENT SYSTEMS.

The following systems are designated VENTILATION EXHAUST TREATMENT SYSTEMS:

- 1) Machine Shop HVAC (VJ)
- 2) Laboratory HVAC (VL)
- 3) Drywell Purge (VQ)
- 4) Radwaste Bldg. HVAC (VW)

1.18 VENT – VENTING

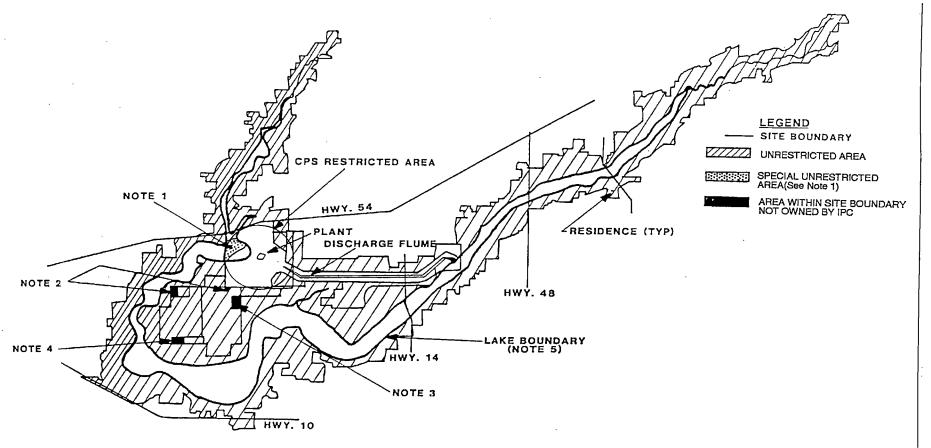
VENTING is the controlled process of discharging air or gas from a confinement to maintain temperature, pressure, humidity, concentration or other operating conditions in such a manner that replacement air or gas is not provided. Vent used in a system name does not imply a VENTING process.

TABLE 1-1 SURVEILLANCE FREQUENCY NOTATION

<u>Notation</u>	<u>Frequency</u>
S (Shiftly)	Once per 12 hours
D (Daily)	Once per 24 hours
W (Weekly)	Once per 7 days
B (Biweekly)	Once per 14 days
M (Monthly)	Once per 31 days
Q (Quarterly)	Once per 92 days
SA (Semi-Annually)	Once per 184 days
A (Annually)	Once per 366 days
R (Refueling Cycle)	Once per 18 months (550 days)
R24 (Refueling Cycle)	Once per 24 months (732 days)
S/U (Startup)	Prior to each reactor startup
P (Prior)	Completed prior to each release
N/A (NA)	Not applicable

NOTE: A FREQUENCY NOTATION for a composite sample describes the time period over which the sample is to be composited.

FIGURE 1-1 UNRESTRICTED AREA BOUNDARY FOR LIQUID EFFLUENTS



NOTES

- 1. The area in the lake between the buoys and the exclusion area boundary is unrestricted at this time. But will be controlled if plant effluent conditions warrant closure.
- 2. Land parcel not owned by Clinton Power Station, includes residences.
- 3. Land parcel not owned by Clinton Power Station, oil company pipeline pumping station.
- 4. Land parcel not owned by Clinton Power Station, agricultural use.
- 5. The lake shoreline is approximately 690 ft. Msl elevation line.

2.0 <u>NOT USED</u>

INTENTIONALLY BLANK

- 3/4 CONTROLS AND SURVEILLANCE REQUIREMENTS
- 3/4.0 APPLICABILITY
- 3.0 CONTROL
- 3.0.1 Compliance with the Controls contained in the succeeding controls is required during the OPERATIONAL MODES or other conditions specified herein, except that upon failure to meet the Control, the associated ACTION requirements shall be met.
- 3.0.2 Noncompliance with a control shall exist when the requirements of the Control and associated ACTION requirements are not met within the specified time intervals. If the Control is restored prior to expiration of the specified time intervals, completion of the ACTION requirements is not required.
- 3.0.3 Equipment removed from service or declared non-functional to comply with ACTION(s) may be returned to service under administrative control solely to perform testing required to demonstrate FUNCTIONALITY or the FUNCTIONALITY of other equipment. This is an exception to CONTROL 3.0.2 for the system returned to service under administrative control to perform the testing required to demonstrate FUNCTIONALITY.

4.0 SURVEILLANCE REQUIREMENTS

- 4.0.1 Surveillance Requirements shall be met during the OPERATIONAL MODES or other conditions specified for individual Controls unless otherwise stated in an individual Surveillance Requirement.
- 4.0.2 Each Surveillance Requirement shall be performed within the specified time interval with:
 - A maximum allowable extension not to exceed 25% of the surveillance interval.
 - b. For surveillance intervals specified as "once", the above interval extension does not apply.
 - c. If an ACTION requires periodic performance on a "once per ..." basis, the above surveillance interval extension applies to each performance after the initial performance.

Exceptions to this Surveillance Requirement are stated in the individual Surveillance Requirements.

- 4.0.3 Failure to perform a Surveillance Requirement, whether such failure is experienced during the performance of the surveillance or between performances of the surveillance, within the allowed surveillance interval, defined by Specification 4.0.2, shall constitute noncompliance with the FUNCTIONALITY requirements for a Control. The time limits of the ACTION requirements are applicable at the time it is identified that a Surveillance Requirement has not been performed. The ACTION requirements may be delayed for up to 24 hours to permit the completion of the surveillance when the allowable outage time limits of the ACTION requirements are less than 24 hours. Surveillance Requirements do not have to be performed on non-functional equipment.
- 4.0.4 Entry into an OPERATIONAL MODE or other specified condition shall not be made unless the Surveillance Requirement(s) associated with the Control has been performed within the stated surveillance interval or as otherwise specified. This provision shall not prevent passage through or to OPERATIONAL MODES as required to comply with ACTION requirements. Exceptions to these requirements are stated in the individual controls.

3/4.1 RADIOACTIVE LIQUID EFFLUENT MONITORING INSTRUMENTATION

3.1 CONTROLS

3.1.1 The following conditions shall be met:

The radioactive liquid effluent monitoring instrumentation channels shown in TABLE 3.1-1 shall be FUNCTIONAL with their alarm/trip setpoints set to ensure the limits of 3.3.1 are not exceeded;

a. The effluent monitoring instrument alarm/trip setpoints shall be determined and adjusted in accordance with the methodology and parameters described in the ODCM.

APPLICABILITY:

At all times.

NOTE:

Separate condition entry is allowed for each instrument.

ACTIONS

	CONDITION		REQUIRED ACTION	COMPLETION TIME
A.	Number of instrument channels FUNCTIONAL less than required by Table 3.1-1.	A.1	Enter the ACTION referenced in Table 3.1-1 for the instrument channel.	Immediately
B.	Radioactive liquid effluent monitoring instrumentation channel alarm/trip setpoint less conservative than required.	B.1 <u>OR</u>	Suspend the release of radioactive liquid effluents monitored by the affected channel.	Immediately
		B.2	Declare the affected instrument non-functional.	Immediately

_	CONDITION	REQUIRED ACTION	COMPLETION TIME
C.	As required by Action A.1 and referenced in Table 3.1-1.	C.1 Return the instrument to FUNCTIONAL status. AND	Within 30 days
		C.2.1.1 Analyze at least two independent samples of tank's contents per 4.3.1.1.	Prior to release
		AND	
		C.2.1.2 At least two technically qualified individuals independently verify the release rate calculations and discharge line valving.	Prior to release
		<u>OR</u>	
		C.2.2 Suspend release of radioactive effluents via this pathway.	Immediately
D.	As required by Action A.1 and referenced in Table 3.1-1.	D.1 Return the instrument to FUNCTIONAL status.	30 days
	1 abic 3.1-1.	AND	
_		D.2 Estimate tank liquid level.	During all liquid additions to the tank.

	CONDITION	REQUIRED ACTION	COMPLETION TIME
E.	As required by Action A.1 and referenced in Table 3.1-1.	E.1 Return the instrument to FUNCTIONAL status. AND	30 days
		E.2.1 Perform CHANNEL CHECK using local monitor indication.	Within 8 hours of declaring non-functional,
			AND
			Every 8 hours thereafter.
		<u>OR</u>	
		E.2.2 Collect and analyze grab samples for radioactivity at an LLD of ≤ 5.00E-07 µCi/ml for the Principal Gamma Emitters (see TABLE 4.3.1-1 Note (c)), an LLD of ≤ 5.00E-06 µCi/ml for Ce-144, and an LLD of ≤ 1.00E-05 µCi/ml for dissolved and entrained gases (gamma emitters only, see TABLE 4.3.1-1 Note (e)).	Once per 12 hours
F.	One or more flow measurement device channels non-functional.	F.1 Restore the channel to FUNCTIONAL status.	30 days
		AND	
		1. Pump performance curves generated in place may be used to estimate flow. 2. CW flow may also be estimated from the number of CW pumps in operation. 3. All flows diverted from Plant Service Water must be taken into account when estimating dilution flow when Plant Service Water is the only dilution source.	

CONDITION		REQUIRED ACTION		COMPLETION TIME
		F.2	Estimate the effluent release flow rate via this pathway	Once per 4 hours during actual releases.
G.	Radioactive liquid effluent monitoring instrumentation not returned to FUNCTIONAL status in the time specified in Conditions C, D, E or F.	G.1	Explain why the non- FUNCTIONALITY was not corrected in a timely manner in the next Radioactive Effluent Release Report.	As part of the next Radioactive Effluent Release Report submittal.

TABLE 3.1-1
RADIOACTIVE LIQUID EFFLUENT MONITORING INSTRUMENTATION

INSTRUMENT MINIMUM CHANNELS FUNCTIONAL(e) ACTION APPLICABILITY FUNCTIONAL(e)					
Automatic Termination of Release a. Liquid Radwaste Discharge Process Radiation Monitor ORIX-PR040 2. Radioactivity Monitors Providing Alarm but Not Providing Automatic Termination of Release a. Plant Service Water Effluent Process Radiation Monitor 1RIX-RP036 b. Shutdown Service Water Effluent Process Radiation Monitor 1 Process Radiation Monitor 1 Process Radiation Monitor 1 Process Radiation Monitor 1/Division* (a) c. Fuel Pool Heat Exchanger Service Water Radiation Monitor trainA:1RIX-PR038 Div2:1RIX-PR039 d. Component Cooling Water Process Radiation Monitor 1 (a) E (c) 3. Flow Rate Measurement Devices (OUIX-PR052) a. Liquid Radwaste Effluent Line (Channel 1-low, Channel 2-high) b. Plant Service Water Effluent Line (Ch 3) c. Plant Circulation Water Line** (Ch 5) 1 (a) F (b) 4. Tank Level Indicating Devices	-	INSTRUMENT	CHANNELS	ACTION	APPLICABILITY
Radiation Monitor ORIX-PR040 2. Radioactivity Monitors Providing Alarm but Not Providing Automatic Termination of Release a. Plant Service Water Effluent Process Radiation Monitor 1RIX-RP036 b. Shutdown Service Water Effluent Process Radiation Monitor 1RIX-PR038 Div2:1RIX-PR039 c. Fuel Pool Heat Exchanger Service Water Radiation Monitor trainA:1RIX-PR004 trainB:1RIX-PR005 d. Component Cooling Water Process Radiation Monitor 1RIX-PR037 3. Flow Rate Measurement Devices (OUIX-PR052) a. Liquid Radwaste Effluent Line (Channel 1-low, Channel 2-high) b. Plant Service Water Effluent Line (Ch 3) c. Plant Circulation Water Line** (Ch 5) 4. Tank Level Indicating Devices	1.				
Not Providing Automatic Termination of Release a. Plant Service Water Effluent Process Radiation Monitor 1RIX-RP036 b. Shutdown Service Water Effluent Process Radiation Monitor Div1:1RIX-PR038 Div2:1RIX-PR039 c. Fuel Pool Heat Exchanger Service Water Radiation Monitor trainA:1RIX-PR004 trainB:1RIX-PR005 d. Component Cooling Water Process Radiation Monitor 1RIX-PR037 1 (a) E (c) 1/On Service Heat Exchanger (a) E (c) 1/On Service Heat Exchanger (a) E (c) 3. Flow Rate Measurement Devices (0UIX-PR052) a. Liquid Radwaste Effluent Line (Channel 1-low, Channel 2-high) b. Plant Service Water Effluent Line (Ch 3) c. Plant Circulation Water Line** (Ch 5) 4. Tank Level Indicating Devices			1 (a)	С	(b)
Radiation Monitor 1RIX-RP036 b. Shutdown Service Water Effluent Process Radiation Monitor Div1:1RIX-PR038 Div2:1RIX-PR039 c. Fuel Pool Heat Exchanger Service Water Radiation Monitor trainA:1RIX-PR004 trainB:1RIX-PR005 d. Component Cooling Water Process Radiation Monitor 1RIX-PR037 1 (a) E (c) 1/On Service Heat Exchanger (a) E (c) 1/On Service Heat Exchanger (a) E (c) 3. Flow Rate Measurement Devices (OUIX-PR052) a. Liquid Radwaste Effluent Line (Channel 1-low, Channel 2-high) b. Plant Service Water Effluent Line (Ch 3) c. Plant Circulation Water Line** (Ch 5) 4. Tank Level Indicating Devices	2.	Not Providing Automatic Termination of			
Process Radiation Monitor Div1:1RIX-PR038 Div2:1RIX-PR039 c. Fuel Pool Heat Exchanger Service Water Radiation Monitor trainA:1RIX-PR004 trainB:1RIX-PR005 d. Component Cooling Water Process Radiation Monitor 1RIX-PR037 1 (a) E (c) Component Cooling Water Process Radiation Monitor 1RIX-PR037 1 (a) E (c) 1/On Service Heat Exchanger (a) E (c) 1/On Service Heat Exchanger (a) F (c) 1 (a) F (b) C Plant Service Water Effluent Line (Channel 1-low, Channel 2-high) D. Plant Service Water Effluent Line (Ch 3) C. Plant Circulation Water Line** (Ch 5) 4. Tank Level Indicating Devices			1 (a)	E	(c)
Water Radiation Monitor trainA:1RIX-PR004 trainB:1RIX-PR005 d. Component Cooling Water Process Radiation Monitor 1RIX-PR037 1 (a) 1 (a) E (c) 1 (a) E (c) 1 (a) E (c) 1 (a) E (c)		Process Radiation Monitor	1/Division* (a)	E	(c)
Radiation Monitor 1RIX-PR037 3. Flow Rate Measurement Devices (0UIX-PR052) a. Liquid Radwaste Effluent Line (Channel 1-low, Channel 2-high) b. Plant Service Water Effluent Line (Ch 3) c. Plant Circulation Water Line** (Ch 5) 1		Water Radiation Monitor	·	E	(c)
(0UIX-PR052) a. Liquid Radwaste Effluent Line (Channel 1-low, Channel 2-high) b. Plant Service Water Effluent Line (Ch 3) c. Plant Circulation Water Line** (Ch 5) 1 F (b) 4. Tank Level Indicating Devices			1 (a)	E	(c)
(Channel 1-low, Channel 2-high) b. Plant Service Water Effluent Line (Ch 3) c. Plant Circulation Water Line** (Ch 5) 1 F (b) 4. Tank Level Indicating Devices	3.				
c. Plant Circulation Water Line** (Ch 5) 1 F (b) 4. Tank Level Indicating Devices			1	F	(b)
4. Tank Level Indicating Devices		b. Plant Service Water Effluent Line (Ch 3)	1	F	(b)
		c. Plant Circulation Water Line** (Ch 5)	1	F	(b)
a. Cycled Condensate Storage (meter	4.	Tank Level Indicating Devices			
indication at panel 1H13-P870 or 1 D (d) computer point CY-BA401)		indication at panel 1H13-P870 or	1	D	(d)
b. Reactor Core Isolation Cooling Storage (meter indication at panel 1H13-P862)			1	D	(d)

Division I and Division II only.

TABLE NOTATION

- (a) Channel FUNCTIONALITY shall include the capability of the MCR ARPR LAN to provide the alarm status of the applicable radiation monitor channel(s).
- (b) Required only during radioactive discharge.
- (c) Any time system is in service.
- (d) During additions to the tank.

^{**} The plant circulation water (CW) flow rate measurement device is based upon the CW pump breaker position and an analog signal that specifies a preset flow rate.

(e) When a channel is placed in non-functional status solely for the performance of required surveillances (source checks, sampling) entry into the associated Required Action may be delayed for up to one hour.

SURVEILLANCE REQUIREMENTS

	SURVEILLANCE REQUIREMENT	FREQUENCY
4.1.1	Perform SOURCE CHECK of radioactive liquid effluent monitoring instruments.	Per TABLE 4.1-1
4.1.2	Perform CHANNEL CHECK of radioactive liquid effluent monitoring instruments.	Per TABLE 4.1-1
4.1.3	Perform CHANNEL CALIBRATION of radioactive liquid effluent monitoring instruments.	Per TABLE 4.1-1
4.1.4	Perform CHANNEL FUNCTIONAL TEST of radioactive liquid effluent monitoring instruments.	Per TABLE 4.1-1

TABLE 4.1-1 RADIOACTIVE LIQUID EFFLUENT MONITORING INSTRUMENTATION SURVEILLANCE REQUIREMENTS Page 1 of 2

	INSTRUMENT	CHANNEL CHECK	SOURCE CHECK	CHANNEL CALIBRATION	CHANNEL FUNCTIONAL TEST
Al of	adioactivity Monitors Providing larm and Automatic Termination Release				
	Liquid Radwaste Discharge Process Radiation Monitor Effluent Line	S (4,5)	Р	R (3)	Q (1)
A	adioactivity Monitors Providing larm but Not Providing utomatic Termination of telease				
a.	Plant Service Water Effluent Process Radiation Monitor	S (5)	M	R (3)	Q (2)
b.	Shutdown Service Water Effluent Process Radiation Monitor	S (5)	М	R (3)	Q (2)
C.	Fuel Pool Heat Exchanger Service Water Radiation Monitor	S (5)	M	R (3)	Q (2)
d.	Component Cooling Water Process Radiation Monitor	S (5)	M	R (3)	Q (2)
3. FI	low Rate Measurement Devices				
a.	Liquid Radwaste Effluent Line	S (4)	NA	R	Q
b.	Plant Service Water Effluent Line	S (4)	NA	R	Q
c.	Plant Circulation Water Line	S (4)	NA	NA	R
4.	Tank Level Indicating Devices				
a.	Cycled Condensate Storage	D*	NA	R	NA
b.	Reactor Core Isolation Cooling	D*	NA	R	NA

During liquid additions to the tank.

TABLE 4.1-1 RADIOACTIVE LIQUID EFFLUENT MONITORING INSTRUMENTATION SURVEILLANCE REQUIREMENTS Page 2 of 2

TABLE NOTATION

- (1) The CHANNEL FUNCTIONAL TEST shall also demonstrate that automatic isolation of this pathway occurs and that the MCR ARPR LAN provides annunciation and event display in response to each of the following conditions:
 - 1. Instrument indicates measured levels above the alarm/trip (HIGH) setpoint.
 - 2. Detector failure (LOW FAIL, HI FAIL).
 - 3. Sample flow failure (EXTERNAL FAIL).
 - 4. Instrument not set in normal operate mode (CALIBRATE, MAINTENANCE, or STANDBY.). A demonstration of automatic isolation of the release pathway is not applicable to this condition.
- (2) The CHANNEL FUNCTIONAL TEST shall also demonstrate that the MCR ARPR LAN responds with annunciation and event display to each of the following conditions:
 - 1. Instrument indicates measured levels above the alarm (HIGH) setpoint.
 - 2. Detector failure (LOW FAIL, HI FAIL).
 - 3. Sample flow failure (EXTERNAL FAIL).
 - 4. Instrument not set in normal operate mode (CALIBRATE, MAINTENANCE, or STANDBY.). A demonstration of automatic isolation of the release pathway is not applicable to this condition.
- (3) The initial CHANNEL CALIBRATION shall be performed using one or more of the reference standards certified by the National Institute of Standards and Technology (NIST) or using standards that have been obtained from suppliers that participate in measurement assurance activities with NIST. These standards shall permit calibrating the system over its intended range of energy and measurement range. For subsequent CHANNEL CALIBRATION, sources that have been related to the initial calibration shall be used.
- (4) CHANNEL CHECK shall consist of verifying indication of flow during periods of discharge. CHANNEL CHECKS are required when continuous, periodic, or batch releases are made.
- (5) The CHANNEL CHECK performed from the MCR ARPR LAN also verifies communication.

3/4.2 RADIOACTIVE GASEOUS EFFLUENT MONITORING INSTRUMENTATION

3/4.2.1 OFFGAS RADIATION MONITORING INSTRUMENTATION CONTROLS

3.2.1 CONTROLS

3.2.1.1 The following conditions shall be met:

a. The offgas radiation monitoring instrumentation channels shown in TABLE 3.2-1 shall be FUNCTIONAL with alarm/trip setpoints within the specified limits.

APPLICABILITY:

During operation of the main condenser air ejectors.

NOTE: Separate condition entry is allowed for each instrument.

ACTIONS

	CONDITION		REQUIRED ACTION	COMPLETION TIME
Α.	Number of instrument channels FUNCTIONAL less than required by Table 3.2-1.	A.1	Enter the Action referenced in Table 3.2-1 for the instrument channel.	Immediately
B.	Offgas radiation monitoring instrumentation channel alarm/trip setpoint exceeding the TABLE 3.2-1 value.	B.1	Suspend the release of radioactive gaseous effluents monitored by the affected channel.	Immediately
		B.2	Declare the affected channel non-functional.	Immediately

	CONDITION	REQUIRED ACTION	COMPLETION TIME
Э.	As required by Required Action A.1 and referenced in Table 3.2-1.	C.1 Return the instrument to FUNCTIONAL status	30 days
		AND	
		C.2.1.1 Perform a CHANNEL	Within 8 hours
		CHECK using local monitor indication.	AND
		<u>AND</u>	Once per 8 hours thereafter.
		NOTE	
		This requirement is to provide sample indication to initiate Tech. Spec. Surveillance Requirement 3.7.5.1.	
		C.2.1.2 Locally check for TREND alarm.	Within 2 hours
			AND
		,	Once per 2 hours thereafter.
		<u>OR</u>	·
		C.2.2.1 Ensure the offgas treatment system is not bypassed (filtration system bypass is allowed during plant start-ups);	Immediately
		AND	
		NOTE The following step ensures compliance with Technical Specification Surveillance Requirement 3.7.5.1.	

	CONDITION	REQUIRED ACTION	COMPLETION TIME
C. (continued)		C.2.2.2 Perform grab samples until the monitor is returned to FUNCTIONAL status.	4 hours
		·	AND
		<u>AND</u>	Once per 4 hours thereafter.
		C.2.2.3 Perform noble gas gamma isotopic analysis	Within 24 hours of sampling
D.	As required by Required Action A.1 and referenced in Table 3.2-1.	D.1 Return the instrument to FUNCTIONAL status	30 days
		AND	
		D.2.1 Perform a CHANNEL CHECK using local monitor	Within 8 hours
		indication.	AND
			Once per 8 hours thereafter.
		<u>OR</u>	
		D.2.2.1 Perform grab samples until the monitor is returned to	8 hours
		FUNCTIONAL status.	AND
		AND	Once per 8 hours thereafter
		D.2.2.2 Perform noble gas gamma isotopic analysis	Within 24 hours of sampling
E.	As required by Required Action A.1 and referenced in Table 3.2-1.	E.1 Estimate the flow rate via the applicable release pathways.	Once per 8 hours

CONDITION	REQUIRED ACTION	COMPLETION TIME	
F. Instrumentation not returned to FUNCTIONAL status in the time specified in Conditions C or D.	F.1 Explain why the non- FUNCTIONALITY was not corrected in a timely manner in the next Radioactive Effluent Release Report.	As part of the next Radioactive Effluent Release Report submittal.	

TABLE 3.2-1 OFFGAS RADIATION MONITORING INSTRUMENTATION

	INSTRUMENTATION	MINIMUM CHANNELS FUNCTIONAL ^e	ALARM/TRIP SETPOINT	Action
1.	Pre-treatment Off-gas PRM - Noble Gas Activity Monitor 1RIX-PR034	1 ^d	≤ 50 μCi/cc ^{a,b}	С
2.	Post-treatment Off-gas PRM 1RIX-PR035/41			
	a. High-Range Noble Gas Activity Monitor Providing Alarm and Automatic Termination of Release (Ch. 7)	1 ^d	≤ 7.06 μCi/cc ^C	D
	 Effluent System Flow Rate Measuring Device 1N66R602A or 1N66R602B or computer point OG-DA066 	1	NA	E
	c. Sample Flow Rate Measuring Device (Ch 15)	1	NA	E

- a. Alarm only.
- b. Radioactivity concentration expected at the monitor location is a noble gas mix with a 2.9-minute decay.
- c. Radioactivity concentration expected at the monitor location is a noble gas mix released from the off-gas treatment system.
- d. Channel FUNCTIONALITY shall include the capability of the MCR ARPR LAN to provide the alarm status of the applicable radiation monitor channel(s).
- e. When a channel is placed in an non-functional status solely for the performance of required surveillances (source checks, sampling) entry into the associated Required Action may be delayed for up to one hour.

4.2.1 SURVEILLANCE REQUIREMENTS

-	SURVEILLANCE REQUIREMENT	FREQUENCY
4.2.1.1	Perform SOURCE CHECK of radiation monitoring instrumentation channels.	Per TABLE 4.2-1
4.2.1.2	Perform CHANNEL CHECK of radiation monitoring instrumentation channels.	Per TABLE 4.2-1
4.2.1.3	Perform CHANNEL CALIBRATION of radiation monitoring instrumentation channels.	Per TABLE 4.2-1
4.2.1.4	Perform CHANNEL FUNCTIONAL TEST of radiation monitoring instrumentation channels.	Per TABLE 4.2-1

TABLE 4.2-1 OFFGAS RADIACTION MONITORING INSTRUMENTATION SURVEILLANCE REQUIREMENTS

	INSTRUMENTATION	CHANNEL CHECK	SOURCE	CHANNEL FUNCTIONAL TEST	CHANNEL CALIBRATION
1.	Pre-treatment Off-gas PRM - Noble Gas Activity Monitor 1RIX-PR034	S (3)	М	Q (1)	R (2)
2.	Post-treatment Off-gas PRM 1RIX-PR035/41				
	 a. High-Range Noble Gas Activity Monitor Providing Alarm and Automatic Termination of Release (ch 7) 	S (3)	W	Q (1)	R24 (2) ^a
	b.1 Effluent System Flow-Rate Measuring Device 1N66-R602A/B	D	NA	Q	R
	b.2 OG-DA066	D	NA	NA	R
	c. Sample Flow Rate Measuring Device (ch 15)	S	NA	Q	R24

TABLE NOTATION

- a. Automatic isolation of valve 1N66-F060 shall be demonstrated during the CHANNEL CALIBRATION.
- (1) The CHANNEL FUNCTIONAL TEST shall also demonstrate that the MCR ARPR LAN responds with annunciation and event display to each of the following conditions:
 - 1. Instrument indicates measured levels above the alarm/trip (HIGH) setpoint.
 - 2. Detector failure (LOW FAIL, HI FAIL).
 - 3. Sample flow failure (EXTERNAL FAIL).
 - 4. Instrument not set in normal operate mode (CALIBRATE, MAINTENANCE, or STANDBY).
- The initial CHANNEL CALIBRATION shall be performed using one or more of the reference standards certified by the National Institute of Standards and Technology (NIST) or using standards that have been obtained from suppliers that participate in measurement assurance activities with NIST. These standards shall permit calibrating the system over its intended energy range and measurement range. Subsequent CHANNEL CALIBRATION shall be performed using the initial radioactive standards or other standards of equivalent quality or radioactive sources that have been related to the initial calibration.
- (3) The CHANNEL CHECK shall also determine that channel communication is established to the MCR ARPR LAN. By system design, the Channel Check from the MCR ARPR LAN verifies communication.

3/4.2.2 RADIOACTIVE GASEOUS EFFLUENT MONITORING INSTRUMENTATION CONTROLS

3.2.2 CONTROLS

3.2.2.1 The following conditions shall be met:

- a. The radioactive gaseous effluent monitoring instrumentation channels shown in TABLE 3.2-2 shall be FUNCTIONAL with their alarm/trip setpoints set to ensure that the limits of 3.4.1 and Technical Specification 3.7.5 are not exceeded.
- b. The alarm/trip setpoints of these channels shall be determined and adjusted in accordance with the ODCM methodology and parameters.

APPLICABILITY:

As shown in TABLE 3.2-2.

NOTE:

Separate condition entry is allowed for each instrument.

ACTIONS

	CONDITION		REQUIRED ACTION	COMPLETION TIME
Α.	Number of instrument channels FUNCTIONAL less than required by Table 3.2-2	A.1	Enter the Action referenced in Table 3.2-2 for the instrument channel	Immediately
В.	Radioactive gaseous effluent monitoring instrumentation channel alarm/trip setpoint less conservative than required.	B.1 <u>OR</u>	Suspend the release of radioactive gaseous effluents monitored by the affected channel.	Immediately
		B.2	Declare the channel non-functional	Immediately

CONDITION	REQUIRED ACTION	COMPLETION TIME
C. As required by Action A.1 and referenced in Table 3.2-2	C.1 Restore instrumentation to FUNCTIONAL status. AND	30 days
	C.2.1 Perform a CHANNEL CHECK using local monitor indication.	Within 8 hours AND Once per 8 hours thereafter
	<u>OR</u>	
•	C.2.2.1 Obtain grab samples;	Within 8 hours
		AND
		Once per 8 hours thereafter
		and the second
	AND	
	C.2.2.2 Analyze grab samples for gross noble gas activity, and then releases via this pathway may continue.	Within 24 hours of obtaining grab sample.
D. As required by Action A.1 and referenced in Table	D.1 Restore instrument to FUNCTIONAL status;	30 days
3.2-2	AND .	
	D.2 Obtain samples per TABLE 4.4.1-1 with auxiliary sampling equipment, then	4 hours after channel declared non-functional,
	releases via this pathway may continue.	AND
		Continuously thereafter.

CONDITION	REQUIRED ACTION	COMPLETION TIME
E. As required by Action A.1 and referenced in Table 3.2-2	E.1 Restore instrument to FUNCTIONAL status; AND	30 days
	NOTE	
	E.2 Estimate flow rate, then releases via this pathway may continue.	At least once per 4 hours
F. As required by Action A.1 and referenced in Table 3.2-2	F.1 Restore instrument to FUNCTIONAL status;	72 hours
	ORNOTE Instrument non-FUNCTIONALITY does not preclude changing mode.	
	F.2 Initiate the preplanned alternate method of monitoring the appropriate parameter(s).	Immediately
G. Radioactive gaseous process and effluent monitoring instrumentation channels not returned to FUNCTIONAL status in the time specified in Conditions, C, D, E or F.	G.1 Explain why the non- FUNCTIONALITY was not corrected in a timely manner in the next Radioactive Effluent Release Report pursuant to Technical Specification 5.6.3.	As part of the next Radioactive Effluent Release Report submittal.

TABLE 3.2-2 RADIOACTIVE GASEOUS EFFLUENT MONITORING INSTRUMENTATION

	MINIMUM		
INSTRUMENT	CHANNEL S FUNCTION AL (g)	APPLICABI LITY	REQUIRED ACTION
1. Station HVAC Exhaust PRM 0RIX-PR001/2			
a. High-Range Noble Gas Activity Monitor (Ch 7)	1 ^(c)	a	С
b. Low-Range Noble Gas Activity Monitor (Ch 5)	1 ^(c)	а	С
c. Iodine Sampler ^(d)	1	а	D
d. Particulate Sampler ^(d)	1	а	D
e. Sample Flow-Rate Measuring Device (Ch 15)	1	а	С
Standby Gas Treatment System Exhaust PRM 0RIX- PR003/4			
a. High-Range Noble Gas Activity Monitor (Ch 9)	1 ^(c)	b	С
b. Low-Range Noble Gas Activity Monitor (Ch 6)	1 ^(c)	b	С
c. Iodine Sampler ^(d)	. 1	b	D
d. Particulate Sampler ^(d)	1	b	D
e. Sample Flow-Rate Measuring Device (Ch 15)	1	b	С
3. Station HVAC Exhaust AXM 0RIX-PR012			
a. High-Range Noble Gas Activity Monitor (Ch 3)	1	е	F
b. Intermediate-Range Noble Gas Activity Monitor (Ch 4)	1	е	F
c. Sample Flow-Rate Measuring Device 0FI-PR012B	1	е	F
4. Standby Gas Treatment System Exhaust AXM 0RIX-PR008			
a. High-Range Noble Gas Activity Monitor (Ch 3)	1	е	F
b. Intermediate-Range Noble Gas Activity Monitor (Ch 4)	1	е	F
c. Sample Flow-Rate Measuring Device 0FI-PR008B	1	е	F
5. Station HVAC Effluent System Flow-Rate Measuring Device 0UIX-PR051 Ch 6	1	а	E
6. SGTS Effluent System Flow-Rate Measuring Device 0UIX-PR051 Ch 1	1	f	E

- a. At all times.
- b. When standby gas treatment system is in standby or operation.
- c. Channel FUNCTIONALITY shall include the capability of the MCR ARPR LAN to provide the alarm status of the applicable radiation monitor channel(s).
- d. Filter media (particulate collection patch for particulates and charcoal cartridge for iodines) in place with an operating sample pump constitutes an functional iodine/particulate sampler.
- e. Modes 1, 2, and 3 only
- f. When Standby Gas Treatment System is in operation.
- g. When a channel is placed in a non-FUNCTIONAL status solely for the performance of required surveillances, entry into associated ACTION may be delayed for up to one hour.

4.2.2 SURVEILLANCE REQUIREMENTS

	SURVEILLANCE REQUIREMENT	FREQUENCY
4.2.2.1	Perform SOURCE CHECK of radioactive gaseous effluent monitoring instrumentation channel.	Per TABLE 4.2-2
4.2.2.2	Perform CHANNEL CHECK of radioactive gaseous effluent monitoring instrumentation channel.	Per TABLE 4.2-2
4.2.2.3	Perform CHANNEL CALIBRATION of radioactive gaseous effluent monitoring instrumentation channel.	Per TABLE 4.2-2
4.2.2.4	Perform CHANNEL FUNCTIONAL TEST of radioactive gaseous effluent monitoring instrumentation channel.	Per TABLE 4.2-2

TABLE 4.2-2 RADIOACTIVE GASEOUS EFFLUENT MONITORING INSTRUMENTATION SURVEILLANCE REQUIREMENTS Page 1 of 2

	INSTRUMENT	CHANNEL CHECK	SOURCE CHECK	CHANNEL CALIBRATION	CHANNEL FUNCTIONAL TEST
1	Station HVAC Exhaust PRM 0RIX-PR001/2		ļ		
	A. High-Range Noble Gas Activity Monitor (Ch 7)	S (3)	M	R (2)	Q (1)
	b. Low-Range Noble Gas Activity Monitor (Ch 5)	S (3)	M	R (2)	Q (1)
<u> </u>	c. Iodine Sampler	W	NA	NA	NA
	d. Particulate Sampler	W	NA	NA	NA
	e. Sample Flow-Rate Measuring Device (Ch 15)	S	NA	R	Q
2.	Standby Gas Treatment System Exhaust PRM 0RIX-PR003/4				
	a. High-Rang Noble Gas Activity Monitor (Ch 9)	S (3)	NA	R (2)	Q (1)
	b. Low-Range Noble Gas Activity Monitor (Ch 6)	S (3)	М	R (2)	Q (1)
	c. lodine Sampler	W	NA	NA	NA
	d. Particulate Sampler	W	NA	NA	NA
	e. Sample Flow-Rate Measuring Device (Ch 15)	S	NA	R	Q
3.	Station HVAC Exhaust AXM 0R1X-PR012				
	A. High-Range Noble Gas Activity Monitor (Ch 3)	S (3)	М	R (2)	NA
	b. Intermediate-Range Noble Gas Activity Monitor (Ch 4)	S (3)	М	R (2)	NA
	c. Sample Flow-Rate Measuring Device 0FI-PR012B	*	NA	R	NA
4.	Standby Gas Treatment System Exhaust AXM 0RIX-PR008				
	A. High-Range Noble Gas Activity Monitor (Ch 3)	S (3)	М	R (2)	NA
	 Intermediate-Range Noble Gas Activity Monitor (Ch 4) 	S (3)	M	R (2)	NA
	c. Sample Flow-Rate Measuring Device 0FI-PR008B	*	NA	R	NA
	d. Automatic Operation ⁽⁴⁾	NA	NA_	NA	NA
5.	Station HVAC Effluent System Flow-Rate Measuring Device 0UIX-PR051, Ch 6	S	NA	R	Q
6.	SGTS Effluent System Flow-Rate Measuring Device 0UIX-PR051, Ch 1	S	NA	R	Q
7.	Inservice Calibrations on Station HVAC Exhaust and Standby Gas Treatment System Exhaust PRMs	NA	NA	A (a, b)	NA

Shiftly when in operation with the pump running.

TABLE 4.2-2 RADIOACTIVE GASEOUS EFFLUENT MONITORING INSTRUMENTATION SURVEILLANCE REQUIREMENTS Page 2 of 2

TABLE NOTATION

- a. Per Regulatory Guide 1.21, compare the PRM readings with grab sample results for the noble gas and particulate/iodine channels. Modify the channel calibrations as necessary to ensure monitor readings are related to the concentration or release rates of nuclides in the monitored path.
- b. Not applicable if the activity in the sample stream is not high enough to provide a statistically relevant comparison.
- (1) The CHANNEL FUNCTIONAL TEST shall also demonstrate that the MCR ARPR LAN responds with annunciation and event display to each of the following conditions:
 - 1. Instrument indicates measured levels above the alarm (HIGH) setpoint.
 - 2. Detector failure (LOW FAIL, HI FAIL).
 - 3. Sample flow failure (EXTERNAL FAIL).
 - 4. Instrument not set in normal operate mode (CALIBRATE, MAINTENANCE, or STANDBY).
- (2) The initial CHANNEL CALIBRATION shall be performed using one or more of the reference standards certified by the National Institute of Standards and Technology (NIST) or using standards that have been obtained from suppliers that participate in measurement assurance activities with NIST. These standards shall permit calibrating the system over its intended range of energy and measurement range. Subsequent CHANNEL CALIBRATION shall be performed using the initial radioactive standards or other standards of equivalent quality or radioactive sources that have been related to the initial calibration.
- (3) The CHANNEL CHECK performed from the MCR ARPR LAN also verified communication.
- (4) Verify the SGTS AXM automatically starts upon initiation of DIV I SGTS and remains in service following shutdown of DIV I SGTS. Periodicity = 24 months.

- 3/4.3 <u>LIQUID RADWASTE EFFLUENTS</u>
- 3/4.3.1 LIQUID EFFLUENT CONCENTRATION
- 3.3.1 CONTROLS
- 3.3.1.1 The effluent concentration limit (ECL) of radioactive material released in liquid effluent to UNRESTRICTED AREAS (see FIGURE 1-1) shall be limited to:
 - a. 10 times the concentrations specified in 10CFR20, Appendix B, Table 2, Column 2 for radionuclides other than dissolved or entrained noble gases; and
 - b. 2 x 10⁻⁴ μCi/ml total activity concentration for all dissolved or entrained noble gases.

APPLICABILITY:

During all releases via this pathway.

ACTIONS

CONDITION	REQUIRED ACTION	COMPLETION TIME
A. Concentration of radioactive material released in liquid effluents to UNRESTRICTED AREAS exceeding limits.	A.1 Restore the concentration to within limits.	Immediately

4.3.1 SURVEILLANCE REQUIREMENTS

SURVEILLANCE	FREQUENCY
4.3.1.1 Obtain samples of radioactive liquid wastes and analyze per TABLE 4.3.1-1.	Per TABLE 4.3.1-1
4.3.1.2 Evaluate analysis results to ensure concentrations are within the limits of 3.3.1.1 using the calculational methods of the ODCM.	Per TABLE 4.3.1-1

TABLE 4.3.1-1 RADIOACTIVE LIQUID WASTE SAMPLING AND ANALYSIS PROGRAM Page 1 of 2

LIQUID RELEASE TYPE	SAMPLING FREQUENCY	MINIMUM ANALYSIS FREQUENCY	TYPE OF ACTIVITY ANALYSIS	LOWER LIMIT OF DETECTION (LLD) ^(a) (µCi/ml)
A. Batch Waste	P, Each Batch	P, Each Batch	Principal Gamma Emitters ^(c)	≤5x10 ⁻⁷
Release Tanks ^(b)	, ,	, <u></u>	l-131	≤1x10 ⁻⁶
	P One Batch/M	M	Dissolved & Entrained Gases (Gamma Emitters) ^(e)	≤1x10 ⁻⁵
		O	H-3	≤1x10 ⁻⁵
	P, Each Batch	Composite (d)	Fe-55	≤1x10 ⁻⁶
			Sr-89, Sr-90	≤5x10 ⁻⁸
			Gross Alpha	≤1x10 ⁻⁷

NOTE: To comply with the above requirements, setpoints will be calculated to assure that Seal Well concentrations do not exceed CONTROL 3.3.1.

TABLE NOTATION

a. The LLD is defined, for purposes of this surveillance, as the smallest concentration of radioactive material in a sample that will yield a net count above system background that will be detected with 95% probability with 5% probability of falsely concluding that a blank observation represents a "real" signal.

For a particular measurement system (which may include radiochemical separation):

$$LLD = \frac{4.66S_b}{[E \cdot V \cdot 2.22x10^6 \cdot Y \cdot \exp^{(-\lambda \Delta t)}]}$$

Where: LLD is the "a priori" lower limit of detection as defined above (as microcurie per unit mass or volume),

S_b is the standard deviation of the background counting rate or of the counting rate of a blank sample as appropriate (as counts per minute),

E is the counting efficiency (as counts per disintegration),

V is the sample size (in units of mass or volume),

2.22 x 10⁶ is the number of disintegrations per minute per microcurie,

Y is the fractional radiochemical yield (when applicable),

 λ is the radioactive decay constant for the particular radionuclide (sec⁻¹), and

 Δt is the elapsed time between midpoint of sample collection and the midpoint of the counting interval.

Typical values of E, V, Y and Δt should be used in the calculation.

TABLE 4.3.1-1 RADIOACTIVE LIQUID WASTE SAMPLING AND ANALYSIS PROGRAM Page 2 of 2

TABLE NOTATION (Continued)

It should be recognized that the LLD is defined as an <u>a priori</u> (before the fact) limit representing the capability of a measurement system and not as an <u>a posteriori</u> (after the fact) limit for a particular measurement.

- b. A batch release is the discharge of liquid wastes of a discrete volume. Prior to sampling for analyses, the tank is isolated from all inputs and recirculated a minimum of two tank volumes at which time a sample is obtained for isotopic analysis.
- c. The principal gamma emitters are: Mn-54, Fe-59, Co-58, Co-60, Zn-65, Mo-99, Cs-134, Cs-137, and Ce-141. Ce-144 shall also be measured, but with an LLD of ≤5.00E-06 μCi/ml. All identified radionuclides shall be reported in the Radioactive Effluent Release Report pursuant to Technical Specification 5.6.3 in a format outlined in Regulatory Guide 1.21, Appendix B, Revision 1, June 1974.
- d. A composite sample is one in which the quantity of liquid sampled is proportional to the quantity of liquid waste discharged and in which the method of sampling employed results in a specimen that is representative of the liquids released.
- e. Dissolved and Entrained gases are: Xe-133, Xe-135, Xe-138, Kr-85m, Kr-87, and Kr-88.

3/4.3.2 DOSE FROM LIQUID EFFLUENTS

3.3.2 CONTROLS

- 3.3.2.1 The dose or dose commitment to a MEMBER OF THE PUBLIC from radioactive materials in liquid effluents released to UNRESTRICTED AREAS (see FIGURE 1-1) shall be limited to:
 - a. \leq 1.5 mrem to the total body and \leq 5 mrem to any organ during any calendar quarter; and
 - b. \leq 3.0 mrem to the total body and \leq 10 mrem to any organ during any calendar year, and

APPLICABILITY:

At all times.

ACTIONS

	110110		
	CONDITION	REQUIRED ACTION	COMPLETION TIME
A.	Calculated dose from the release of radioactive materials in liquid effluents exceeds any limits of 3.3.2.1.	A.1 Submit a Special Report to the NRC Regional Office Regional Administrator that identifies causes for exceeding limits, defines corrective actions that have been taken to reduce the releases and the proposed corrective actions to be taken to assure that subsequent releases will be in compliance with the limits.	30 days

4.3.2 SURVEILLANCE REQUIREMENTS

	SURVEILLANCE REQUIREMENT	FREQUENCY
4.3.2.1	Determine cumulative dose contributions from liquid effluents for the current calendar quarter and current calendar year in accordance with the methodology and parameters described in the ODCM.	31 days

- 3/4.3.3 LIQUID RADWASTE TREATMENT SYSTEMS
- 3.3.3 CONTROLS
- 3.3.3.1 The Liquid Radwaste Treatment System shall:
 - a. Be FUNCTIONAL.
 - b. Be used (appropriate system portions) to reduce the radioactive materials in liquid wastes prior to their discharge when the projected doses due to the liquid effluents to UNRESTRICTED AREAS (see FIGURE 1-1) would exceed 0.06 mrem to the total body or 0.2 mrem to any organ in a 31-day period.

APPLICABILITY:

At all times.

ACTIONS

	CONDITION	REQUIRED ACTION	COMPLETION TIME
A.	Liquid waste is being discharged without treatment, in excess of the limits of 3.3.3.1, and any portion of the liquid radwaste treatment system not in operation	A.1 Submit a Special Report to the NRC Regional Office Regional Administrator that includes an explanation of why liquid radwaste was being discharged without treatment, non-functional equipment or subsystem identification and reason, action(s) taken to restore the non-functional equipment to FUNCTIONAL status, and a summary description of the action(s) taken to prevent recurrence.	30 days

4.3.3 SURVEILLANCE REQUIREMENTS

	SURVEILLANCE REQUIREMENT	FREQUENCY
4.3.3.1	Determine projected doses due to liquid releases to UNRESTRICTED AREAS in accordance with the methodology and parameters described in the ODCM.	31 days
4.3.3.2	Demonstrate Liquid Radwaste Treatment System FUNCTIONALITY by meeting the requirements of Controls 3.3.1 and 3.3.2	N/A

3/4.4 RADIOACTIVE GASEOUS EFFLUENTS

3/4.4.1 GASEOUS EFFLUENT DOSE RATES

3.4.1 CONTROLS

- 3.4.1.1 The dose rate due to radioactive materials released in gaseous effluents from the site to areas at and beyond the SITE BOUNDARY (see FIGURE 1-1) shall be limited to the following:
 - a. For noble gases, \leq 500 mrem/year to the total body and \leq 3000 mrem/year to the skin; and
 - b. For iodine-131, iodine-133, tritium, and all radionuclides in particulate form with half-lives > 8 days, ≤ 1500 mrem/year to any organ.

APPLICABILITY:

At all times.

ACTIONS

CONDITION	F	REQUIRED ACTION	COMPLETION TIME
A. Dose rates exceeding any limits of 3.4.1.1.	A.1	Restore the release rate to within the limits.	Immediately

4.4.1 SURVEILLANCE REQUIREMENTS

	<u> </u>	
	SURVEILLANCE REQUIREMENT	FREQUENCY
4.4.1.1	Determine the dose rate due to noble gases in gaseous effluents is within the limits of 3.4.1.1.a in accordance with the methodology and parameters of the ODCM by obtaining and analyzing representative samples.	In accordance with sampling and analysis program specified in TABLE 4.4.1-1
4.4.1.2	Determine the dose rate due to iodine-131, iodine-133, tritium, and all radionuclides in particulate form with half-lives > 8 days in gaseous effluents is within the limits of 3.4.1.1.b in accordance with the methods and procedures of the ODCM by obtaining representative samples and performing analysis.	In accordance with sampling and analysis program specified in TABLE 4.4.1-1

TABLE 4.4.1-1
RADIOACTIVE GASEOUS WASTE SAMPLING AND ANALYSIS PROGRAM
Page 1 of 3

	Gaseous Release Type	Sampling Frequency	Analysis Frequency	Type of Activity Analysis	Lower Limit of Detection LLD ^a (μCi/cc)
A.	Station HVAC Exhaust				· · · · · · · · · · · · · · · · · · ·
	Noble Gas and Tritium	W ² Grab - upon	2	Principal Gamma Emitters ¹	≤1.00E-04
	Release	initiation of flow without delay in a controlled manner	W ²	H-3	≤1.00E-06
		3	4	I-131	≤1.00E-12
	2. Iodines Release	Continuous ³	W ⁴	I-133	≤1.00E-10
	3. Particulates Release	Continuous ³	W ⁴	Principal Gamma Emitters ¹	≤1.00E-11
			M Composite	Gross Alpha Activity	≤1.00E-11
			Q Composite	Sr-89, Sr-90 Activity	≤1.00E-11
В.	Standby Gas Treatment Sys	stem Exhaust, when flo	ow exists		
	Noble Gas and Tritium	Each Release Grab - upon		Principal Gamma Emitters ¹	≤1.00E-04
	Release	initiation of flow without delay in a controlled manner.	Each Release	H-3	≤1.00E-06
	2. Iodines Release	Continuous ³ when		I-131	≤1.00E-12
		VG system flow exists	W ⁴	I-133	≤1.00E-10
	3. Particulates Release	Continuous ³ when VG system flow exists	W⁴	Principal Gamma Emitters ¹	≤1.00E-11
			M Composite	Gross Alpha Activity	≤1.00E-11
			Q Composite	Sr-89, Sr-90 Activity	≤1.00E-11
С	Drywell Purge and High Vol	ume Containment Ven	ntilation, modes 4	and 5 only ^{5,6}	
	Noble Gas and Tritium Release	Grab - upon initiation of flow	Each Release	Principal Gamma Emitters ¹	≤1.00E-04
		without delay in a controlled manner		H-3	≤1.00E-06
D.	Mechanical Vacuum Pump	5,6			
	Noble Gas and Tritium Release	Grab - upon initiation of flow without delay in a	Each Release	Principal Gamma Emitters ¹	≤1.00E-04
		controlled manner	1	H-3	≤1.00E-06

TABLE 4.4.1-1 RADIOACTIVE GASEOUS WASTE SAMPLING AND ANALYSIS PROGRAM Page 2 of 3

TABLE NOTATION

a. The LLD is defined, for purposes of these specifications, as the smallest concentration of radioactive material in a sample that will yield a net count, above system background, that will be detected with 95% probability with only 5% probability of falsely concluding that a blank observation represents a "real" signal.

For a particular measurement system, which may include radiochemical separation:

$$LLD = \frac{4.66S_b}{[E \cdot V \cdot 2.22x10^6 \cdot Y \cdot \exp^{(-\lambda \Delta t)}]}$$

Where: LLD is the "a priori" lower limit of detection as defined above, as microcuries per unit mass or volume.

S_b is the standard deviation of the background counting rate or of the counting rate of a

blank sample as appropriate, as counts per minute, $s_b = \sqrt{\frac{R_{bkg}}{t}}$

R_{bkg} = background count rate

t = the background count time

E is the counting efficiency, as counts per disintegration,

V is the sample size in units of mass or volume.

2.22E06 is the number of disintegrations per minute per microcurie,

Y is the fractional radiochemical yield, when applicable,

 λ is the radioactive decay constant for the particular radionuclide (sec⁻¹) and

 Δt for plant effluents is the elapsed time between the midpoint of sample collection and the midpoint of the counting interval (sec).

Typical values of E, V, Y, and Δt should be used in the calculation.

It should be recognized that the LLD is defined as an <u>a priori</u> (before the fact) limit representing the capability of a measurement system and not as an <u>a posteriori</u> (after the fact) limit for a particular measurement.

TABLE 4.4.1-1 RADIOACTIVE GASEOUS WASTE SAMPLING AND ANALYSIS PROGRAM Page 3 of 3

TABLE NOTATION

- 1. The principal gamma emitters are: Kr-87, Kr-88, Xe-133, Xe-133m, Xe-135, and Xe-138 in noble gas releases and Mn-54, Fe-59, Co-58, Co-60, Zn-65, Mo-99, I-131, Cs-134, Cs-137, Ce-141 and Ce-144 in iodine and particulate releases. Other gamma peaks that are identifiable, together with those of the above nuclides, shall be analyzed and reported in the Radioactive Effluent Release Report pursuant to Technical Specification 5.6.3 in the format outlined in Regulatory Guide 1.21, Appendix B, Revision 1, June 1974.
- 2. Sampling and analysis shall also be performed without delay in a controlled manner following shutdown, startup, or a THERMAL POWER change exceeding 15% of RATED THERMAL POWER within a 1-hour period.
- 3. The ratio of the sample flow rate to the sampled stream flow rate shall be known for the time period covered by each dose or dose rate calculation made in accordance with Section 3/4.4.
- 4. Samples shall be changed at least once per 7 days and analysis shall be completed within 48 hours after changing, or after removal from sampler. Sampling shall also be performed at least once per 24 hours for at least 7 days following each shutdown, startup, or THERMAL POWER change exceeding 15% of RATED THERMAL POWER in 1-hour period and analyses shall be completed within 48 hours of changing. When samples collected for 24 hours or less are analyzed, the corresponding LLDs may be increased by a factor of 10. Twenty-four (24) hour sampling requirements do apply if: (1) analysis shows that the DOSE EQUIVALENT I-131 concentration in the primary coolant has increased more than a factor of 3, and (2) the noble gas monitor on the applicable PRM (HVAC or SGTS) shows that effluent activity has increased more than a factor of 3.
- 5. Samples are taken from the in-service HVAC PRM.
- 6. Iodines and Particulates released from these discharges are accounted for in the weekly samples taken in accordance with items A2 and A3 in TABLE 4.4.1-1.

3/4.4.2 DOSE FROM NOBLE GASES

3.4.2 CONTROLS

- 3.4.2.1 The air-dose due to noble gases released in gaseous effluents, from each reactor unit, to areas at and beyond the SITE BOUNDARY (see FIGURE 1-1) shall be limited to the following:
 - a. For gamma radiation, ≤ 5 mrad during any calendar quarter,
 - b. For beta radiation, \leq 10 mrad during any calendar quarter;
 - c. For gamma radiation, ≤ 10 mrad during any calendar year; and
 - d. For beta radiation, ≤ 20 mrad during any calendar year.

APPLICABILITY:

At all times.

ACTIONS

	TIONS			
	CONDITION	÷	REQUIRED ACTION	COMPLETION TIME
A	Calculated air dose from radioactive noble gases in gaseous effluents exceeding any of the limits of 3.4.2.1	A.1	Submit a Special Report to the NRC Regional Office Regional Administrator that identifies causes for exceeding limits, defines corrective actions that have been taken to reduce the releases, and proposed corrective actions to be taken to assure that subsequent releases will be in compliance with the limits.	30 days

4.4.2 SURVEILLANCE REQUIREMENTS

	SURVEILLANCE REQUIREMENT	FREQUENCY
4.4.2.1	Determine cumulative dose contributions for noble gases for the current calendar quarter and current calendar year in accordance with the methodology and parameters described in the ODCM.	31 days

- 3/4.4.3 DOSE FROM IODINE -131, IODINE -133, TRITIUM, AND RADIOACTIVE MATERIALS IN PARTICULATE FORM
- 3.4.3 CONTROLS
- 3.4.3.1 The dose to a MEMBER OF THE PUBLIC from iodine-131, iodine-133, tritium and all radionuclides in particulate form with half-lives > 8 days in gaseous effluents released to areas at and beyond the SITE BOUNDARY (FIGURE 1-1) shall be limited to the following:
 - a. \leq 7.5 mrem to any organ during any calendar quarter; and
 - b. \leq 15 mrem to any organ during any calendar year.

APPLICABILITY:

At all times.

ACTIONS

	· · · · · · · · · · · · · · · · · · ·			
	CONDITION		REQUIRED ACTION	COMPLETION TIME
A.	Calculated dose from the release of iodine-131, iodine-133, tritium and radionuclides in particulate form, with half-lives > 8 days in gaseous effluents exceeding any of the limits of 3.4.3.1	A.1	Submit a Special Report to the NRC Regional Office Regional Administrator that identifies causes for exceeding limits, defines corrective actions that have been taken to reduce the releases, and proposed corrective actions to assure that subsequent releases will be in compliance with the limits.	30 days

4.4.3 SURVEILLANCE REQUIREMENTS

	SURVEILLANCE REQUIREMENT	FREQUENCY
4.4.3.1	Determine cumulative dose contributions for the current calendar quarter and calendar year for iodine-131, iodine-133, tritium, and radionuclides in particulate form with half-lives greater than 8 days in accordance with the methodology and parameters in the ODCM.	31 days

3/4.4.4 GASEOUS RADWASTE (OFFGAS) TREATMENT SYSTEM

3.4.4 CONTROLS

3.4.4.1 The GASEOUS RADWASTE (Offgas) TREATMENT SYSTEM shall be in operation.

APPLICABILITY:

Whenever the main condenser steam jet air ejector (SJAE) system is in operation.

ACTIONS

7.0110110				
CONDITION	REQUIRED ACTION	COMPLETION TIME		
A. Gaseous radwaste from the main condenser air ejector system being discharged without treatment for more than 7 days.	A.1 Submit a Special Report to the NRC Regional Office Regional Administrator that includes non-functional equipment or subsystem identification and non-functionality reason, actions taken to restore the non-functional equipment to FUNCTIONAL status, and summary description of actions taken to prevent a recurrence.	30 days		

4.4.4 SURVEILLANCE REQUIREMENTS

	SURVEILLANCE REQUIREMENT	FREQUENCY
	NOTE	
mode, the Post-Tre account noble gameasure	acing the Offgas Treatment System in the charcoal bypass to alarm setpoints for the Station HVAC Exhaust and the atment Offgas radiation monitors may be calculated to for the increased fractions of short-lived noble gases. The is release fractions shall be based either on actual dividues or on design basis noble gas concentration (30-minute delay) in the primary coolant offgas.	
4.4.4.1	Verify the GASEOUS RADWASTE (Offgas) TREATMENT SYSTEM is in operation when the main condenser air ejector system is in use.	12 hours

3/4.4.5 VENTILATION EXHAUST TREATMENT SYSTEM

3.4.5 CONTROLS

- 3.4.5.1 The appropriate portions of the VENTILATION EXHAUST TREATMENT SYSTEM (VETS) shall:
 - a. Be FUNCTIONAL
 - b. Be used to reduce the radioactive materials in gaseous waste prior to their discharge when the projected doses due to gaseous effluent releases at and beyond the SITE BOUNDARY (see FIGURE 1-1) would exceed 0.3 mrem to any organ in a 31-day period.

APPLICABILITY: At all times, other than when the VETS is undergoing routine maintenance.

ACTIONS

	CONDITION		REQUIRED ACTION	COMPLETION TIME	
A.	Gaseous waste being discharged without treatment and in excess of the limit of 3.4.5.1.	A.1	Submit a Special Report to the NRC Regional Office Regional Administrator that includes an explanation of why gaseous radwaste was being discharged without treatment, non-functional equipment or subsystem identification and non-functionality reason, actions taken to restore the non-functional equipment to FUNCTIONAL status, and summary description of actions taken to prevent a recurrence.	30 days	

4.4.5 SURVEILLANCE REQUIREMENTS

	SURVEILLANCE REQUIREMENT	FREQUENCY
4.4.5.1	Determine projected doses due to gaseous releases to UNRESTRICTED AREAS in accordance with the ODCM methodology when the VETS is not in use.	31 days
4.4.5.2	Demonstrate the Ventilation Exhaust Treatment System FUNCTIONALITY by meeting the requirements of Controls 3.4.1, 3.4.2, and 3.4.3.	N/A

- 3/4.5 TOTAL DOSE
- 3.5 CONTROLS Total Dose
- 3.5.1 The annual (calendar year) dose or dose commitment to any MEMBER OF THE PUBLIC due to releases of radioactivity, radiation from uranium fuel cycle, and ISFSI sources shall be limited to
 - a. \leq 25 mrem to the total body;
 - b. \leq 75 mrem to the thyroid, or
 - c. \leq 25 mrem to any other organ.

APPLICABILITY: At all times.

ACTIONS

ACTIONS		
CONDITION	REQUIRED ACTION	COMPLETION TIME
A. Calculated doses from the release of radioactive materials in liquid or gaseous effluents exceeding twice the limits of 3.3.2.1, 3.4.2.1, or 3.4.3.1.	A.1 Determine if the limits of 3.5 have been exceeded via calculation, including direct radiation contributions from the reactor unit and outside storage tanks.	
B. Dose limits of 3.5.1 items a, b or c has been exceeded.	B.1 Submit a Special Report to the NRC Regional Office Regional Administrator, as defined in 10CFR20.2203(4) that defines the corrective action to be taken to reduce subsequent releases to prevent recurrence of exceeding the limits and includes the schedule for achieving conformance with the limits, estimates of each individual's dose, the levels of radiation and concentrations of radioactiv material involved, the cause of the elevated exposures, dose rates, or concentration ALARA constraints, general applicable environmental standards, and associated license conditions.	e e e

4.5.1 SURVEILLANCE REQUIREMENTS

	SURVEILLANCE REQUIREMENT	FREQUENCY
4.5.1.1	Determine cumulative dose contributions from liquid and gaseous effluents in accordance with the methodology and parameters described or specified in the ODCM (see note below)	Under conditions as specified in 3.5.1 ACTIONS A or B
	Determine cumulative dose contributions from direct radiation from the reactor, from radwaste storage tanks, and ISFSI in accordance with the methodology and parameters described or specified in the ODCM (see note below).	Under conditions as specified in 3.5.1 ACTIONS A or B.

NOTE: The total body and organ doses resulting from liquid effluents will be summed with the doses resulting from gaseous effluents (including non-noble gases) and the doses to the maximum exposed individual from other operations of the uranium fuel cycle. The effluent doses will be based upon releases from CPS during the previous three quarters and from the quarter in which the 3.5.1 Control requirement was exceeded.

3/4.6 RADIOLOGICAL ENVIRONMENTAL MONITORING PROGRAM

3.6 CONTROLS

3.6.1 The Radiological Environmental Monitoring Program (REMP) shall be conducted as specified in Table 4.6-1.

APPLICABILITY: At all times.

ACTIONS

CONDITION		REQUIRED ACTION	COMPLETION TIME
REMP not being conducted as specified in Table 4.6-1.	A.1	Prepare and submit to the NRC, in the Annual Radiological Environmental Operating Report required by Technical Specification 5.6.2, a description of the reasons for not conducting the program as required and the plans for preventing a recurrence.	Submittal of next Annual Radiological Environmental Operating Report

CONDITION		REQUIRED ACTION	COMPLETION TIME
B. Level of radioactivity environmental samp medium exceeds the reporting levels of T. 4.6-2 when average any calendar quarte OR More than one radionuclide in TAB 2 is detected in the sampling medium, AND C₁/RL₁ + C₂/RL₂ + ≥ 1 Where: C = concentration RL = reporting level OR Radionuclides other those in Table 4.6-2 detected, AND The potential annual to a MEMBER OF TPUBLIC is greater the equal to the calenda limits of 3.3.2, 3.4.2, 3.4.3 AND Is the result of plant effluents.	ling ABLE dover LE 4.6- O than are dose HE an or year or	Submit a Special Report to the NRC Regional Office Regional Administrator that identifies the cause(s) for exceeding the limits and defines the corrective actions to be taken to reduce radioactive effluents so that the potential annual dose to a MEMBER OF THE PUBLIC is less than the calendar year reporting level of 3.3.2, 3.4.2, or 3.4.3. The methodology and parameters used to estimate the potential annual dose to a MEMBER OF THE PUBLIC shall be indicated in this report.	Within 30 days

	CONDITION		REQUIRED ACTION	COMPLETION TIME
C.	Level of radioactivity in an environmental sampling medium exceeds the reporting levels of TABLE 4.6-2 when averaged over any calendar quarter.	C.1	Describe the condition in the Annual Radiological Environmental Operation Report.	As part of the next Annual Radiological Environmental Operating Report.
	<u>OR</u>			
	More than one radionuclide in TABLE 4.6-2 is detected in the sampling medium,			
	AND			
	$\frac{C_1}{RL_1} + \frac{C_2}{RL_2} + \dots \ge 1.0$:
	where; C = concentration RL = reporting level.			
	<u>OR</u>		•	
	Radionuclides other than those in Table 4.6-2 are detected,			
	<u>AND</u>			
	The potential annual dose to a MEMBER OF THE PUBLIC is greater than or equal to the calendar year limits of 3.3.2, 3.4.2, or 3.4.3			
	AND			
	Is NOT the result of plant effluents.			

CONDITION	REQUIRED ACTION	COMPLETION TIME
D. Milk or fresh, leafy vegetation samples from one or more of the sample locations required by Table 4.6-1	D.1 Identify locations for obtaining replacement samples and add them to the REMP. AND	30 days
unavailable.	D.2 Delete the specific locations from which samples were unavailable from the REMP.	30 days
	AND	
	D.3 Pursuant to Technical Specification 5.5.1, identify the cause of the sample unavailability, identify the new location(s) for obtaining samples, and include revised figures and tables for the ODCM reflecting the new location(s) in the next Annual Radiological Environmental Operating Report.	As part of the next Annual Radiological Environmental Operating Report

4.6 SURVEILLANCE REQUIREMENTS

SURVEILLANCE REQUIREMENT	FREQUENCY
4.6.1 Collect REMP samples pursuant to Table 4.6-1 from the specific locations given in Table 4.6-1 and ODCM Figures 6-1 through 6-4 and analyze per Table 4.6-1 to the detection capabilities required by Table 4.6-3.	In accordance Table 4.6-1

TABLE 4.6-1 RADIOLOGICAL ENVIRONMENTAL MONITORING PROGRAM Page 1 of 10

EXPOSURE PATHWAY AND/OR SAMPLE	NUMBER OF REPRESENTATIVE SAMPLES AND SAMPLE LOCATIONS ^a			SAMPLING AND COLLECTION FREQUENCY	TYPE AND FREQUENCY OF ANALYSIS
1. DIRECT RADIATION ^b	40 routine monitoring stations either with two or more dosimeters or with one instrument for measuring and recording dose rate continuously, placed as follows:			Quarterly	Gamma dose quarterly
	(1) an inner ring of stations, one in each meteorological sector in the general area of the SITE BOUNDARY;				
			DISTANCE from		
	SECTOR	CODE	station (miles)		
	N	CL-36	0.6		
	NNE	CL-5	0.7		
	NE	CL-22	0.6		
	ENE	CL-23	0.5		
	E	CL-24	0.5		
•	ESE	CL-42	2.8		
	SE	CL-43	2.8		
	SSE	CL-44	2.3		
	S	CL-45	2.8		
	SSW	CL-46	2.8		
	SW	CL-47	3.3		
	WSW	CL-48	2.3		
	W	CL-1	1.8		
	WNW	CL-34	0.8		
	NW	CL-35	0.7		
	NNW	CL-63	1.3		

TABLE 4.6-1 RADIOLOGICAL ENVIRONMENTAL MONITORING PROGRAM Page 2 of 10

EXPOSURE PATHWAY AND/OR SAMPLE	NUMBER OF REPRESENTATIVE SAMPLES AND SAMPLE LOCATIONS ^a	SAMPLING AND COLLECTION FREQUENCY	TYPE AND FREQUENCY OF ANALYSIS
1. DIRECT RADIATION ^b (continued)	(2) an outer ring of stations, one in each meteorological sector in the 6 to 8 km (3.7 miles to 5.0 miles) range from the site;		

		DISTANCE from station
SECTOR	CODE	(miles)
N	CL-76	4.6
NNE	CL-77	4.5
NE	CL-78	4.8
ENE	CL-79	4.5
E	CL-53	4.3
ESE	CL-54	4.6
SE	CL-55	4.1
SSE	CL-56	4.1
S	CL-57	4.6
SSW	CL-58	4.3
SW	CL-60	4.5
WSW	CL-61	4.5
W	CL-80	4.1
WNW	CL-81	4.5
NW	CL-51	4.4
NNW	CL-52	4.3

TABLE 4.6-1 RADIOLOGICAL ENVIRONMENTAL MONITORING PROGRAM Page 3 of 10

EXPOSURE PATHWAY AND/OR SAMPLE	NUMBER OF REPRESENTATIVE SAMPLE LOCATIONS ^a	SAMPLES AND SAMPLING AND COLLECTION FREQUENCY	TYPE AND FREQUENCY OF ANALYSIS
1. DIRECT RADIATION ^b (continued)	(3) the balance of the stations special interest areas succenters, nearby residence 1 or 2 areas to serve as c	n as population s, schools, and in	

SECTOR	CODE	DISTANCE from station (miles)
N	CL-37	3.4
N	CL-75	0.9
ENE	CL-65	2.6
E _	CL-41	2.4
S (control)	CL-11	16
W	CL-49	3.5
W	CL-74	1.9
WNW	CL-64	2.1

TABLE 4.6-1 RADIOLOGICAL ENVIRONMENTAL MONITORING PROGRAM Page 4 of 10

EXPOSURE PATHWAY AND/OR SAMPLE	NUMBER OF REPRESENTATIVE SAMPLES AND SAMPLE LOCATIONS ^a	SAMPLING AND COLLECTION FREQUENCY	TYPE AND FREQUENCY OF ANALYSIS
2. AIRBORNE			
Radioiodine and Particulates	Samples from 5 locations: a. 3 samples from close to the 3 SITE BOUNDARY locations in different sectors of the highest calculated annual average ground-level D/Q.	Continuous sampler operations with sample collection weekly, or more frequently if required by dust loading.	Radioiodine Canister: I-131 analysis weekly. Particulate Sampler: Gross beta radioactivity analysis following filter change ^d ; Gamma isotopic analysis ^e of composite (by location) quarterly.

SECTOR	CODE	DISTANCE from station (miles)
NNE	CL-2	0.7
NE	CL-3	0.7
N	CL-15	0.9

	b. 1 sample from the vicinity of a community having		
	the highest calculated annual average ground-	1	
ľ	level D/Q.		

		DISTANCE from station
SECTOR	CODE	(miles)
E	CL-8	2.2

TABLE 4.6-1 RADIOLOGICAL ENVIRONMENTAL MONITORING PROGRAM Page 5 of 10

EXPOSURE PATHWAY AND/OR SAMPLE	NUMBER OF REPRESENTATIVE SAMPLES AND SAMPLE LOCATIONS ^a	SAMPLING AND COLLECTION FREQUENCY	TYPE AND FREQUENCY OF ANALYSIS
2. AIRBORNE			
(continued)	c. 1 sample from a control location, as for example 15-30 km (9.3 miles to 18.6 miles) distant and in		
	the least prevalent wind direction ^C .		

	_	DISTANCE from station
SECTOR	CODE	(miles)
S (control)	CL-11	16

3. WATERBORNE			
a. Surface	1 sample upstream 1 sample downstream	Composite sample over 1 month period ^g	Gamma isotopic analysis ^e monthly. Composite for tritium analysis quarterly.

SECTOR	CODE	DISTANCE from station (miles)
ENE (upstream)	CL-91	6.1
SE (downstream)	CL-90	0.4

TABLE 4.6-1 RADIOLOGICAL ENVIRONMENTAL MONITORING PROGRAM Page 6 of 10

EXPOSURE PATHWAY AND/OR SAMPLE	NUMBER O	F REPRESENTA SAMPLE LOCA	ATIVE SAMPLES AND ATIONS ^a		SAMPLING AND COLLECTION FREQUENCY	TYPE AND FREQUENCY OF ANALYSIS
3. WATERBORNE (continued)						
b. Ground	Samples from 1 or 2 sources, only if likely to be affected ^h .		d ^h . C	uarterly	Gamma isotopic ^e and tritium analysis quarterly.	
	SECTOF		DISTANCE from si (miles)	tation		
	ESE	CL-12 CL-7D	1.6* 2.3		_	
·				Vell loc	cated 1.0 mile S of plant on the	ne edge of the lake.
c. Drinking	1 sample of each of 1 to 3 of the nearest water supplies that could be affected by its discharge.*		perio	posite sample over 2-week od ⁹ when I-131 analysis is ormed, monthly composite rwise.	I-131 analysis on each composite when the dose calculated for the consumption of the water is greater than 1 mrem per year. Composite for gross beta and gamma isotopic analyses monthly. Composite for tritium analysis quarterly.	
	SECTOR WNW	CODE CL-14	DISTANCE from station (miles) within Service Building	-	· ·	
	1 sample from a	a control location	**			
	**No control loc	ation necessary				

TABLE 4.6-1 RADIOLOGICAL ENVIRONMENTAL MONITORING PROGRAM Page 7 of 10

NUMBER C	NUMBER OF REPRESENTATIVE SAMPLES AND SAMPLE LOCATIONS ^a		SAMPLING AND COLLECTION FREQUENCY	TYPE AND FREQUENCY OF ANALYSIS
			Semiannually	Gamma isotopic analysis ^e semiannually.
SECTOR SE	CODE CL-7B	DISTANCE from station (miles) 2.1		
Samples from milking animals in 3 locations within 5-km distance having the highest dose potential. If there are none, 1 sample from milking animals in each of 3 areas between 5 to 8 km distant where doses are calculated to be in greater than 1 mrem per year ^k .*			Semimonthly when animals are on pasture, monthly at other times	Gamma isotopic ^e and I-131 analysis semimonthly when animals are on pasture; monthly at other times.
	1 sample from potential recressions SECTOR SE Samples from km distance hare none, 1 samples between	1 sample from downstream potential recreational value. SECTOR CODE SE CL-7B Samples from milking anima km distance having the high are none, 1 sample from mil areas between 5 to 8 km distance	1 sample from downstream area with existing or potential recreational value. SECTOR CODE DISTANCE from station (miles)	SAMPLE LOCATIONS ^a COLLECTION FREQUENCY 1 sample from downstream area with existing or potential recreational value. SECTOR CODE DISTANCE from station (miles) SE CL-7B CL-7B 2.1 Semimonthly when animals are on pasture, monthly at other times are none, 1 sample from milking animals in each of 3 areas between 5 to 8 km distant where doses are

TABLE 4.6-1 RADIOLOGICAL ENVIRONMENTAL MONITORING PROGRAM Page 8 of 10

EXPOSURE PATHWAY AND/OR SAMPLE		REPRESEN SAMPLE LO	TATIVE SAMPLES AND CATIONS ^a	SAMPLING AND COLLECTION FREQUENCY	TYPE AND FREQUENCY OF ANALYSIS
4. INGESTION (continued)					
a. Milk (continued)		to 18.6 mile	ls at a control location, 15- s) distant and in the least		
	SECTOR	CODE	DISTANCE from station (miles)		
	WSW (control)	CL-116	. 14		
b. Fish and Invertebrates	1 sample each of 3 important species (such as bass, crappie, carp, or bluegill) in vicinity of plant discharge area.			Sample in season, or semiannually if they are not seasonal	Gamma isotopic analysis ^e on edible portions.
	SECTOR	CODE	DISTANCE from station (miles)		
	Е	CL-19	3.4	1	
	1 sample of same species in areas not influenced by plant discharge.				
	SECTOR	CODE	DISTANCE from station (miles)		
	S (control)	CL-105	50] .	

TABLE 4.6-1 RADIOLOGICAL ENVIRONMENTAL MONITORING PROGRAM Page 9 of 10

EXPOSURE PATHWAY AND/OR SAMPLE	NUMBER OF		NTATIVE SAMPLES AND OCATIONS ^a	SAMPLING AND COLLECTION FREQUENCY	TYPE AND FREQUENCY OF ANALYSIS
4. INGESTION (continued)					
c. Food Products	<u>.</u>	irrigated by	class of food products from water in which liquid plant ged.*	At time of harvest ^j	Gamma isotopic analysis ^e on edible portion.
			reek water for irrigation in Det f the land use survey.	Witt, Logan, Menard, or Cass Co	ounties. This information is
	(such as lettuce nearest each of	e, cabbage, two differer al average g	s of broad leaf vegetation and Swiss chard) grown nt offsite locations of highest round-level D/Q if milk	Monthly during growing season.	Gamma isotopic ^e and I-131 analysis.
	SECTOR	CODE	DISTANCE from station (miles)		
	NE	CL-115	0.7		
	N	CL-117	0.9		
	NNE	CL-118	0.7		
	grown 15-30 km	n (9.3 miles	nilar broad leaf vegetation to 18.6 miles) distant in the on ^(c) if milk sampling is not	Monthly during growing season	Gamma isotopic ^e and I-131
	SECTOR	CODE	DISTANCE from station (miles)		
	SSE (Control)	CL-114	12.5		

TABLE 4.6-1 RADIOLOGICAL ENVIRONMENTAL MONITORING PROGRAM Page 10 of 10

TABLE NOTATIONS

- a. Refer to NUREG-0133, "Preparation of Radiological Effluent Technical Specifications for Nuclear Power Plants," October 1978, and to Radiological Assessment Branch Technical Position, Revision 1, November 1979. Deviations are permitted from the required sampling schedule if specimens are unobtainable due to hazardous conditions, seasonal unavailability, malfunction of automatic sampling equipment and other legitimate reasons. If specimens are unobtainable due to sampling equipment malfunction, every effort shall be made to complete corrective action prior to the end of the next sampling period. All deviations from the sampling schedule shall be documented in the Annual Radiological Environmental Operating Report pursuant to Technical Specification 5.6.2. It is recognized that, at times, it may not be possible or practicable to continue to obtain samples of the media of choice at the most desired location or time. In these instances suitable alternative media and locations may be chosen for the particular pathway in question and appropriate substitutions made within 30 days in the radiological environmental monitoring program given in the ODCM. Pursuant to Technical Specification 5.5.1, identify the cause of the unavailability of samples for that pathway and identify the new location(s) for obtaining replacement samples in the next annual Radiological Environmental Operating Report and also include in the report a revised figure(s) and table for the ODCM reflecting the new location(s).
- b. One or more instruments, such as a pressurized ion chamber, for measuring and recording dose rate continuously may be used in place of, or in addition to, integrating dosimeters. For the purposes of this table, a dosimeter is considered one detection instrument; two or more detection instruments in a packet are considered as two or more dosimeters. Film badges shall not be used as dosimeters for measuring direct radiation. The 40 stations is not an absolute number. The number of direct radiation monitoring stations may be reduced according to geographical limitations; e.g., at an ocean site, some sectors will be over water so that the number of dosimeters may be reduced accordingly. The frequency of analysis or readout for dosimeter systems will depend upon the characteristics of the specific system used and should be selected to obtain optimum dose information with minimal fading.
- c. The purpose of this sample is to obtain background information. If it is not practical to establish control locations in accordance with the distance and wind direction criteria, other sites that provide valid background data may be substituted.
- d. Airborne particulate sample filters shall be analyzed for gross beta radioactivity 24 hours or more after sampling to allow for radon and thoron daughter decay. If gross beta activity in air particulate samples is greater than ten times the yearly mean of control samples, gamma isotopic analysis shall be performed on the individual samples.
- e. Gamma isotopic analysis means the identification and quantification of gamma-emitting radionuclides that may be attributable to the effluents from the facility.
- f. The "upstream sample" shall be taken at a distance beyond significant influence of the discharge. The "downstream" sample shall be taken in an area beyond but near the mixing zone. "Upstream" samples in an estuary must be taken far enough upstream to be beyond the plant influence.
- g. A composite sample is one in which the quantity (aliquot) cf liquid sampled is proportional to the quantity of flowing liquid (or time) and in which the method of sampling employed results in a specimen that is representative of the liquid flow. In this program composite sample aliquots shall be collected at time intervals that are very short (e.g., hourly) relative to the compositing period (e.g., monthly) in order to assure obtaining a representative sample.
- h. Groundwater samples shall be taken when this source is tapped for drinking or irrigation purposes in areas where the hydraulic gradient or recharge properties are suitable for contamination.
- i. The dose shall be calculated for the maximum organ and age group, using the methodology and parameters in the ODCM.
- j. If harvest occurs more than once a year, sampling shall be performed during each discrete harvest. If harvest occurs continuously, sampling shall be monthly. Attention shall be paid to including samples of tuberous and root food products.
- k. The dose shall be calculated for the maximum organ and age group, using the methodology and parameters in the ODCM.
- I. Where access to green leafy vegetables from private gardens is not possible, non-edible plants with similar leaf characteristics from the same vicinity may be substituted.

TABLE 4.6-2
REPORTING LEVELS FOR RADIOACTIVITY CONCENTRATIONS IN ENVIRONMENTAL SAMPLES

ANALYSIS	WATER (pCi/l)	AIRBORNE PARTICULATE OR GASES (pCi/m³)	FISH (pCi/kg, wet)	MILK (pCi/l)	FOOD PRODUCTS (pCi/kg, wet)
H-3	20,000*				-
Mn-54	1,000		30,000		
Fe-59	400		10,000		
Co-58	1,000		30,000		
Co-60	300		10,000		
Zn-65	300		20,000		
Zr-Nb-95	400***				
I-131	2**	0.9		3	100
Cs-134	30	10	1,000	60	1,000
Cs-137	50	20	2,000	70	2,000
Ba-La-140	200***			300	

^{*} For drinking water samples. This is 40CFR Part 141 value. If no drinking water pathway exists, a value of 30,000 pCi/l may be used.

^{**} If no drinking water pathway exists, a value of 20 pCi/l may be used.

^{***} Total for parent and daughter.

TABLE 4.6-3 DETECTION CAPABILITIES FOR ENVIRONMENTAL SAMPLE ANALYSIS^a LOWER LIMIT OF DETECTION (LLD)^{b,c} Page 1 of 2

ANALYSIS	WATER (pCi/l)	AIRBORNE PARTICULATE OR GAS (pCi/m³)	FISH (pCi/kg, wet)	MILK (pCi/l)	FOOD PRODUCTS (pCi/kg, wet)	SEDIMENT (pCi/kg, dry)
Gross beta	4	0.01				
H-3	2000*					
Mn-54	15		130			
Fe-59	30		260			
Co-58,60	15		130			
Zn-65	30		260			
Zr-95	30					
Nb-95	15					
I-131	1**	0.07		. 1	60	
Cs-134	15	0.05	130	15	60	150
Cs-137	18	0.06	150	18	80	180
Ba-140	60			60		
La-140	15			15		

^{*} If no drinking water pathway exists, a value of 3000 pCi/l may be used.

^{**} If no drinking water pathway exists, a value of 15 pCi/l may be used.

TABLE 4.6-3 DETECTION CAPABILITIES FOR ENVIRONMENTAL SAMPLE ANALYSIS^a LOWER LIMIT OF DETECTION (LLD)^{b,c} Page 2 of 2

TABLE NOTATIONS

- a. This list does not mean that only these nuclides are to be considered. Other peaks that are identifiable, together with those of the above nuclides, shall also be analyzed and reported in the Annual Radiological Environmental Operating Report pursuant to Technical Specification 5.6.2.
- b. Required detection capabilities for dosimeters used for environmental measurements shall be in accordance with the recommendations of Regulatory Guide 4.13, Rev. 1, July 1977.
- c. The LLD is defined, for purposes of these specifications, as the smallest concentration of radioactive material in a sample that will yield a net count, above system background, that will be detected with 95% probability with only 5% probability of falsely concluding that a blank observation represents a "real" signal.

For a particular measurement system, which may include radiochemical separation:

$$LLD = \frac{4.66S_b}{E \cdot V \cdot 2.22 \cdot Y \cdot e^{(-\lambda \Delta t)}}$$

Where: LLD is the "a priori' lower limit of detection as defined above, as picocuries per unit mass or volume,

Sb is the standard deviation of the background counting rate or of the counting rate of a blank sample as appropriate, as counts per minute,

E if the counting efficiency, as counts per disintegration,

V is the sample size in units of mass or volume,

2.22 is the number of disintegrations per minute per picocurie,

Y is the fractional radiochemical yield, when applicable,

λ is the radioactive decay constant for the part4icular radionuclide (sec⁻¹), and

 Δt for environmental samples is the elapsed time between sample collection, or end of the sample collection period, and time of counting (sec).

Typical values of E, V, Y, and Δt should be used in the calculation.

It should be recognized that the LLD is defined as an a priori (before the fact) limit representing the capability of a measurement system and not as an a posteriori (after the fact) limit for a particular measurement. Analyses shall be performed in such a manner that the stated LLDs will be achieved under routine conditions. Occasionally background fluctuations, unavoidable small sample sizes, the presence of interfering nuclides, or other uncontrollable circumstances may render these LLDs unachievable. In such cases, the contributing factors shall be identified and described in the Annual Radiological Environmental Operating Report pursuant to Technical Specification 5.6.2.

3/4.7 LAND USE CENSUS

3.7 CONTROLS

3.7.1 A Land Use Census shall be conducted and shall identify within a distance of 8 km (5 miles) the location in each of the 16 meteorological sectors of the nearest milk animal, the nearest residence, the nearest garden⁽¹⁾ of greater than 50m² (500 ft²) producing broad leaf vegetation. The Land Use Census shall also identify within a distance of 5 km (3.1 miles) for elevated or mixed-mode releases, as defined in Regulatory Guide 1.111, the locations in each of the 16 meteorological sectors of all milk animals and all gardens of greater than 50m² producing broad leaf vegetation. The land use census will also identify the nearest resident to the ISFSI.

Broad leaf vegetation sampling of at least three different kinds of vegetation may be performed at the SITE BOUNDARY in each of two different sectors with the highest predicted D/Qs in lieu of the garden census. Requirements for broad leaf sampling in Table 4.6-1 Item 4.c shall be followed, including analysis of control samples.

APPLICABILITY: At all times.

ACTIONS

CONDITION	REQUIRED ACTION	COMPLETION TIME
A. Land use census identifies a location that yields a calculated dose or dose commitment that is greater than the values currently being calculated in 4.4.3.1.	A.1 Identify the new location(s) in the Radioactive Effluent Release Report pursuant to Technical Specification 5.6.3.	As part of the next Radioactive Effluent Release Report

	, , , , , , , , , , , , , , , , , , , ,	
CONDITION	REQUIRED ACTION	COMPLETION TIME
B. Land use census identifies a location that yields a calculated dose or dose commitment, via the same exposure pathway, that is 20% greater than at a location from which samples are currently being obtained in accordance with 3.6.1.	B.1 Add the new location(s) to the Radiological Environmental Monitoring Program. AND NOTE The sampling location(s), excluding the control station location, having the lowest calculated dose or dose commitment(s), via the same exposure pathway, may be deleted from this monitoring program after October 31 of the year in which this Land Use Census was conducted.	30 days
	B.2 Identify the new location(s), pursuant to Technical Specification 5.5.1, in the next Radioactive Effluent Release Report and include in the report the revised figures and tables for the ODCM reflecting the new location(s).	As part of the next Radioactive Effluent Release Report

4.7 SURVEILLANCE REQUIREMENTS

	SURVEILLANCE REQUIREMENT	FREQUENCY
4.7.1	Conduct the land use census during the growing season using that information that will provide the best results, such as by a door-to-door survey, aerial survey, or by consulting local agriculture authorities.	12 months
4.7.2	Include the Land Use Census results in the annual Radiological Environmental Operating Report pursuant to Technical Specification 5.6.2.	As part of the next annual Radiological Environmental Operating Report.

3/4.8 <u>INTER-LABORATORY COMPARISON PROGRAM</u>

3.8 CONTROLS

3.8.1 Analyses shall be performed on radioactive materials supplied as part of an Interlaboratory Comparison Program that corresponds to samples required by Table 4.6-1.

APPLICABILITY: At all times.

ACTIONS

CONDITION	REQUIRED ACTION	COMPLETION TIME
A. Analyses of 3.8.1 not being performed.	A.1 Report corrective actions taken to prevent a recurrence to the NRC in the Annual Radiological Environmental Operating Report pursuant to Technical Specification 5.6.2.	As part of next Annual Radiological Environmental Operating Report.

4.8 SURVEILLANCE REQUIREMENTS

SURVEILLANCE REQUIREMENT	FREQUENCY
4.8.1 Include a summary of the Interlaboratory Comparison Program results obtained in the Annual Radiological Environmental Operating Report pursuant to Technical Specification 5.6.2.	As part of next Annual Radiological Environmental Operating Report.

3/4.9 METEOROLOGICAL MONITORING PROGRAM (NOT USED)

5.0 BASES

5.0.1 Control and Surveillance Requirements (3/4.0)

The requirements of 3.0 and 4.0 provide general requirements applicable to each of the Controls and Surveillance Requirements specified within 3.1 through 3.8.

- 5.0.1.1 The requirement of 3.0.1 is provided to emphasize when each Control is applicable and when the associated ACTION should be met.
- 5.0.1.2 Item 3.0.2 and related items define those conditions necessary to constitute compliance with the terms of an individual Control and associated ACTION.
- 5.0.1.3 The requirement of 4.0.1 provides that surveillance activities, necessary to ensure the Controls are met, will be performed during the conditions for which the Controls are applicable. Some surveillance activities may be required to be performed without regard to the applicable conditions specified in the associated Control.
- 5.0.1.4 The provisions of 4.0.2 provide allowable tolerances for performing surveillance activities beyond those specified in the nominal surveillance interval. These tolerances are necessary to provide operational flexibility because of scheduling and performance considerations. The phrase "at least" associated with a surveillance frequency does not negate this allowable tolerance; instead, it permits the more frequent performance of surveillance activities.

The tolerance values, taken either individually or consecutively over three test intervals, are sufficiently restrictive to ensure that the reliability associated with the surveillance activity is not significantly degraded beyond that obtained from the nominal specified interval.

5.0.1.5 The provisions of 4.0.3 set forth the criteria for determination of compliance with the FUNCTIONALITY requirements of the Controls. Under these criteria, equipment, systems, or components are assumed to be FUNCTIONAL if the associated surveillance activities have been satisfactorily performed within the specified time interval. Nothing in this provision is to be construed as defining equipment, systems or components FUNCTIONAL, when such items are found or known to be non-functional although still meeting the Surveillance Requirements.

5.0.2 Adjustment of the CPS ODCM Methodology

Consistent with the NRC Commissioners' opinion on 10CFR50 Appendix I dated April 30, 1975; CPS will use environmental monitoring data to improve dose calculational models and to request CPS ODCM changes on the basis of such operating experience data. Such adjustments are recognized as being especially important for the radioiodine-milk pathway where conservative regulatory guide assumptions have been made. By using environmental monitoring data, uncertainties associated with plume behavior, radioiodine chemical form, deposition and retention of forages, and milk consumption patterns may be circumvented or reduced.

5.1 RADIOACTIVE LIQUID EFFLUENT MONITORING INSTRUMENTATION (3/4.1)

The radioactive liquid effluent instrumentation is provided to monitor and control, as applicable, the releases of radioactive materials in liquid effluents during actual or potential releases of liquid effluents. The alarm/trip setpoints for these instruments shall be calculated and adjusted in accordance with the methodology and parameters in this manual to ensure that the alarm/trip will occur prior to exceeding the limits of 10CFR Part 20. The FUNCTIONALITY and use of this instrumentation is consistent with the requirements of General Design Criteria 60, 63 and 64 of Appendix A to 10CFR Part 50.

- 5.2 RADIOACTIVE GASEOUS EFFLUENT MONITORING INSTRUMENTATION (3/4.2)
- 5.2.1 Offgas Radiation Monitoring Instrumentation (3/4.2.1)

The FUNCTIONALITY of the radiation monitoring instrumentation ensures that; (1) the radiation levels are continually measured in the areas served by the individual channels; (2) the alarm or automatic action is initiated when the radiation level trip setpoint is exceeded; and (3) sufficient information is available on selected plant parameters to monitor and assess these variables following an accident. This capability is consistent with 10CFR Part 50, Appendix A, General Design Criteria 19, 60, 61, 63 and 64.

5.2.2 Radioactive Gaseous Effluent Monitoring Instrumentation (3/4.2.2)

The radioactive gaseous effluent instrumentation is provided to monitor and control, as applicable, the release of radioactive materials in gaseous effluents during actual or potential releases of gaseous effluents. The alarm/trip setpoints for these instruments shall be calculated and adjusted in accordance with the methodology and parameters in this manual to ensure that the alarm/trip will occur prior to exceeding the limits of 10CFR Part 20. The FUNCTIONALITY and use of this instrumentation is consistent with the requirements of General Design Criteria 60, 63 and 64 of Appendix A to 10CFR Part 50. The sensitivity of any noble gas activity monitors used to show compliance with the gaseous effluent release requirements of 3.4.2 shall be such that concentrations as low as 1 x $10^{-6} \,\mu\text{Ci/ml}$ are measurable.

- 5.3 LIQUID RADWASTE EFFLUENTS (3/4.3)
- 5.3.1 Liquid Effluent Concentration (3/4.3.1)

This requirement is provided to ensure that the concentration of radioactive materials released in liquid waste effluents to UNRESTRICTED AREAS will be less than ten times the concentration levels specified in 10CFR Part 20, Appendix B, Table 2, Column 2. This limitation provides additional assurance that the levels of radioactive materials in bodies of water in UNRESTRICTED AREAS will result in exposures within (1) the Section II.A design objectives of Appendix I, 10CFR Part 50, to a MEMBER OF THE PUBLIC and (2) the limits of 10CFR Part 20.1301 to the population. The concentration limit for dissolved or entrained noble gases is based upon the assumption that Xe-135 is the controlling radioisotope and its ECL in air (submersion) was converted to an

equivalent concentration in water using the methods described in International Commission on Radiological Protection (ICRP) Publication 2.

This requirement applies to the release of radioactive materials in liquid effluents from the site.

The required detection capabilities for radioactive materials in liquid waste samples are tabulated in terms of the lower limits of detection (LLDs). Detailed discussion of the LLD, and other detection limits can be found in Currie, L. A., "Lower Limit of Detection: Definition and Elaboration of a Proposed Position for Radiological Effluent and Environmental Measurements," NUREG/CR-4007 (September 1984), and in the HASL Procedures Manual, <u>HASL-300</u>.

5.3.2 Dose from Liquid Effluents (3/4.3.2)

This requirement is provided to implement the requirements of Sections II.A, III.A and IV.A of Appendix I, 10CFR Part 50. The Control implements the guides set forth in Section II.A of Appendix I. The quarterly limits specified in the CONTROLS represent one-half of the annual design objective of Section II.A of 10CFR50, Appendix I. The ACTION statements provide the required operating flexibility and at the same time implement the guides set forth in Section IV.A of Appendix I to assure that the releases of radioactive material in liquid effluents to UNRESTRICTED AREAS will be kept "as low as is reasonably achievable." Also, for fresh water sites with drinking water supplies that can be potentially affected by plant operations, there is reasonable assurance that the operation of the facility will not result in radionuclide concentrations in the finished drinking water that are in excess of the requirements of 40CFR Part 141. The dose calculation methodology and parameters in this manual implement the requirements in Section III.A of Appendix I that conformance with the guides of Appendix I be shown by calculational procedures based on models and data, such that the actual exposure of a MEMBER OF THE PUBLIC through appropriate pathways is unlikely to be substantially underestimated. The equations specified in this manual for calculating the doses due to the actual release rates of radioactive materials in liquid effluents are consistent with the methodology provided in Regulatory Guide 1.109, "Calculation of Annual Doses to Man from Routine Releases of Reactor Effluents for the Purpose of Evaluating Compliance with 10CFR Part 50, Appendix I," Revision 1, October 1977 and Regulatory Guide 1.113, "Estimating Aquatic Dispersion of Effluents from Accidental and Routine Reactor Releases for the Purpose of Implementing Appendix I," April 1977.

This requirement applies to the release of radioactive materials in liquid effluents from the one reactor unit on the site.

5.3.3 Liquid Radwaste Treatment Systems (3/4.3.3)

The FUNCTIONALITY of the liquid radwaste treatment system ensures that this system will be available for use whenever liquid effluents require treatment prior to release to the environment. The requirement that the appropriate portions of this system be used when specified, provides assurance that the releases of radioactive materials in liquid effluents will be kept "as low as is reasonably achievable." This specification implements

the requirements of 10CFR Part 50.36a, General Design Criterion 60 of Appendix A to 10CFR Part 50 and the design objective given in Section II.D of appendix I to 10CFR Part 50. The specified limits governing the use of appropriate portions of the liquid radwaste treatment system were specified as a suitable fraction of the dose design objectives set forth in Section II.A of Appendix I, 10CFR Part 50, for liquid effluents.

This requirement applies to the release of radioactive materials in liquid effluents from the one reactor unit on the site.

5.4 RADIOACTIVE GASEOUS EFFLUENTS (3/4.4)

5.4.1 Gaseous Effluent Dose Rates (3/4.4.1)

This requirement is provided to ensure that the dose at any time at and beyond the SITE BOUNDARY from gaseous effluents from all units on the site will be within the annual dose limits of 10CFR Part 20 to UNRESTRICTED AREAS. The annual dose limits are the doses associated with the concentrations of 10CFR Part 20, Appendix B, Table 2, Column 1. These limits provide reasonable assurance that radioactive material discharged in gaseous effluents will not result in the exposure of a MEMBER OF THE PUBLIC in an UNRESTRICTED AREA, either within or outside the SITE BOUNDARY, to annual average concentrations exceeding the limits specified in Appendix B. Table 2 of 10CFR Part 20. For MEMBERS OF THE PUBLIC who may at times be within the SITE BOUNDARY, the occupancy of that MEMBER OF THE PUBLIC will usually be sufficiently low to compensate for any increase in the atmospheric diffusion factor above that for the SITE BOUNDARY. Examples of such MEMBERS OF THE PUBLIC, with the appropriate occupancy factors, shall be given in this manual. Doses for such MEMBERS OF THE PUBLIC are provided in the Radioactive Effluent Release Report. The specified release rate limits restrict, at all times, the corresponding gamma and beta dose rates above background to a MEMBER OF THE PUBLIC, at or beyond the SITE BOUNDARY, to less than or equal to 500 mrem/year to the whole body or to less than or equal to 3000 mrem/year to the skin. These release rate limits also restrict, at all times, the corresponding thyroid dose rate above background to a child via the inhalation pathway to less than or equal to 1500 mrem/year.

This requirement applies to the release of radioactive materials in gaseous effluents from the one reactor unit on the site.

The required detection capabilities for radioactive materials in gaseous waste samples are tabulated in terms of the lower limits of detection (LLDs). Detailed discussion of the LLD, and other detection limits can be found in Currie, L. A., "Lower Limit of Detection: Definition and Elaboration of a Proposed Position for Radiological Effluent and Environmental Measurements," NUREG/CR-4007 (September 1984), and in the HASL Procedures Manual, HASL-300.

5.4.2 Dose from Noble Gases (3/4.4.2)

This requirement is provided to implement the requirements of Sections II.B, III.A and IV.A of Appendix I, 10CFR Part 50. The Control implements the guides set forth in

Section II.B of Appendix I. The ACTION statements provide the required operating flexibility and at the same time implement the guides set forth in Section IV.A of Appendix I to assure that the releases of radioactive material in gaseous effluents to UNRESTRICTED AREAS will be kept "as low as is reasonably achievable." The Surveillance Requirements implement the requirements in Section III.A of Appendix I that conformance with the guides of Appendix I be shown by calculational procedures based on models and data such that the actual exposure of a MEMBER OF THE PUBLIC through appropriate pathways is unlikely to be substantially underestimated. The dose calculation methodology and parameters established in this manual for calculating the doses due to the actual release rates for radioactive noble gases in gaseous effluents are consistent with the methodology provided in Regulatory Guide 1.109, "Calculation of Annual Doses to Man from Routine Releases of Reactor Effluents for the Purpose of Evaluating Compliance with 10CFR Part 50, Appendix I." Revision 1, October 1977 and Regulatory Guide 1.111, "Methods for Estimating Atmospheric Transport and Dispersion of Gaseous Effluents in Routine Releases from Light-Water Cooled Reactors" Revision 1, July 1977.

This requirement applies to the release of radioactive materials in gaseous effluents from the site.

5.4.3 Dose from Iodine-131, Iodine-133, Tritium and Radioactive Materials in Particulate Form (3/4.4.3)

This requirement is provided to implement the requirements of Sections II.C, III.A and IV.A of Appendix I, 10CFR Part 50. The Control are the guides set forth in Section II.C of Appendix I. The ACTION statements provide the required operating flexibility and at the same time implement the guides set forth in Section IV.A of Appendix I to assure that the releases of radioactive material in gaseous effluents to UNRESTRICTED AREAS will be kept "as low as is reasonably achievable." The calculational methods specified in the Surveillance Requirements implement the requirements in Section III.A of Appendix I that conformance with the guides of Appendix I be shown by calculational procedures based on models and data, such that the actual exposure of a MEMBER OF THE PUBLIC through appropriate pathways is unlikely to be substantially underestimated. The calculational methodology and parameters for calculating the doses due to the actual release rates of the subject materials are consistent with the methodology provided in Regulatory Guide 1.109, "Calculation of Annual Doses to Man from Routine Releases of Reactor Effluents for the Purpose of Evaluating Compliance with 10CFR Part 50, Appendix I," Revision 1, October 1977 and Regulatory Guide 1.111, "Methods for Estimating Atmospheric Transport and Dispersion of Gaseous Effluents in Routine Releases from Light-Water Cooled Reactors" Revision 1, July 1977. These equations also provide for determining the actual doses based upon the annual average atmospheric conditions. The release rate specifications for iodine-131, tritium, and radionuclides in particulate form with half-lives greater than 8 days are dependent upon the existing radionuclide pathways to man in the areas at and beyond the SITE BOUNDARY. The pathways that were examined in the development of these calculations were: (1) individual inhalation of airborne radionuclides, (2) deposition of radionuclides onto green leafy vegetation with subsequent consumption by man, (3) deposition onto grassy areas where milk animals and meat producing animals graze with consumption of the milk and meat by man, and (4) deposition on the ground with subsequent exposure of man.

This requirement applies to the release of radioactive materials in gaseous effluents from one reactor unit on the site.

5.4.4 Gaseous Radwaste Treatment (Off-Gas) System (3/4.4.4)

The FUNCTIONALITY of the WASTE GAS HOLDUP SYSTEM ensures that the system will be available for use whenever gaseous effluents require treatment prior to release to the environment. The requirement that the appropriate portions of the system be used, when specified, provides reasonable assurance that the releases of radioactive materials in gaseous effluents will be kept "as low as reasonably achievable." This requirement implements the requirements of 10CFR Part 50.36a, General Design Criterion 60 of Appendix A to 10CFR Part 50 and the design objectives given in Section II.D of Appendix I to 10CFR Part 50. The specified limits governing the use of appropriate portions of the systems were specified as a suitable fraction of the dose design objectives set forth in Section II.B and II.C of Appendix I, 10CFR Part 50, for gaseous effluents.

This requirement applies to the release of radioactive materials in gaseous effluents from the one reactor unit on the site.

5.4.5 Ventilation Exhaust Treatment System (3/4.4.5)

The FUNCTIONALITY of the VENTILATION EXHAUST TREATMENT SYSTEM ensures that the system will be available for use whenever gaseous effluents require treatment prior to release to the environment. The requirement that the appropriate portions of the system be used, when specified, provides reasonable assurance that the releases of radioactive materials in gaseous offluents will be kept "as low as reasonably achievable." This requirement implements the requirements of 10CFR Part 50.36a, General Design Criterion 60 of Appendix A to 10CFR Part 50 and the design objectives given in Section II.D of Appendix I to 10CFR Part 50. The specified limits governing the use of appropriate portions of the systems were specified as a suitable fraction of the dose design objectives set forth in Section II.B and II.C of Appendix I, 10CFR Part 50, for gaseous effluents.

This requirement applies to the release of radioactive materials in gaseous effluents from the one reactor unit on the site.

5.5 TOTAL DOSE (3/4.5)

This requirement is provided to meet the dose limitations of 40CFR Part 190 that have been incorporated into 10CFR20.1301, as well as the dose limitations specfic to Independent Spent Fuel Storage Installation (ISFSI) operations in accordance with 10CFR72.104. Over the long term, as more storage modules containing dry shielded canisters of spent fuel are placed on the ISFSI pad, it is expected that ISFSI operations will become the prominent contributor to dose limits in this section. ISFSI dose

contribution is in the form of direct radiation as no liquid or gas releases are expected to occur from the ISFSI canisters. The CPS 10CFR72.212 Report prepared in accordance with 10CFR72 requirements assumes a certain array of storage modules exists on the pad. The dose contribution from this array of casks combination with historical uranium fuel cycle operations prior to ISFSI operations was analyzed to be within 40CFR190 and 10CFR72.104 limits, and is documented in Holtec Report No. HI-2135750, Site Boundary Dose Rate Calculations for HI-STORM FW System for Clinton Power Station. The requirement that dose limits of 10CFR72.104 apply to "any real individual" is controlled for ISFSI activities in the ISFSI 72.212 report. Therefore, for the purposes of analyzing dose from the ISFSI, the member of the public as defined in 40CFR190 is the same as the "real individual" identified in the 72.212 report

Dose monitoring requirements of 40CFR190 and 10CFR72.104 may be met through direct measurement (i.e., field dosimeters), determined from survey measurements, or calculated from shielding codes. CPS determines the 40CFR190 dose by the use of field dosimeters maintained and reported on as part of the Radiological Environmental Monitoring Program (REMP). The requirement requires the preparation and submittal of a Special Report whenever the calculated doses from plant generated radioactive effluents and direct radiation exceed 25 mrem to the total body or any organ, except the thyroid, which shall be limited to less than or equal to 75 mrem. For sites containing up to 4 reactors, it is highly unlikely that the resultant dose to a MEMBER OF THE PUBLIC will exceed the dose limits of 40CFR Part 190 if the individual reactors remain within twice the dose design objectives of Appendix I, and if direct radiation doses from the reactor units and outside storage tanks are kept small. The Special Report will describe a course of action that should result in the limitation of the annual dose to a MEMBER OF THE PUBLIC to within the 40CFR Part 190 or 10CFR72.104 limits. For the purposes of the Special Report, it may be assumed that the dose commitment to the MEMBER OF THE PUBLIC from other uranium fuel cycles sources is negligible, with the exception that dose contributions from other nuclear fuel cycle facilities at the same site or within a radius of 8 km must be considered. If the dose to any MEMBER OF THE PUBLIC is estimated to exceed the requirements of 40CFR Part 190 or 10CFR72.104, the Special Report with a request for a variance (provided the release conditions resulting in violation of 40CFR Part 190 or 10CFR72.104 have not already been corrected), in accordance with the provisions of 40CFR Part 190.11, 10CFR72.104 and 10CFR Part 20.2203, is considered to be a timely request and fulfills the requirements of 40CFR Part 190 or 10CFR72.104 until NRC staff action is completed. The variance only relates to the limits of 40CFR Part 190 or 10CFR72.104, and does not apply in any way to the other requirements for dose limitation of 10CFR Part 20, as addressed in 3.3.1 and 3.4.1. An individual is not considered a MEMBER OF THE PUBLIC during any period in which he/she is engaged in carrying out any operation that is part of the nuclear fuel cycle:

5.6 RADIOLOGICAL ENVIRONMENTAL MONITORING PROGRAM (3/4.6)

The radiological environmental monitoring program required by this requirement provides representative measurements of radiation and of radioactive materials in those exposure pathways and for those radionuclides that lead to the highest potential radiation exposures of MEMBERS OF THE PUBLIC resulting from the station operation.

This monitoring program implements Section IV.B.2 of Appendix I to 10CFR Part 50 and thereby supplements the radiological effluent monitoring program by verifying that the measurable concentrations of radioactive materials and levels of radiation are not higher than expected on the basis of the effluent measurements and the modeling of the environmental exposure pathways. Guidance for this monitoring program is provided by the Radiological Assessment Branch Technical Position on Environmental Monitoring, Revision 1, November 1979. The initially specified monitoring program will be effective for at least the first three years of commercial operation. Following this period, program changes may be initiated based on operational experience.

The required detection capabilities for environmental sample analyses are tabulated in terms of the lower limits of detection (LLDs). The LLDs required by TABLE 4.6-3 are considered optimum for routine environmental measurements in industrial laboratories. It should be recognized that the LLD is defined as an <u>a priori</u> (before the fact) limit representing the capability of a measurement system and not as an <u>a posteriori</u> (after the fact) limit for a particular measurement.

Detailed discussion of the LLD, and other detection limits, can be found in Currie, L. A., "Lower Limit of Detection: Definition and Elaboration of a Proposed Position for Radiological Effluent and Environmental Measurements," NUREG/CR-4007 (September 1984), and in the HASL Procedures Manual, <u>HASL-300</u>.

5.7 LAND USE CENSUS (3/4.7)

This requirement is provided to ensure that changes in the use of areas at and beyond the SITE BOUNDARY are identified and that modifications to the radiological environmental monitoring program are made if required by the results of this census. The land use census shall be performed using the best information available (e.g., a door-to-door survey, from aerial surveys, questionnaire, or from consulting with local agricultural authorities). This census satisfies the requirements of Section IV.B.3 of Appendix I to 10CFR Part 50. Restricting the census to gardens of greater than 50 m² provides assurance that significant exposure pathways via leafy vegetables will be identified and monitored since a garden of this size is the minimum required to produce the quantity (26 kg/year) of leafy vegetables assumed in Regulatory Guide 1.109 for consumption by a child. To determine this minimum garden size, the following assumptions were made: (1) 20% of the garden was used for growing broad leaf vegetation (i.e., similar to lettuce and cabbage) and (2) a vegetation yield of 2 kg/m².

5.8 INTERLABORATORY COMPARISON PROGRAM (3/4.8)

The requirement for participation in an Interlaboratory Comparison Program is provided to ensure that independent checks on the precision and accuracy of the measurements of radioactive material in environmental sample matrices are performed as part of the quality assurance program for environmental monitoring in order to demonstrate that the results are valid for the purposes of Section IV.B.2 of Appendix I to 10CFR Part 50.

5.9 METEOROLOGICAL MONITORING PROGRAM (3/4.9 NOT USED)

6.0 REPORTING REQUIREMENTS

- 6.1 ANNUAL RADIOLOGICAL ENVIRONMENTAL OPERATING REPORT
- 6.1.1 Routine Radiological Environmental Operating Reports covering the operation of the unit during the previous calendar year shall be submitted by May 1 of each year pursuant to Technical Specification 5.6.2.
- 6.1.2 The Annual Radiological Environmental Operating Reports shall include the following information:
- 6.1.2.1 Summaries, interpretations, and an analysis of trends of the results of the radiological environmental surveillance activities for the report period, including a comparison with preoperational studies, with operational controls as appropriate, and with previous environmental surveillance reports, and an assessment of the observed impacts of the plant operation on the environment.
- 6.1.2.2 The results of land use censuses required by 3.7.
- 6.1.2.3 Results of analysis of all radiological environmental samples and of all environmental radiation measurements taken during the period pursuant to the locations specified in the Tables and Figures in this manual, as well as summarized and tabulated results of these analyses and measurements in the format of the table in the Radiological Assessment Branch Technical Position, Revision 1, November 1979. In the event that some individual results are not available for inclusion with the report, the report shall be submitted noting and explaining the reasons for the missing results. The missing data shall be submitted as soon as possible in a supplementary report.
- 6.1.2.4 A summary description of the radiological environmental monitoring program.
- 6.1.2.5 At least two legible maps covering all sample locations keyed to a table giving distances and directions from the HVAC stack. One map shall cover stations near the SITE BOUNDARY and a second map shall include the more distant stations.
- 6.1.2.6 The results of licensee participation in the Interlaboratory Comparison Program, required by 3.8.
- 6.1.2.7 Discussion of all deviations from the sampling schedule of Table 4.6-1.
- 6.1.2.8 Discussion of all analysis in which the LLD required by TABLE 4.6-3 was not achievable.
- 6.2 RADIOACTIVE EFFLUENT RELEASE REPORT
- 6.2.1 Routine Radioactive Effluent Release Reports covering the operations of the unit during the previous calendar year of operation shall be submitted by May 1 of each year pursuant to Technical Specification 5.6.3.

- 6.2.2 The Radioactive Effluent Release Report shall include the following information:
- A summary of the quantities of radioactive liquid and gaseous effluents and solid waste released from the unit as outlined in Regulatory Guide 1.21, "Measuring, Evaluating, and Reporting Radioactivity in Solid Wastes and Releases of Radioactive Materials in Liquid and Gaseous Effluents from Light-Water-Cooled Nuclear Power Plants, Revision 1, June 1974, with data summarized on a quarterly basis following the format of Appendix B thereof. For solid wastes, the format for Table 3 in Appendix B shall be supplemented with 3 additional categories: class of solid wastes (as defined by 10CFR Part 61), type of container (e.g., LSA, Type A, Type B, Large Quantity), and SOLIDIFICATION agent or absorbent (e.g., cement, urea formaldehyde).
- 6.2.2.2 The following information for each class of solid waste (as defined by 10CFR Part 61) shipped offsite during the report period:
 - a. Total container volume,
 - b. Total curie quantity (specify whether determined by measurement or estimate),
 - c. Principal radionuclides (specify whether determined by measurement or estimate),
 - d. Source of waste and processing employed (e.g., dewatered spent resin, compacted dry waste, evaporator bottoms).
- 6.2.2.3 A list and description of unplanned releases from the site to UNRESTRICTED AREAS of radioactive materials in gaseous and liquid effluents made during the reporting period.
- 6.2.2.4 A listing of new locations for dose calculations and/or environmental monitoring identified by the land use census pursuant to 3.7.
- 6.2.2.5 Changes to the ODCM pursuant to Technical Specification 5.5.1.
- 6.2.2.6 Major changes to radioactive liquid, gaseous, and solid waste treatment systems. Licensees may choose to submit the information called for in this requirement as part of its annual USAR update. Changes described by this requirement shall become effective upon review by the Plant Operations Review Committee (PORC). The discussion of each change shall contain.
 - a. A summary of the evaluation that led to the determination that the change could be made in accordance with 10CFR Part 50.59.
 - b. Sufficient detailed information to totally support the reason for the change without benefit of additional or supplemental information;
 - c. A detailed description of the equipment, components and processes involved and the interfaces with other plant systems;

- d. An evaluation of the change, which shows the predicted releases of radioactive materials in liquid and gaseous effluents and/or quantity of solid waste that differ from those previously predicted in the license application and amendments thereto;
- e. An evaluation of the change, which shows the expected minimum exposures to a MEMBER OF THE PUBLIC in the UNRESTRICTED AREA and to the general population that differ from those previously estimated in the license application and amendments thereto:
- f. A comparison of the predicted releases of radioactive materials, in liquid and gaseous effluents and in solid waste, to the actual releases for the period prior to when the changes are to be made;
- g. An estimate of the exposure to plant operating personnel as a result of the change; and
- h. Documentation of the fact that the change was reviewed and found acceptable by the PORC.
- 6.2.2.7 An annual summary of hourly meteorological data collected over the previous year. This annual summary may be either in the form of an hour-by-hour listing on magnetic tape of wind speed, wind direction, atmospheric stability, and precipitation (if measured), or in the form of joint frequency distributions of wind speed, wind direction, and atmospheric stability.
- 6.2.2.8 An assessment of the radiation doses due to the radioactive liquid and gaseous effluents released from the unit or station during the previous calendar year. Beta and gamma air dose due to the release of noble gas in gaseous effluents is calculated at the CPS site boundary in each of the 16 geographical directions surrounding CPS. Dose due to the release of radioactive iodines and particulates in gaseous effluents is calculated at the critical receptor location in each of the 16 geographical sectors surrounding CPS to a distance of 5 miles. Dose summaries based on these calculations are provided in the Radioactive Effluent Release Report.
- 6.2.2.9 An assessment of the radiation doses from radioactive liquid and gaseous effluents to MEMBERS OF THE PUBLIC due to their activities inside the SITE BOUNDARY (FIGURE 1-1) during the report period.

NOTE: All assumptions used in making the following assessments, i.e., specific activity, exposure time and location, shall be included in these reports. Annual average meteorological conditions or meteorological conditions concurrent with the time of release of radioactive materials in gaseous effluents, as determined by sampling frequency and measurements, may be used for determining the gaseous pathway doses. The assessment of radiation doses shall be performed in accordance with the methodology and parameters in this manual.

6.2.2.10 An assessment of radiation doses to the likely most exposed MEMBER OF THE PUBLIC from reactor releases and other nearby uranium fuel cycle sources, including doses from primary effluent pathways and direct radiation, for the previous calendar year to show conformance with 40CFR Part 190, Environmental Radiation Protection Standards for Nuclear Power Operation and 10CFR72.104, Criteria for radioactive materials in effluents and direct radiation from an ISFSI or MPS.

Acceptable methods for calculating the dose contribution from liquid and gaseous effluents are given in Regulatory Guide 1.109, Rev. 1, October 1977.

PART II – METHODOLOGY AND PARAMETERS OFFSITE DOSE CALCULATION MANUAL CLINTON POWER STATION

1.0 GENERAL INFORMATION

1.1 INTRODUCTION

The Clinton Power Station OFFSITE DOSE CALCULATION MANUAL (CPS-ODCM) provides the methodologies and parameters to be used by Clinton Power Station to assure compliance with the radioactive effluent dose limitations stated in 10CFR20, 10CFR50 Appendix A (General Design Criteria 60 and 64), 10CFR50 Appendix I, 40CFR190, and 10CFR72.

The CPS-ODCM was prepared based on guidance provided in NUREG-0133, Preparation of Radiological Effluent Technical Specifications for Nuclear Power Plants (October 1978), and NUREG-0473, Radiological Effluent Technical Specifications for Boiling Water Reactors (Draft 7, to Revision 3). This manual along with station procedures will be used by CPS personnel to demonstrate compliance with the above referenced Federal Regulations.

Changes to the CPS-ODCM shall be provided in the Radioactive Effluent Release Report.

1.2 MCR ARPR LAN

The MCR ARPR LAN is the means whereby data is transmitted from the ARPR monitors to the central collection equipment. ARPR monitor instrumentation consists of 0RM34J AR/PR Monitor on 1CX16J and 0RM32J AR/PR Monitor on 1H13-P864.

The communication requirements for the MCR ARPR LAN will be satisfied if communication is verified at either the 1CC16J terminal or the 1H13-P864 terminal with either terminal being designated as the Master Terminal.

2.0 RADIOACTIVE LIQUID SYSTEM EFFLUENT MONITORING SYSTEM

2.1 LIQUID RADWASTE DISCHARGE PROCESS RADIATION MONITORING (PRM) INTRUMENTATION

This monitoring subsystem measures liquid radwaste effluent radioactivity prior to the effluent joining plant service water and circulating water dilution streams. A high radioactivity signal from this gamma scintillation detector automatically terminates the liquid radwaste effluent release. The liquid radwaste effluent flow, variable from 10-60 GPM or 50-300 GPM, combines with Plant Service Water flow (minimum flow approximately 2000 GPM during plant shutdown periods depending on system loads) and Plant Circulating Water flow (0-567,000 GPM) in the Seal Well prior to entering the 3.4-mile discharge flume to Lake Clinton (see Figure 2-1).

2.1.1 Liquid Radwaste Discharge PRM Setpoints

To comply with Part I RECS Sections 3.1.1 and 3.3.1, the alarm/trip setpoints for liquid effluent monitors and flow measurement devices are set to assure that the following equation is satisfied:

$$cf/(F+f) \le ECL \tag{2-1}$$

Where: ECL = the Effluent Concentration Limit (Part I RECS Section 3.3.1) implementing 10 times the effluent concentration limit of 10CFR20, Appendix B, Table 2, Column 2 and corresponding to the specific mix of radionuclides in the effluent stream being considered, in μ Ci/ml. For dissolved or entrained noble gases, the concentration is limited to 2.00E-04 μ Ci/ml.

- c = the setpoint, in μ Ci/ml, of the radioactivity monitor measuring the radioactivity concentration in the effluent line prior to dilution and subsequent release; the setpoint is inversely proportional to the volumetric flow of the effluent line and proportional to the volumetric flow of the dilution stream(s) plus the effluent stream.
- F = the dilution water flow setpoints as determined at the Seal Well, in volume per unit time
- f = the liquid radwaste discharge flow setpoint as determined at the liquid radwaste discharge PRM location, in volume per unit time (same units as F)

The available dilution water flow (F) should be constant for a given release, and the liquid radwaste tank discharge flow (f) and monitor setpoint (c) are set to meet the condition of equation (2-1) for a given effluent concentration (ECL). The method by which this is accomplished is illustrated in sections 2.1.1.1 through 2.1.1.5.

2.1.1.1 Liquid Radwaste Tank Isotopic Concentration

The isotopic concentration for a liquid radwaste tank to be discharged is obtained from the sum of the measured concentrations as determined by the analyses required in Part I RECS Table 4.3.1-1:

$$\Sigma_{i}C_{i} = \Sigma_{g}C_{g} + \Sigma_{a}C_{a} + \Sigma_{s}C_{s} + C_{T} + C_{Fe}, \mu Ci/ml$$
(2-2)

Where: $\Sigma_g C_g =$ The sum of concentrations C_a of each measured gamma emitter g (including I-131) observed by gamma spectroscopy of the waste sample, µCi/ml. $\Sigma_a C_a =$ The sum of concentrations C_a of alpha emitters (a) in liquid radwaste as measured in the most current QUARTERLY composite discharge tank sample, µCi/ml. $\Sigma_s C_s =$ The sum of concentrations C_s of Sr-89/Sr-90 in liquid radwaste as observed in the most current QUARTERLY composite discharge tank sample, µCi/ml. The measured concentration of H-3 in liquid radwaste as C_T determined from analysis of the most current QUARTERLY composite discharge tank sample, µCi/ml.

C_{Fe} = The measured concentration of Fe-55 in liquid radwaste as observed in the most current QUARTERLY composite discharge tank sample, μCi/ml.

2.1.1.2 Dilution Factor Calculation

The measured radionuclide concentrations are used to calculate a DILUTION FACTOR (DF) which is equivalent to the ratio of total dilution flow rate to liquid radwaste tank effluent flow rate required to assure that the limiting concentrations specified in Part I RECS Section 3.3.1 are met at the point of discharge to the unrestricted area.

$$D_{req,g} = \frac{\sum_{i=g} \frac{C_i}{ECL_i}}{f \cdot R_{\text{max}}}$$

$$D_{\mathit{req,ng}} = \frac{\displaystyle\sum_{i=\mathit{ng}} \frac{C_i}{ECL_i}}{f \cdot R_{\max}}$$

$$D_{\text{reg}} = D_{\text{reg,g}} + D_{\text{reg,ng}}$$
 (2-3)

Where: $D_{req,g}$ = Required dilution factor for gamma emitters

D_{req,ng} = Required dilution factor for non-gamma emitters

ECL_i = Effluent concentration limit of nuclide i in μ Ci/ml equal to 10 times the values in 10CFR20 Appendix B, Table 2, Column 2 for radionuclides other than dissolved or entrained noble gases. For dissolved or entrained noble gases, the concentration is limited to 2.00E-04 μ Ci/ml.

f = Release point safety factor.

R_{max} = The maximum ECL ratio from the release point setpoint definition.

 C_i = The concentration of nuclide i in μ Ci/ml.

SF = The conservative SAFETY FACTOR, if used, normally applied to compensate for statistical fluctuations and measurement errors, dimensionless.

2.1.1.3 Effluent Flow Rate

The maximum permissible liquid radwaste tank effluent flow rate, R_{cwmax}, is calculated by the following equation:

$$R_{cwmax} = \frac{F_{avail} + (f_{alloc} \cdot F_{waste})}{D_{rea}}, \text{ volume/time}$$
 (2-4)

Where: R_{cwmax} = Maximum waste flow rate

F_{avail} = Minimum expected dilution water flow rate (Circulating and/or Service Water systems), volume/time

f_{alloc} = 0.9 = Flow rate correction factor to provide a 10% margin for variations in flow rates, dimensionless

F_{waste} = Maximum expected liquid radwaste tank effluent flow rate, volume/time

D_{req} = The DILUTION FACTOR calculated by equation (2-3), dimensionless

Equation (2-4) is valid only for DF≥1; for DF<1, the liquid radwaste tank effluent concentration meets the limits of Part I RECS Section 3.3.1 <u>without dilution</u> and therefore R_{cwmax} may assume any value not to exceed discharge pump capacity.

2.1.1.4 Liquid Radwaste Discharge PRM Setpoint

The liquid radwaste discharge PRM setpoint may now be specified based on the values of $\Sigma_i C_i$ (Eq. 2-2) and R_{cwmax} (Eq. 2-4) which were determined to provide compliance with the concentration limits of Part I RECS Section 3.3.1. The monitor response is primarily a gamma response and the actual setpoint is therefore based on $\Sigma_g C_g$ (Eq. 2-2). The monitor setpoint, in counts per minute (cpm), which corresponds to the particular setpoint concentration, S_{max} , is determined based on monitor calibration data or operational data which correlates monitor response to

sample analyses associated with the actual liquid radwaste discharged. The use of operational data is considered valid only if the integrity of the laboratory methods of determination are proven more accurate than the monitor data.

The set point concentration, S_{max}, is obtained by the following equations:

$$S_{adj} = \frac{R_{cw \max}}{F_{waste}} \tag{2-5}$$

$$S_{\text{max}} = S_{\text{adj}} * \Sigma_{g} C_{g}$$
 (2- 6)

Where: F_{waste} = The actual liquid radwaste effluent flow rate, volume/time

 R_{cwmax} and F_{waste} are defined in section 2.1.1.3.

If $S_{adj} \ge 1$, the value obtained for S_{max} is used to determine the monitor setpoint above background, cpm, from either of the two methods described above. In the case where $S_{adj} < 1$, no release may be made using the existing discharge parameter values (R_{cwmax} , F_{waste}).

The setpoint concentration is conservative, even if R_{cwmax} is attainable, since the calculated flow rate contains the SAFETY FACTOR, dilution flow rate and liquid radwaste tank effluent flow rate margins.

2.1.1.5 Spurious Alarm Prevention

To prevent spurious alarms, revise the Plant Service Water Effluent PRM setpoint to coincide with the setpoint concentration, S_{max} , calculated by equation (2-6). This setpoint is valid only during periods of actual liquid radwaste discharges.

2.2 PLANT SERVICE WATER EFFLUENT PRM

2.2.1 Plant Service Water Effluent PRM Setpoints

Plant service water effluent continuously releases to the Seal Well where it mixes with circulating water effluent (if present) prior to entering Lake Clinton via the 3.4-mile discharge flume. Anytime water is flowing through the Plant Service Water System, then radioactive effluent monitoring is required. To ensure that Plant Service Water intersystem leakage has not occurred, quarterly Service Water effluent grab samples will be obtained anytime water is flowing through the Plant Service Water System and analyzed to determine the identity and quantity of principal gamma-emitting radionuclides and tritium. In addition, a quarterly composite of positive grab samples will be analyzed to determine the quantity of Sr-89, Sr-90, Fe-55 and gross alpha species released. The analytical Lower Limit of Detection (LLD) for these analyses are specified in Part I RECS Table 4.3-1.

If the quarterly grab sample analysis indicates the presence of contamination above background, PRM setpoints will be established following section 2.1 methodology as follows:

- 2.2.1.1 Perform section 2.1.1.2, solving equation (2-3) for DF using the appropriate values in the concentration term from the grab sample analysis.
- 2.2.1.2 A modified dilution factor, DF_m, must be determined so that available dilution flows may be apportioned among simultaneous discharge pathways. The modified dilution factor is defined as:

$$DF_{m} = DF/F_{A}$$
 (2-7)

Where: F_A = Is an administrative allocation factor which may be assigned any value between 0 and 1 under the condition that

$$\sum_{n} (F_{A})_{n} \le 1 \tag{2-8}$$

Where: n = The number of liquid discharge pathways for which DF \geq 1 and which are planned for simultaneous release. For simplicity, F_A may be assigned the value 1/n. Calculate R_{cwmax} in equation (2-4) by substituting the value of DF_m for D_{req} and perform the calculation specified in section 2.1.1.4 to determine flow rate and PRM setpoints.

- 2.3 SHUTDOWN SERVICE WATER (SX) EFFLUENT PRM
- 2.3.1 Shutdown Service Water (SX) Effluent RPM Setpoints

Shutdown Service Water, when initiated, is a potential continuous radioactive discharge pathway to the Ultimate Heat Sink (UHS) (see Figure 2-2). SX effluent sampling, analysis and setpoint establishment will be performed as discussed for the Plant Service Water system in Section 2.2.

- 2.4 FUEL POOL HEAT EXCHANGER SERVICE WATER EFFLUENT PRM
- 2.4.1 Fuel Pool Heat Exchanger Service Water Effluent PRM Setpoints

The Fuel Pool Heat Exchanger Service Water is normally supplied by the Component Cooling Water (CCW) system (a closed loop system). The Component Cooling Water system rejects heat loads to the Plant Service Water system where radiation from intersystem leakage would be detected as described in section 2.2. Fuel Pool Heat Exchanger Service Water cooling may also be provided from the Safe Shutdown Service Water System (SX), which is not a closed system. Effluent from the SX system is considered a potential radioactive discharge pathway when

SX replaces Component Cooling Water as the heat sink for the Fuel Pool heat exchangers. Samples are collected from the Component Cooling Water system on a quarterly basis and analyzed as discussed in section 2.2. This sample allows Component Cooling Water to be analyzed prior to placing the Fuel Pool Heat Exchanger in the SX Cooling mode. This will account for a potential radioactive release to the Ultimate Heat Sink via SX. Discharge monitoring will be performed any time a Fuel Pool Cooling heat exchanger is in service (FC water is flowing through the heat exchanger) AND the heat sink for the FC heat exchanger is being provided by SX. The analysis results may then be used to establish Fuel Pool Heat Exchanger Service Water PRM and flow rate setpoints following Section 2.2.1.1 and 2.2.1.2 methodology.

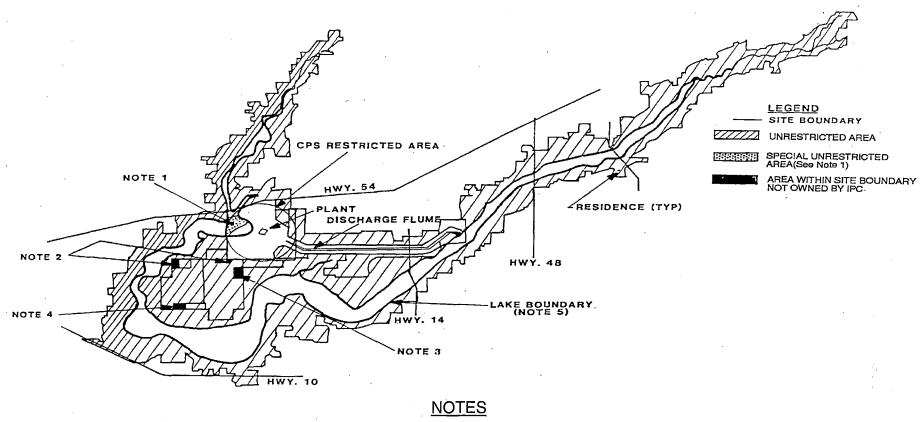
Any releases of radioactivity to the environment from the Plant Service Water (except during liquid radwaste discharges), Shutdown Service Water or Fuel Pool Heat Exchanger Service Water Systems are considered abnormal events. Such events will be accounted for as unplanned releases in the Radioactive Effluent Release Report.

2.5 COMPONENT COOLING WATER PRM

2.5.1 Component Cooling Water PRM Setpoints

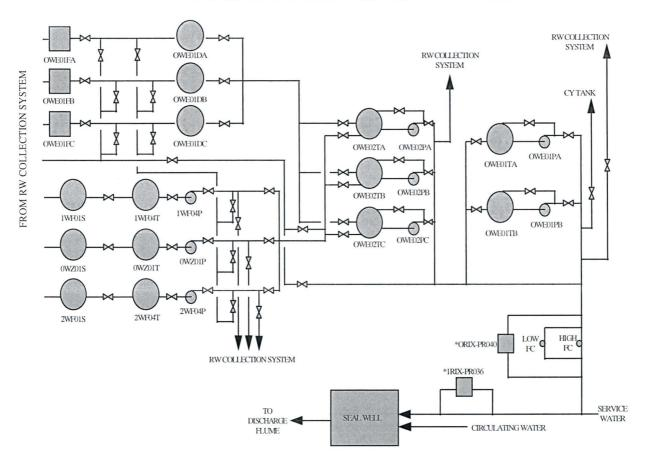
The Component Cooling water system is a potential continuous radioactive discharge pathway to the Service Water system due to the Component Cooling water system generally operating at a higher pressure and the potential for heat exchanger tube leaks. Component Cooling provides cooling to components and heat exchangers that carry radioactive fluids or are in areas that could result in radioactive contamination if the components are damaged. Except for the sampling requirement described in 2.4, sampling on this system is done on an as needed basis. The PRM setpoints are established using the methodology in Section 2.22.

FIGURE 2-1
UNRESTRICTED AREA BOUNDARY FOR LIQUID EFFLUENTS



- 1. The Area in the Lake Between the Buoys and the Exclusion Area Boundary Is Unrestricted at this Time. But Will Be Controlled if Plant Effluent Conditions Warrant Closure.
- 2. Land Parcel Not Owned by Clinton Power Station, Includes Residences.
- 3. Land Parcel Not Owned by Clinton Power Station, Oil Company Pipeline Pumping Station.
- 4. Land Parcel Not Owned by Clinton Power Station, Agricultural Use.
- 5. The Lake Shoreline Is Approximately 690 ft. Msl Elevation Line.

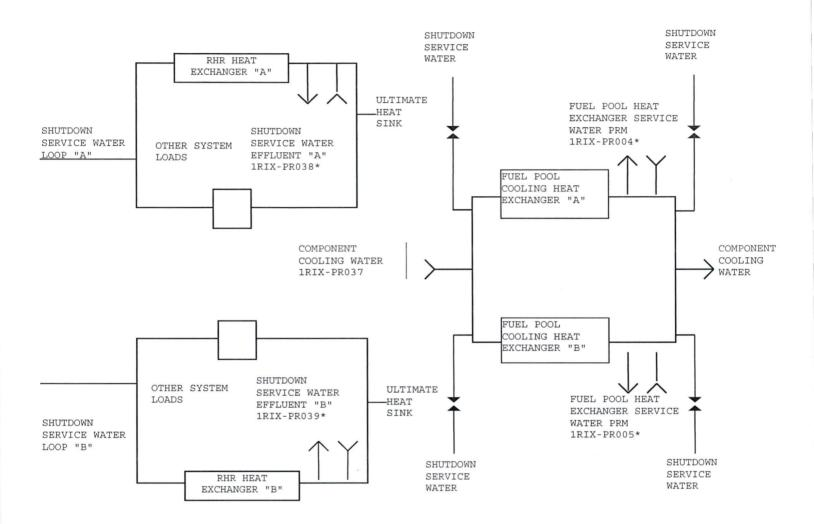
FIGURE 2-2 LIQUID RADWASTE TREATMENT SYSTEM



*Monitors required by Part I RECS Section 3.1.1

1WF01S Floor Drain	0WZ01P Chem. Wst.	2WF04T Floor Drain	0WE02PA,B, and C
Evaporator	Evap. Tank Pump	Evaporator Tank	Waste Samp. Tk Pumps
2WF01S Floor Drain	0WE01FA,B, and C	0WZ01T Chem. Waste	0WE01TA and B
Evaporator	Waste Filters	Evaporator Tank	Excess Water Tanks
0WZ01S Chemical Waste Evaporator	0WE01DA,B, and C Waste Demins	1WF04P Flr. Drn. Evap. Tank Pump	0WE01PA and B Excess Water Tank Pumps
1WF04T Floor Drain	0WE02TA,B, and C	2WF04P Flr. Drn. Evap.	1PR036 Service Water
Evaporator Tank	Waste Sample Tks.	Tank Pump	PRM
			0PR040 Liquid RW Discharge PRM

FIGURE 2-3 SHUTDOWN AND FUEL POOL HEAT EXCHANGER SERVICE WATER EFFLUENT MONITORS

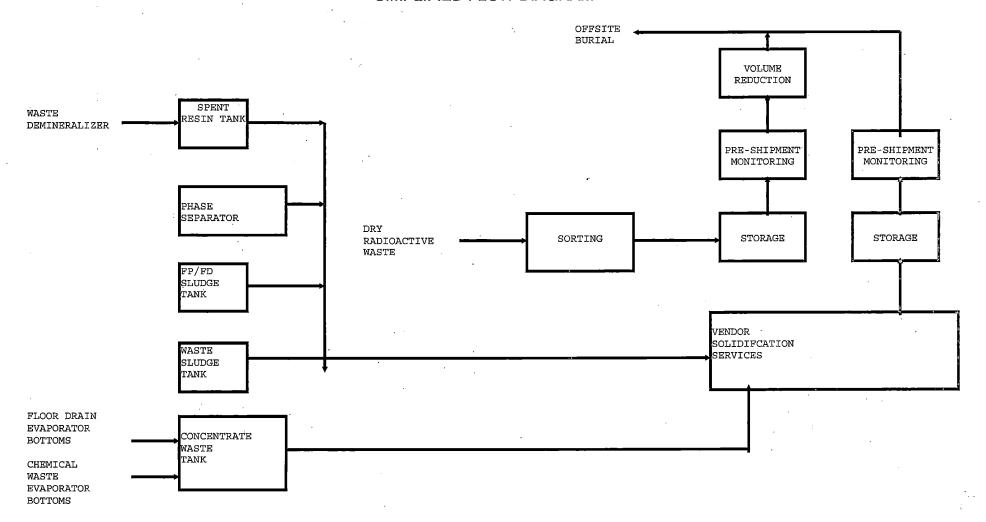


NORMAL COOLING SUPPLY - COMPONENT COOLING WATER EMERGENCY COOLING SUPPLY - SHUTDOWN SERVICE WATER

*Monitors required by Part I RECS Section 3.1.1

1RIX-PR038 Shutdown Service Water Effluent "A"	1RIX-PR005 Fuel Pool Heat Exchanger Service Water PRM "B"
1RIX-PR039 Shutdown Service Water Effluent "B"	1RIX-PR004 Fuel Pool Heat Exchanger Service Water PRM "A"
1RDX-PR037 Component Cooling Water	

FIGURE 2-4 SOLID RADWASTE SYSTEM SIMPLIFIED FLOW DIAGRAM



3.0 RADIOACTIVE GASEOUS EFFLUENT MONITORING SYSTEM

3.1 HVAC STACK PROCESS RADIATION MONITORING (PRM) INSTRUMENTATION

The HVAC Stack inputs are monitored for radioactivity prior to discharge to the environment by the HVAC Stack PRM. The PRM detector configuration provides effluent monitoring using nine (9) channels as follows:

- a. Beta scintillator for particulates
- b. Alpha surface barrier detector to account for the radon/thoron contribution to the beta particulate measurement
- c. Gamma scintillator for iodine
- d. lodine background subtraction
- e. Beta scintillator for low range noble gas
- f. Energy-compensated Geiger-Mueller (G-M) detector for high range noble gas
- g. Energy-compensated G-M detector for gamma area subtraction
- h. Sample pressure indication at the HVAC PRM
- i. Sample flow rate indication at the HVAC PRM

This monitor has one control function. Upon detection of activity that exceeds the high alarm setpoint on any channel, a failure of any channel (low or high), loss of AC power to the monitor, or flow failure the HVAC Accident Range PRM (0RIX-PR012) automatically transfers from a "STANDBY" condition to in service. Also, an annunciator alarms in the Main Control Room where proper response actions will be initiated in accordance with CPS procedures.

3.2 SGTS STACK PROCESS RADIATION MONITORING (PRM) INSTRUMENTATION

As is discussed in Part II ODCM Section 5.1, the SGTS is used to reduce post-accident concentrations of radioactivity in the primary and secondary containment via filter trains. The SGTS Stack PRM monitors the gaseous effluent of the filter trains at the SGTS Stack prior to release to the environment. The PRM detector configuration utilizes nine (9) channels as follows:

- a. Beta scintillator for particulates
- b. Gamma scintillator for iodine

- c. Iodine background subtraction
- d. Beta scintillator for low range noble gas
- e. Energy-compensated G-M detector for intermediate range noble gas
- f. Energy-compensated G-M detector for gamma area subtraction
- g. Alpha surface barrier detector to account for the radon/thoron contribution to the beta particulate measurement
- h. Sample pressure indication at the SGTS PRM
- Sample flow-rate indication at the SGTS PRM

This monitor has no control function but annunciates in the Main Control Room where proper response actions will be initiated in accordance with CPS procedures.

- 3.3 MAIN CONDENSER OFF-GAS MONITORING INSTRUMENTATION
- 3.3.1 Pre-Treatment Air Ejector Off-Gas Process Radiation Monitor (PRM)

The Pre-Treatment Off-Gas PRM monitors hydrogen recombiner effluent for gross noble gas radioactivity. This effluent is then routed to the charcoal adsorbers for eventual release to the environment via the station HVAC Stack (see Figure 3-1). The PRM detector configuration consists of a single energy-compensated G-M detector mounted in a gas volume.

The monitor has no control function but annunciates in the Main Control Room where proper response actions will be initiated in accordance with CPS procedures.

3.3.2 Post-Treatment Air Ejector Off-Gas Process Radiation Monitor (PRM)

The Post-Treatment Off-Gas PRM monitors the gaseous radioactivity at upstream, intermediate or downstream sections of the charcoal adsorber beds prior to the effluent entering the station HVAC Stack for release to the environment (see Figure 3-1). The PRM detector configuration is as described for the HVAC Stack PRM System (3.1).

The monitor has two control functions. Upon detection of noble gas activity in excess of the ALERT setpoint, the charcoal adsorber bypass valves shut (if in the charcoal bypass mode) and the off-gas is routed through the adsorbers.

Should noble gas activity exceed the HIGH setpoint, or upon PRM failure, the offgas system is automatically isolated from the HVAC Stack and a reactor scram may occur if loss of condenser vacuum occurs. The Main Condenser Off-Gas Treatment System is shown in Figure 3-1.

3.4 GASEOUS EFFLUENT MONITOR SETPOINT CALCULATIONS

Gaseous effluent Process Radiation Monitor (PRM) alarm setpoints shall be calculated to ensure that the instantaneous dose rate in unrestricted areas due to noble gases released do not exceed 500 mrem/year to the total body and 3000 mrem/year to the skin. The initial setpoints were calculated using the BWR/GALE code radionuclide mix obtained for CPS; when the actual radionuclide mix can be determined, it will be used for setpoint calculations. The PRM setpoints are based on the instantaneous noble gas dose rates and are applied at the point of which the effluent enters an unrestricted area.

Due to PRM limitations, non-noble gas setpoints will not be implemented to demonstrate compliance with Part I RECS Section 3.4.1(b). Compliance with the organ dose rate limitation is demonstrated during performance of sampling and analysis activities required by Part I RECS Table 4.4.1-1.

Both total body and skin dose setpoints will be calculated and the more restrictive limit applied to the respective PRM. The actual setpoint used may be lower than the restrictive limit since the two release points will be partitioned such that their sum does not exceed 100 percent of the restrictive limit. The percentages used to partition the release points could vary at plant discretion to accommodate plant operational conditions. In no case will the combined releases due to variations in the PRM setpoints result in effluent limits being exceeded.

3.4.1 Total Body Dose Rate Setpoint

The fraction of the total gaseous radioactivity in each gaseous effluent release path j for each noble gas radionuclide i shall be determined using the following relationship:

$$f_{ij} = C_{ij}/(\Sigma_i C_{ij})$$
, dimensionless (3-1)

Where: C_{ij} = The measured concentration of identified noble gas radionuclide i in gaseous effluent release path j, μ Ci/cc

The maximum acceptable release rate of all noble gases in release path j to comply with Part I RECS Section 3.4.1 is calculated by using the equation:

$$Q_{T_j} = \frac{500 \cdot F_j}{\left[(\overline{X/Q})_j \cdot \sum_i (K_i f_{ij}) \right]}, \, \mu \text{Ci/sec}$$
(3-2)

Where: Q_{Tj} = The maximum acceptable release rate of all noble gases in release path j, $\mu Ci/sec$

F_{j}	=	Total dose rate allocation factor assigned to release path j
		(varying between 0.0 and 1.0), dimensionless
500	=	Total body dose rate limit specified in Part I RECS Section 3.4.1.1(a), mrem/year
$(\overline{X/Q})_j$	=	The highest calculated average relative concentration of
		release path j at the site boundary
K_{i}	=	The total body dose factor due to gamma emissions of
		noble gas radionuclide i as listed in Table B-1 of
		Regulatory Guide 1.109 and Part II ODCM Table 5-1 of this
		manual, mrem/yr per μCi/m ³
f _{ii}	=	The fraction as defined by equation (3-1), dimensionless

The total maximum acceptable concentration setpoint of noble gas radionuclides in release path j is calculated using the following equation:

$$C_{Ti} = Q_{Ti} / R_{i}, \, \mu \text{Ci/cc}$$
 (3-3)

Where: C_{Tj} = The total maximum acceptable concentration setpoint of all noble gases in release path j, μ Ci/cc Q_{Tj} = The maximum acceptable release rate of all noble gases in release path j determined from equation (3 - 4), μ Ci/sec R_{j} = The effluent release rate of release point j, cc/sec

3.4.2 Skin Dose Rate Setpoint

To ensure compliance with the Part I RECS Section 3.4.1(a) skin dose rate limit, PRM setpoints shall be calculated using the methodology presented in Section 3.4.1 and by substituting the following equation for equation (3-1):

$$Q_{sj} = \frac{3000 \cdot F_j}{[(\overline{X/Q})_j \cdot \sum_i (L_i + 1.1M_i) \cdot f_{ij}]}, \, \mu \text{Ci/sec}$$
(3-4)

Where: $Q_{Sj} = The maximum acceptable release rate of all noble gases in release path j, <math>\mu Ci/sec$ $F_{j} = Total dose rate allocation factor assigned to release path j (varying between 0.0 and 1.0), dimensionless$ 3000 = Skin dose rate limit specified in Part I RECS Section 3.4.1.1(a), mrem/year $\overline{(X/Q)_{j}} = The highest calculated average relative concentration of release path j at the site boundary$ $L_{i} = The skin dose factor due to gamma emissions for each$

identified noble gas radionuclide i, mrem/yr per μ Ci/m³, as listed in Part II ODCM Table 5-1 of this manual.

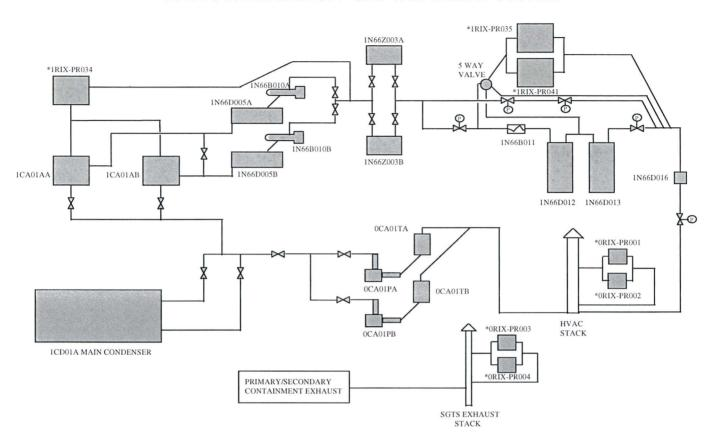
1.1 = An air dose to skin dose equivalent conversion factor, mrem/mrad

 M_i = The air dose factor due to gamma emissions for each identified noble gas radionuclide i, mrad/yr per μ Ci/m³, as listed in Part II ODCM Table 5-1 of this manual

 f_{ij} = The fraction defined by equation (3-1)

The calculated total body and skin maximum acceptable concentration setpoints are compared and the more restrictive setpoint used. A safety factor may also be applied to the concentration setpoint calculated by equation (3-2) to compensate for statistical fluctuations and measurement errors.

FIGURE 3-1
MAIN CONDENSER OFF-GAS TREATMENT SYSTEM



*Monitors required by Part I RECS Sections 3.2.1 and 3.2.2

1CD01A Main	0CA01TA CV	1N66B010B Cooler	1N66D013 Charcoal	1RIX-PR035 Off-Gas
Condenser	Separator Tank A	Condenser B	Adsorber	Post Treatment PRM
1CA01AA Steam	0CA01TB CV	1N66Z003A	1N66D016 HEPA	1RIX-PR041 Off-Gas
Jet Air Ejector A	Separator Tank B	Dessicant Dryer A	Filter	Post Treatment PRM
1CA01AB Steam	1N66D005A	1N66Z003B	0RIX-PR001 HVAC	0RIX-PR003 Standby
Jet Air Ejector B	Recombiner A	Dessicant Dryer B	Stack PRM #1	Gas Treatment PRM
OCA01PA Condenser Vacuum (CV) Pump A	1N66D005B Recombiner B	1N66B011 Gas Cooler	0RIX-PR002 HVAC Stack PRM #2	0RIX-PR004 Standby Gas Treatment PRM
0CA01PB CV	1N66B010A Cooler	1N66D012	1RIX-PR034 Off-Gas	
Pump B	Condenser A	Charcoal Adsorber	Pretreatment PRM	

4.0 LIQUID EFFLUENTS

4.1 INTRODUCTION

Liquid radwaste effluent released from CPS will meet ten times the 10CFR20 concentration limits at the point of discharge to the unrestricted area shown in FIGURE 4-1. This design and operation objective will be achieved at all times. Actual discharges of liquid radwaste effluent will normally occur on a batch basis and the average concentration at the point of discharge will be only a small percentage of the allowed limits. Refer to Clinton USAR Section 11.5 for a description of radiation monitoring, sampling and effluent control systems.

Cumulative quarterly dose contributions due to radioactive effluents released to the unrestricted area will be determined once every 31 days using NUREG-0133 and Regulatory Guide 1.109 methodology and parameters during periods when liquid effluent activity exceeds the Lower Limit of Detection (LLD) values.

4.2 10CFR20 RELEASE CONCENTRATION LIMITS

The Operation and Surveillance Requirements pertaining to discharge of liquid radwaste effluent to the unrestricted area are specified in RECS 3/4.3.1.

4.3 10CFR50, APPENDIX I DOSE LIMITS

The Operation and Surveillance Requirements concerning 10CFR50, Appendix I Release Limits are specified in section RECS 3/4.3.2.

This section is based upon the aquatic food and potable water exposure pathways only. Other exposure pathways, namely shoreline deposits and irrigated crops, may arise at Clinton Power Station and will be included in the section 4.3 dose contribution if they are likely to provide a significant contribution to the total dose. A pathway is considered significant if a conservative evaluation yields an additional dose increment greater than or equal to 10 percent of the total from all other existing pathways. Methods for calculating doses from other potentially significant liquid effluent pathways are presented in Appendix A to Regulatory Guide 1.109.

When the land use census or environmental monitoring information determine that other significant liquid effluent pathways are present, the Regulatory Guide 1.109 Appendix A equations and parameters will be used in lieu of site-specific data to determine a pathway's significance.

The dose contribution to the maximum exposed individual from all radionuclides identified in liquid effluents released to the unrestricted area is calculated as follows:

$$D_{j} = A_{ij} \sum_{s,i} \Delta t_{s} \cdot C_{is} \cdot F_{sr}, \text{ mrem}$$
(4-1)

Where: D_j = The cumulative calendar quarter or yearly dose to any organ j from liquid effluent for the total release period, mrem

 Δt_s = The length of time, s, over which C_{is} and F_{sr} are averaged for liquid releases, hours

 Liquid Radwaste Tank Volume/Liquid Radwaste Discharge Flow Rate

 C_{is} = The average concentration of nuclide i for time period s in undiluted liquid effluent during release period Δt_s for any liquid release, $\mu Ci/ml$

F_{sr} = The near field average dilution factor for receptor r during any liquid effluent release, dimensionless. Defined as the ratio of the average undiluted liquid radwaste flow during the release, to the product of the average flow from the discharge structure (during the reporting period, i.e., quarter or year) to the unrestricted receiving water and Z

= <u>Average Undiluted Liquid Waste Flow</u> (4-1) (Average Discharge Structure Flow)Z

Z = The applicable dilution factor for Lake Clinton, dimensionless

= 1.0

 A_{ij} = The composite ingestion dose commitment factor for the total body or critical organ j of an ADULT for radionuclide i, mrem/hr per μ Ci/ml

 $= K_0[(U_W/D_W) + (U_fBF_i)]DF_i$ (4-2)

Where: Ko = A units conversion factor, 1.14E+05 pCi-ml-yr/ μ Ci-liter-hr

= $(1.00E+06 pCi/\mu Ci)(1.00E+03 ml/liter)/8760 hr/yr$

 U_W = Annual water consumption by the maximum adult, liter/yr

D_W = Dilution factor from the near field area to the nearest potable water intake, 1.0

Uf = Adult fish consumption rate, 21 kg/yr (Table E-5 of Regulatory Guide 1.109)

BF_i = Bioaccumulation factor for radionuclide i in fish, pCi/kg per pCi/liter (TABLE 4-2 taken from Table A-1 of Regulatory Guide 1.109)

 DF_i = Adult ingestion dose conversion factor for radionuclide i,

total body or critical organ, mrem/pCi (TABLE 4-3 taken from Table E-11 of Regulatory Guide 1.109)

TABLE 4-1 contains values for Aii as calculated by equation (4-2).

4.4 LIQUID EFFLUENT DOSE PROJECTION CALCULATIONS

The 31 day projected dose shall be calculated using the following equation:

$$D_{pj} = (D_j * p) + D_{aj}$$
 (4-3)

Where:

 D_{pj} = The 31 day projected dose by organ j.

Dj = Total dose (mrem) for all valid release points for the release period (usually quarter) by organ j.

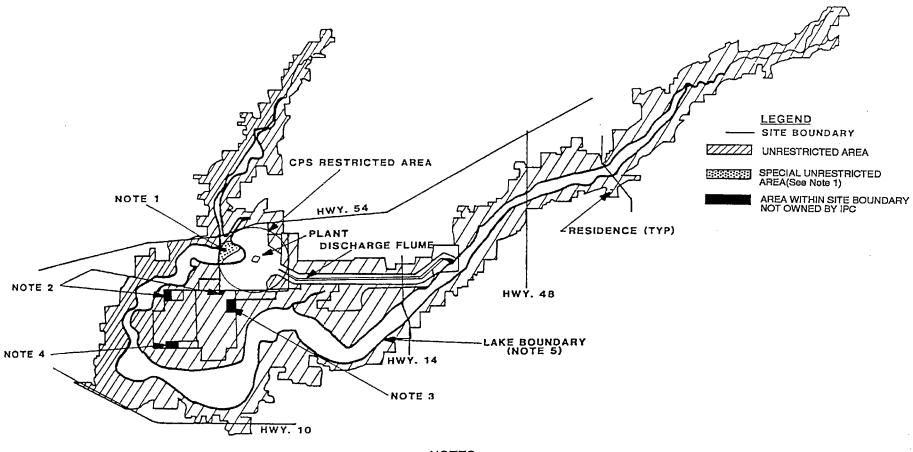
P = The projection factor which is the results of 31 divided by the number of days from the start of the quarter to the end of the release.

D_{aj} = Additional anticipated dose for gaseous release by organ j and quarter of release.

4.5 TEMPORARY LIQUID RADWASTE HOLD-UP TANKS

The use of temporary liquid radwaste hold-up tanks may occur at CPS. To comply with Operational Requirements Manual (ORM) 2.4.4, the curie limit for liquid radwaste stored in such tanks may be calculated using the methodology presented in Appendix B of NUREG-0133 (BWR-RATAFR code), but limited to less than or equal to 10 curies, excluding tritium and dissolved or entrained noble gases.

FIGURE 4-1
UNRESTRICTED AREA BOUNDARY FOR LIQUID EFFLUENTS



<u>NOTES</u>

- 1. The Area in the Lake Between the Buoys and the Exclusion Area Boundary Is Unrestricted at this Time. But Will Be Controlled if Plant Effluent Conditions Warrant Closure.
- 2. Land Parcel Not Owned by Clinton Power Station, Includes Residences.
- 3. Land Parcel Not Owned by Clinton Power Station, Oil Company Pipeline Pumping Station.
- 4. Land Parcel Not Owned by Clinton Power Station, Agricultural Use.

5. The Lake Shoreline Is Approximately 690 ft. MsI Elevation Line.

TABLE 4-1 ADULT INGESTION DOSE COMMITMENT FACTORS - A_{ij} (mrem/hr per μ Ci/ml) Page 1 of 2

ISOTOPE	BONE	LIVER	T.BODY	THYROID	KIDNEY	LUNG	GI-LLI
H-3	NO DATA	2.26E-01	2.26E-01	2.26E-01	2.26E-01	2.26E-01	2.26E-01
C-14	3.12E+04	6.24E+03	6.24E+03	6.24E+03	6.24E+03	6.24E+03	6.24E+03
NA-24	4.06E+02	4.06E+02	4.06E+02	4.06E+02	4.06E+02	4.06E+02	4.06E+02
P-32	1.39E+06	8.62E+04	5.36E+04	NO DATA	NO DATA	NO DATA	1.56E+05
CR-51	NO DATA	NO DATA	1.27E+00	7.60E-01	2.80E-01	1.68E+00	3.20E+02
MN-54	NO DATA	4.37E+03	8.34E+02	NO DATA	1.30E+03	NO DATA	1.34E+04
MN-56	NO DATA	1.10E+02	1.95E+01	NO DATA	1.40E+02	NO DATA	3.51E+03
FE-55	6.57E+02	4.54E+02	1.06E+02	NO DATA	NO DATA	2.53E+02	2.60E+02
FE-59	1.04E+03	2.44E+03	9.34E+02	NO DATA	NO DATA	6.81E+02	8.13E+03
CO-58	NO DATA	8.90E+01	2.00E+02	NO DATA	NO DATA	NO DATA	1.80E+03
CO-60	NO DATA	2.56E+02	5.64E+02	NO DATA	NO DATA	NO DATA	4.80E+03
NI-63	3.11E+04	2.15E+03	1.04E+03	NO DATA	NO DATA	NO DATA	4.49E+02
NI-65	1.26E+02	1.64E+01	7.48E+00	NO DATA	NO DATA	NO DATA	4.16E+02
CU-64	NO DATA	9.97E+00	4.67E+00	NO DATA	2.51E+01	NO DATA	8.48E+02
ZN-65	2.31E+04	7.36E+04	3.33E+04	NO DATA	4.92E+04	NO DATA	4.64E+04
ZN-69	4.92E+01	9.42E+01	6.55E+00	NO DATA	6.12E+01	NO DATA	1.41E+01
BR-83	NO DATA	NO DATA	4.03E+01	NO DATA	NO DATA	NO DATA	5.81E+01
BR-84	NO DATA	NO DATA	5.23E+01	NO DATA	NO DATA	NO DATA	4.10E-04
BR-85	NO DATA	NO DATA	2.15E+00	NO DATA	NO DATA	NO DATA	LT 1E-15*
RB-86	NO DATA	1.01E+05	4.70E+04	NO DATA	NO DATA	NO DATA	1.99E+04
RB-88	NO DATA	2.89E+02	1.53E+02	NO DATA	NO DATA	NO DATA	4.00E-09
RB-89	NO DATA	1.92E+02	1.35E+02	NO DATA	NO DATA	NO DATA	1.11E-11
SR-89	2.21E+04	NO DATA	6.34E+02	NO DATA	NO DATA	NO DATA	3.54E+03
SR-90	5.43E+05	NO DATA	1.33E+05	NO DATA	NO DATA	NO DATA	1.57E+04
SR-91	4.06E+02	NO DATA	1.64E+01	NO DATA	NO DATA	NO DATA	1.94E+03
SR-92	1.54E+02	NO DATA	6.67E+00	NO DATA	NO DATA	NO DATA	3.05E+03
Y-90	5.75E-01	NO DATA	1.54E-02	NO DATA	NO DATA	NO DATA	6.10E+03
Y-91m	5.43E-03	NO DATA	2.10E-04	NO DATA	NO DATA	NO DATA	1.60E-02
Y-91	8.42E+00	NO DATA	2.25E-01	NO DATA	NO DATA	NO DATA	4.64E+03
Y-92	5.05E-02	NO DATA	1.48E-03	NO DATA	NO DATA	NO DATA	8.84E+02
Y-93	1.60E-01	NO DATA	4.42E-03	NO DATA	NO DATA	NO DATA	5.08E+03
ZR-95	2,40E-01	7.69E-02	5.20E-02	NO DATA	1.21E-01	NO DATA	2.44E+02
ZR-97	1.32E-02	2.67E-03	1.22E-03	NO DATA	4.04E-03	NO DATA	8.28E+02
NB-95	4.46E+02	2.48E+02	1.33E+02	NO DATA	2.45E+02	NO DATA	1.51E+06
MO-99	NO DATA	1.03E+02	1.96E+01	NO DATA	2.33E+02	NO DATA	2.39E+02
TC-99m	8.86E-03	2.50E-02	3.19E-01	NO DATA	3.80E-01	1.23E-02	1.48E+01
TC-101	9.11E-03	1.31E-02	1,29E-01	NO DATA	2.36E-01	6.70E-03	3.94E-14
RU-103	4.42E+00	NO DATA	1.90E+00	NO DATA	1.69E+01	NO DATA	5.16E+02
RU-105	3.68E-01	NO DATA	1.45E-01	NO DATA	4.76E+00	NO DATA	2.25E+02
RU-106	6.57E+01	NO DATA	8.32E+00	NO DATA	1.27E+02	NO DATA	4.25E+03
AG-110m		NO DATA	NO DATA	NO DATA		NO DATA	
TE-125m	2.57E+03	9.28E+02	3.43E+02	7.70E+02	1.04E+04	NO DATA	1.02E+04
TE-127m	6.47E+03	2.31E+03	7.89E+02	1.65E+03	2.63E+04	NO DATA	2.17E+04
TE-127111 TE-127	1.05E+02	3.77E+01	2.28E+01	7.79E+01	4.28E+02	NO DATA	8.30E+03
TE-127	1.10E+02	4.10E+03	1.74E+03	3.78E+03	4.59E+04	NO DATA	5.54E+04
	3.00E+01	1.13E+01	7.31E+00	2.30E+01	1.26E+02	NO DATA	2.26E+01
TE-129				1.28E+03		NO DATA	
TE-131m	1.65E+03 1.88E+01	8.09E+02 7.87E+00	6.74E+02 5.95E+00	1.55E+01	8.19E+03 8.25E+01	NO DATA	8.03E+04 2.67E+00
TE-131	1.00[+0]	7.07⊑+00	5.95E+00	1.00E+01	0.200+01	NO DATA	2.01 E+00

TABLE 4-1 ADULT INGESTION DOSE COMMITMENT FACTORS - A_{ij} (mrem/hr per μ Ci/ml) Page 2 of 2

ISOTOPE	BONE	LIVER	T.BODY	THYROID	KIDNEY	LUNG	GI-LLI
TE-132	2.41E+03	1.56E+03	1.46E+03	1.72E+03	1.50E+04	NO DATA	7.37E+04
I-130	2.71E+01	7.99E+01	3.15E+01	6.78E+03	1.25E+02	NO DATA	6.88E+01
<u>l-131</u>	1.49E+02	2.13E+02	1.22E+02	6.99E+04	3.66E+02	NO DATA	5.63E+01
I-132	7.28E+00	1.95E+01	6.81E+00	6.81E+02	3.10E+01	NO DATA	3.66E+00
I-133	5.09E+01	8.85E+01	2.70E+01	1.30E+04	1.54E+02	NO DATA	7.96E+01
I-134	3.80E+00	1.03E+01	3.69E+00	1.79E+02	1.64E+01	NO DATA	9.00E-03
I-135	1.59E+01	4.16E+01	1.53E+01	2.74E+03	6.67E+01	NO DATA	4.70E+01
CS-134	2.97E+05	7.07E+05	5.78E+05	NO DATA	2.29E+05	7.60E+04	1.24E+04
CS-136	3.11E+04	1.23E+05	8.84E+04	NO DATA	6.84E+04	9.37E+03	1.40E+04
CS-137	3.81E+05	5.21E+05	3.41E+05	NO DATA	1.77E+05	5.88E+04	1.01E+04
CS-138	2.64E+02	5.21E+02	2.58E+02	NO DATA	3.83E+02	3.78E+01	2.22E-03
BA-139	9.29E-01	6.60E-04	2.72E-02	NO DATA	6.18E-04	3.75E-04	1.65E+00
BA-140	1.94E+02	2.44E-01	1.27E+01	NO DATA	8.29E-02	1.40E-01	4.00E+02
BA-141	4.50E-01	3.40E-04	1.52E-02	NO DATA	3.16E-04	1.93E-04	2.12E-10
BA-142	2.04E-01	2.09E-04_	_ 1.28E-02 _	NO DATA	1.77E-04	1.18E- <u>0</u> 4	2.89E-19
LA-140	1.49E-01	7.53E-02	1.99E-02	NO DATA	NO DATA	NO DATA	5.53E+03
LA-142	7.65E-03	3.48E-03	8.66E-04	NO DATA	NO DATA	NO DATA	2.54E+01
CE-141	2.24E-02	1.51E-02	1.72E-03	NO DATA	7.03E-03	NO DATA	5.78E+01
CE-143	3.94E-03	2.92E+00	3.23E-04	NO DATA	1.28E-03	NO DATA	1.09E+02
CE-144	1.17E+00	4.88E-01	6.26E-02	NO DATA	2.89E-01	NO DATA	3.94E+02
PR-143	5.50E-01	2.20E-01	2.72E-02	NO DATA	1.27E-01	NO DATA	2.41E+03
PR-144	1.80E-03	7.47E-04	9.14E-05	NO DATA	4.21E-04	NO DATA	2.59E-10
ND-147	3.76E-01	4.34E-01	2.60E-02	NO DATA	2.54E-01	NO DATA	2.08E+03
W-187	2.95E+02	2.47E+02	8.63E+01	NO DATA	NO DATA	NO DATA	8.09E+04
NP-239	2.84E-02	2.80E-03	1.54E-03	NO DATA	8.72E-03	NO DATA	5.74E+02

Less than 1.00E-15

TABLE 4-2 BIOACCUMULATION FACTORS - BF_i (pCi/kg per pCi/liter)

ELEMENT	FRESHWATER FISH
Н	9.00E-01
С	4.60E+03
Na	1.00E+02
Р	1.00E+05
Cr	2.00E+02
Mn	4.00E+02
Fe	1.00E+02
Co	5.00E+01
Ni	1.00E+02
Cu	5.00E+01
Zn	2.00E+03
Br	4.20E+02
Rb	2.00E+03
Sr	3.00E+01
Υ	2.50E+01
Zr	3.30E+00
Nb	3.00E+04
Мо	1.00E+01
Тс	1.50E+01
Ru	1.00E+01
Rh	1.00E+01
Te	4.00E+02
1	1.50E+01
Cs	2.00E+03
Ва	4.00E+00
La	2.50E+01
Се	1.00E+00
Pr	2.50E+01
Nd	2.50E+01
W	1.20E+03
Np	1.00E+01

TABLE 4-3 ADULT INGESTION DOSE FACTORS -DF_i (mrem/pCi ingested) Page 1 of 2

ISOTOPE	BONE	LIVER	T.BODY	THYROID	KIDNEY	LUNG	GI-LLI
H-3	NO DATA	1.05E-07	1.05E-07	1.05E-07	1.05E-07	1.05E-07	1.05E-07
C-14	2.84E-06	5.68E-07	5.68E-07	5.68E-07	5.68E-07	5.68E-07	5.68E-07
NA-24	1.70E-06	1.70E-06	1.70E-06	1.70E-06	1.70E-06	1.70E-06	1.70E-06
P-32	1.93E-04	1.20È-05	7.46E-06	NO DATA	NO DATA	NO DATA	2.17E-05
CR-51	NO DATA	NO DATA	2.66E-09	1.59E-09	5.86E-10	3.53E-09	6.69E-07
MN-54	NO DATA	4.57E-06	8.72E-07	NO DATA	1.36E-06	NO DATA	1.40E-05
MN-56	NO DATA		2.04E-08	NO DATA	1.46E-07	NO DATA	3.67E-06
FE-55	2.75E-06	1.90E-06	4.43E-07	NO DATA	NO DATA	1.06E-06	1.09E-06
FE-59	4.34E-06	1.02E-05	3.91E-06	NO DATA	NO DATA	2.85E-06	3.40E-05
CO-58	NO DATA	7.45E-07	1.67E-06	NO DATA	NO DATA	NO DATA	1.51E-05
CO-60	NO DATA	2.14E-06	4.72E-06	NO DATA	NO DATA	NO DATA	4.02E-05
NI-63	1.30E-04	9.01E-06	4.36E-06	NO DATA	NO DATA	NO DATA	1.88E-06
NI-65	5.28E-07	6.86E-08	3.13E-08	NO DATA	NO DATA	NO DATA	1.74E-06
CU-64	NO DATA	8.33E-08	3.91E-08	NO DATA	2.10E-07	NO DATA	7.10E-06
ZN-65	4.84E-06	1.54E-05	6.96E-06	NO DATA	1.03E-05	NO DATA	9.70E-06
ZN-69	1.03E-08	1.97E-08	1.37E-09	NO DATA	1.28E-08	NO DATA	2.96E-09
BR-83	NO DATA	NO DATA	4.02E-08	NO DATA	NO DATA	NO DATA	5.79E-08
BR-84	NO DATA	NO DATA	5.21E-08	NO DATA	NO DATA	NO DATA	4.09E-13
BR-85	NO DATA	NO DATA	2.14E-09	NO DATA	NO DATA	NO DATA	LT 1E-24*
RB-86	NO DATA	2.11E-05	9.83E-06	NO DATA	NO DATA	NO DATA	4.16E-06
RB-88	NO DATA	6.05E-08	3.21E-08	NO DATA	NO DATA	NO DATA	8.36E-19
RB-89	NO DATA	4.01E-08	2.82E-08	NO DATA	NO DATA	NO DATA	2.33E-21
SR-89	3.08E-04	NO DATA	8.84E-06	NO DATA	NO DATA	NO DATA	4.94E-05
SR-90	7.58E-03	NO DATA	1.86E-03	NO DATA	NO DATA	NO DATA	2.19E-04
SR-91	5.67E-06	NO DATA	2.29E-07	NO DATA	NO DATA	NO DATA	2.70E-05
SR-92	2.15E-06	NO DATA	9.30E-08	NO DATA	NO DATA	NO DATA	4.26E-05
Y-90	9.62E-09	NO DATA	2.58E-10	NO DATA	NO DATA	NO DATA	1.02E-04
Y-91m	9.09E-11	NO DATA	3.52E-12	NO DATA	NO DATA	NO DATA	2.67E-10
Y-91	1.41E-07	NO DATA	3.77E-09	NO DATA	NO DATA	NO DATA	7.76E-05
Y-92	8.45E-10	NO DATA	2.47E-11	NO DATA	NO DATA	NO DATA	1.48E-05
Y-93	2.68E-09	NO DATA	7.40E-11	NO DATA	NO DATA	NO DATA	8.50E-05
ZR-95	3.04E-08	9.75E-09	6.60E-09	NO DATA	1.53E-08	NO DATA	3.09E-05
ZR-97	1.68E-09	3.39E-10	1.55E-10	NO DATA	5.12E-10	NO DATA	1.05E-04
NB-95	6.22E-09	3.46E-09	1.86E-09	NO DATA	3.42E-09	NO DATA	2.10E-05
MO-99	NO DATA	4.31E-06	8.20E-07	NO DATA	9.76E-06	NO DATA	9.99E-06
TC-99m	2.47E-10	6.98E-10	8.89E-09	NO DATA	1.06E-08	3.42E-10	4.13E-07
TC-101	2.54E-10	3.66E-10	3.59E-09	NO DATA	6.59E-09	1.87E-10	1.10E-21
RU-103	1.85E-07	NO DATA	7.97E-08	NO DATA	7.06E-07	NO DATA	2.16E-05
RU-105	1.54E-08	NO DATA	6.08E-09	NO DATA	1.99E-07	NO DATA	9.42E-06
RU-106	2.75E-06	NO DATA	3.48E-07	NO DATA	5.31E-06	NO DATA	1.78E-04
AG-110m	1.60E-07	1.48E-07	8.79E-08	NO DATA	2.91E-07	NO DATA	6.04E-05
TE-125m	2.68E-06	9.71E-07	3.59E-07	8.06E-07	1.09E-05	NO DATA	1.07E-05
TE-127m	6.77E-06	2.42E-06	8.25E-07	1.73E-06	2.75E-05	NO DATA	2.27E-05
TE-12711	1.10E-07	3.95E-08	2.38E-08	8.15E-08	4.48E-07	NO DATA	8.68E-06
TE-127	1.15E-05	4.29E-06	1.82E-06	3.95E-06	4.80E-05	NO DATA	5.79E-05
TE-129	3.14E-08	1.18E-08	7.65E-09	2.41E-08	1.32E-07	NO DATA	2.37E-08
TE-129	1.73E-06	8.46E-07	7.05E-09 7.05E-07	1.34E-06	8.57E-06	NO DATA	8.40E-05
TE-131	1.97E-08	8.23E-09	6.22E-09	1.62E-08	8.63E-08	NO DATA	2.79E-09
11 101	1.07 L-00		0.EEL-03	1.021-00	0.00L-00	NO DATA	Z.10L-03

TABLE 4-3 ADULT INGESTION DOSE FACTORS - DF (mrem/pCi ingested) Page 2 of 2

ISOTOPE	BONE	LIVER	T.BODY	THYROID	KIDNEY	LUNG	GI-LLI
TE-132	2.52E-06	1.63E-06	1.53E-06	1.80E-06	1.57E-05	NO DATA	7.71E-05
1-130	7.56E-07	2.23E-06	8.80E-07	1.89E-04	3.48E-06	NO DATA	1.92E-06
I-131	4.16E-06	5.95E-06	3.41E-06	1.95E-03	1.02E-05	NO DATA	1.57E-06
I-132	2.03E-07	5.43E-07	1.90E-07	1.90E-05	8.65E-07	NO DATA	1.02E-07
I-133	1.42E-06	2.47E-06	7.53E-07	3.63E-04	4.31E-06	NO DATA	2.22E-06
I-134	1.06E-07	2.88E-07	1.03E-07	4.99E-06	4.58E-07	NO DATA	2.51E-10
I-135	4.43E-07	1.16E-06	4.28E-07	7.65E-05	1.86E-06	NO DATA	1.31E-06
CS-134	6.22E-05	1.48E-04	1.21E-04	NO DATA	4.79E-05	1.59E-05	2.59E-06
CS-136	6.51E-06	2.57E-05	1.85E-05	NO DATA	1.43E-05	1.96E-06	2.92E-06
CS-137	7.97E-05	1.09E-04	7.14E-05	NO DATA	3.70E-05	1.23E-05	2.11E-06
CS-138	5.52E-08	1.09E-07	5.40E-08	NO DATA	8.01E-08	7.91E-09	4.65E-13
BA-139	9.70E-08	6.91E-11	2.84E-09	NO DATA	6.46E-11	3.92E-11	1.72E-07
BA-140	2.03E-05	2.55E-08	1.33E-06	NO DATA	8.67E-09	1.46E-08	4.18E-05
BA-141	4.71E-08	3.56E-11	1.59E-09	NO DATA	3.31E-11	2.02E-11	2.22E-17
BA-142	2.13E-08	2.19E-11	1.34E-09	NO DATA	1.85E-11	1.24E-11	3.00E-26
LA-140	2.50E-09	1.26E-09	3.33E-10	NO DATA	NO DATA	NO DATA'	9.25E-05
LA-142	1.28E-10	5.82E-11	1.45E-11	NO DATA	NO DATA	NO DATA	4.25E-07
CE-141	9.36E-09	6.33E-09	7.18E-10	NO DATA	2.94E-09	NO DATA	2.42E-05
CE-143	1.65E-09	1.22E-06	1.35E-10	NO DATA	5.37E-10	NO DATA	4.56E-05
CE-144	4.88E-07	2.04E-07	2.62E-08	NO DATA	1.21E-07	NO DATA	1.65E-04
PR-143	9.20E-09	3.69E-09	4.56E-10	NO DATA	2.13E-09	NO DATA	4.03E-05
PR-144	3.01E-11	1.25E-11	1.53E-12	NO DATA	7.05E-12	NO DATA	4.33E-18
ND-147	6.29E-09	7.27E-09	4.35E-10	NO DATA	4.25E-09	NO DATA	3.49E-05
W-187	1.03E-07	8.61E-08	3.01E-08	NO DATA	NO DATA	NO DATA	2.82E-05
NP-239	1.19E-09	1.17E-10	6.45E-11	NO DATA	3.65E-10	NO DATA	2.40E-05

Less than 1.00E-24

5.0 <u>RADIOACTIVE GASEOUS EFFLUENTS</u>

5.1 INTRODUCTION

Gaseous effluents from CPS are released on both a batch and continuous basis. Gaseous effluents are normally discharged on a long-term basis. High volume Continuous Containment Purge and mechanical vacuum pump discharge may be considered short-term releases.

There are two gaseous effluent release points to the environment: the Common Station HVAC Stack and the Standby Gas Treatment System (SGTS) Stack. The height of these stacks is such that all gaseous effluents are treated as mixed-mode releases. The SGTS is an Engineered Safety Feature filter system utilized following an accident to reduce iodine and particulate activity in gases leaking from the primary containment and which are potentially present in the secondary containment. The Common Station HVAC Stack ("HVAC Stack") receives process and ventilation exhaust from the following inputs:

- a. Continuous Containment Purge (CCP)
- b. Containment Building Ventilation
- c. Turbine Building Ventilation
- d. Radwaste Building Ventilation
- e. Auxiliary Building Ventilation
- f. Fuel Building Ventilation
- g. Auxiliary Building Refrigerant Purge
- h. Laboratory Ventilation System
- i. Counting/Equipment Decon Rooms Ventilation
- j. Steam Packing Exhauster
- k. Mechanical Vacuum Pump
- I. Drywell Purge

The effluent exiting the SGTS stack is monitored at the SGTS stack and the combined inputs to the HVAC stack are monitored at the HVAC stack. All inputs to the HVAC Stack, with the exception of input numbers g through j, can be monitored prior to entering the stack.

FIGURE 5-1 delineates the CPS site boundary for implementation of gaseous effluent 10CFR20 and 10CFR50, Appendix I Release Rate Limits.

5.2 TECHNICAL SPECIFICATION RELEASE RATE LIMITS

The Operation and Surveillance Requirements concerning Technical Specification Release Rate Limits are specified in Part I RECS Section 3/4.4.1. Dose Rate calculations for ensuring compliance with these limits are discussed in Sections 5.3 and 5.4, below.

5.3 DOSE RATE DUE TO NOBLE GASES

In order to comply with Part I RECS Section 3.4.1.1.(a), the dose rate at or beyond the site boundary due to noble gases shall be calculated as follows:

$$D_{t} = \sum_{i} K_{i} * shf * \sum_{v} [(X/Q)_{vr} * Q_{iv}]$$
 (5-1)

= total body dose rate at time of release, mrem/year

$$D_{S} = \sum_{i} shf * (Li + 1.1M_{i}) * \sum_{v} [(X/Q)_{vr} * Q_{iv}]$$
 (5-2)

= skin dose rate at time of release, mrem/year

The terms in the above equations are defined in section 5.4.

5.4 DOSE RATE DUE TO RADIOIODINES, PARTICULATES AND TRITIUM

In order to comply with Part I RECS Section 3.4.1.1(b), organ dose rates due to radioiodines (I-131, I-133), particulates with half-lives > 8 days and tritium shall be calculated as follows:

$$D_{j} = \Sigma[P_{ij} * Q_{ivm} * (X/Q)_{v}]$$
 (5-3)

= organ dose rate at time of release, mrem/yr

The terms used in equations (5-1) through (5-3) are defined as follows:

K_i = The total body dose factor due to gamma emissions for each identified noble gas radionuclide i, mrem/yr per μCi/m³ from TABLE 5-1

L_i = The skin dose factor due to beta emissions for each identified noble gas radionuclide i, mrem/vr per μCi/m³ from TABLE 5-1

 M_i = The air dose factor due to gamma emissions for each identified noble gas radionuclide i, mrad/yr per μ Ci/m³ (1.1 mrem/mrad converts air dose to skin dose) from TABLE 5-1

Shf = Noble gas shielding factor, which is set to 1

 P_{ij} = The dose factor for non-noble gas radionuclide i and organ j which includes pathway transport parameters, receptor usage factors and the dosimetry of the exposure. The dose factors for the inhalation, mrem/yr per μ Ci/m³, pathway are listed in TABLE 5-2 (CHILD).

Dose factors are based on NUREG-0133, Section 5.2.1.1 assumptions unless otherwise stated.

 Q_{iV} = The release rate of noble gas radionuclide i in gaseous effluent from mixed-mode release points, $\mu Ci/sec$

Q_{ivm} = The release rate of non-noble gas radionuclide i in gaseous effluent from mixed-mode release points, μCi/sec

 $(X/Q)_{vr}$ = The highest value of the annual atmospheric dispersion factor from release point v at the site boundary, for all sectors, (sec/m³).

 $(X/Q)_v =$ The highest calculated average relative concentration (X/Q) for any area at or beyond the site boundary from mixed-mode release point v, sec/m³.

D_j is calculated for each of six organs and the total body; the maximum D_j value is then used to determine compliance with Part I RECS Section 3.4.1.1(b).

The factors K_i, L_i, and M_i relate the radionuclide airborne concentrations to various dose rates assuming a semi-infinite cloud. These factors are listed in TABLE 5-1 and were obtained from Table B-1 of Regulatory Guide 1.109 after multiplying the values by the conversion 10⁶ pCi/μCi.

10CFR20 organ dose rate calculations are limited to the inhalation pathway only. Part I RECS Section 3.4.1.1(a) is applicable to the unrestricted area location characterized by the $(X/Q)_v$ value that results in the maximum total body or skin dose commitment. Should the total body and skin locations differ, the selected location shall be that which minimizes allowable release rates.

There are unrestricted areas within the CPS site boundary that are utilized by members of the public for residences, farming, recreation and camping. These areas are identified in TABLE 5-3. TABLE 5-3 will be revised to remain consistent with the most recent land use census.

TABLE 5-1
DOSE FACTORS FOR NOBLE GASES AND DAUGHTERS*

Radionuclide	Total Body Dose Factor, K _i	Skin Dose Factor, Li	Gamma Air Dose Factor, Mi	Beta Air Dose Factor, Ni
	(mrem/yr per μCi/m ³)	(mrem/yr per μCi/m ³)	(mrad/yr per μCi/m ³)	(mrad/yr per μCi/m ³)
Kr-85m	1.17E+03	1.46E+03	1.23E+03	1.97E+03
Kr-85	1.61E+01	1.34E+03	1.72E+01	1.95E+03
Kr-87	5.92E+03	9.73E+03	6.17E+03	1.03E+04
Kr-88	1.47E+04	2.37E+03	1.52E+04	2.93E+03
Kr-89	1.66E+04	1.01E+04	1.73E+04	1.06E+04
Kr-90	1.56E+04	7.29E+03	1.63E+04	7.83E+03
Xe-131m	9.15E+01	4.76E+02	1.56E+02	1.11E+03
Xe-133m	2.51E+02	9.94E+02	3.27E+02	1.48E+03
Xe-133	2.94E+02	3.06E+02	3.53E+02	1.05E+03
Xe-135m	3.12E+03	7.11E+02	3.36E+03	7.39E+02
Xe-135	1.81E+03	1.86E+03	1.92E+03	2.46E+03
Xe-137	1.42E+03	1.22E+04	1.51E+03	1.27E+04
Xe-138	8.83E+03	4.13E+03	9.21E+03	4.75E+03
Ar-41	8.84E+03	2.69E+03	9.30E+03	3.28E+03

^{*} The listed dose factors are for radionuclides that may be detected in gaseous effluents.

TABLE 5-2 INHALATION PATHWAY DOSE RATE FACTORS (CHILD) - P_{ij} (mrem/yr per $\mu Ci/m^3$)

H-3	ORGAN ISOTOPE	BONE	LIVER	T.BODY	THYROID	KIDNEY	LUNG	GI-LLI
CR-51 NO DATA NO DATA 1.54E+02 8.55E+01 2.43+01 1.70E+04 1.08E+03 MN-54 NO DATA 4.29E+04 9.51E+03 NO DATA 1.00E+04 1.58E+06 2.29E+04 FE-59 2.07E+04 2.52E+04 7.77E+03 NO DATA NO DATA 1.11E+05 2.87E+03 FE-59 2.07E+04 3.34E+04 1.67E+04 NO DATA NO DATA 1.11E+06 3.48E+04 CO-60 NO DATA 1.31E+04 2.26E+04 NO DATA NO DATA 1.11E+06 3.48E+04 CO-60 NO DATA 1.31E+04 2.26E+04 NO DATA NO DATA 7.07E+06 9.62E+04 NI-63 8.21E+05 4.63E+04 2.80E+04 NO DATA NO DATA 7.07E+06 6.33E+03 ZN-65 4.26E+04 1.13E+05 7.03E+04 NO DATA NO DATA 7.04E+04 9.95E+05 1.63E+04 RB-86 NO DATA 1.19E+05 1.72E+04 NO DATA NO DATA 2.16E+06 1.67E+05 SR	H-3	NO DATA	1.12E+03	1.12E+03	1.12E+03	1.12E+03	1.12E+03	1.12E+03
MN-54 NO DATA	P-32	2.60E+06	1.14E+05	9.88E+04	NO DATA	NO DATA		4.22E+04
FE-55	CR-51	NO DATA	NO DATA	1.54E+02	8.55E+01			
FE-59	MN-54	NO DATA	4.29E+04	9.51E+03	NO DATA	1.00E+04	1.58E+06	2.29E+04
CO-58 NO DATA 1.77E+03 3.16E+03 NO DATA NO DATA 1.11E+06 3.44E+04 CO-60 NO DATA 1.31E+04 2.26E+04 NO DATA NO DATA 7.07E+06 9.62E+04 NI-63 8.21E+05 4.63E+04 2.28E+04 NO DATA NO DATA 2.75E+05 6.33E+03 ZN-65 4.26E+04 1.13E+05 7.03E+04 NO DATA 7.14E+04 9.95E+05 1.63E+04 RB-86 NO DATA 1.98E+05 1.14E+05 NO DATA NO DATA NO DATA NO DATA 1.06E+06 1.67E+05 SR-89 5.99E+05 NO DATA 6.49E+06 NO DATA NO DATA 1.48E+07 3.43E+05 Y-90 4.11E+03 NO DATA 1.11E+02 NO DATA NO DATA 2.62E+05 2.88E+05 Y-91 9.14E+05 NO DATA 2.44E+04 NO DATA NO DATA 2.23E+06 6.11E+04 NB-95 2.33E+04 9.18E+03 6.55E+03 NO DATA 3.92E+02 1.35E+05 1.27E+05	FE-55	4.74E+04	2.52E+04	7.77E+03				
CO-60	FE-59	2.07E+04	3.34E+04	1.67E+04	NO DATA	NO DATA	1.27E+06	7.07E+04
NI-63 8.21E+05	CO-58	NO DATA	1.77E+03	3.16E+03			1.11E+06	
ZN-65	CO-60	NO DATA	1.31E+04	2.26E+04	NO DATA	NO DATA	7.07E+06	9.62E+04
RB-86	NI-63	8.21E+05	4.63E+04	2.80E+04	NO DATA	NO DATA	2.75E+05	6.33E+03
SR-89 5.99E+05 NO DATA 1.72E+04 NO DATA NO DATA 2.16E+06 1.67E+05 SR-90 1.01E+08 NO DATA 6.49E+06 NO DATA NO DATA 1.48E+07 3.43E+05 Y-90 4.11E+03 NO DATA 1.11E+02 NO DATA NO DATA 2.68E+05 Y-91 9.14E+05 NO DATA 2.44E+04 NO DATA NO DATA 2.63+06 1.84E+05 ZR-95 1.90E+05 4.18E+04 3.70E+04 NO DATA 5.96E+04 2.23E+06 6.11E+04 NB-95 2.35E+04 9.18E+03 6.55E+03 NO DATA 8.62E+03 6.14E+05 3.70E+04 MO-99 NO DATA 1.72E+02 4.26E+01 NO DATA 8.02E+02 1.35E+05 1.27E+03 RU-103 2.79E+03 NO DATA 1.07E+03 NO DATA 7.03E+04 6.62E+05 4.48E+04 RU-103 2.79E+03 NO DATA 1.07E+03 NO DATA 1.84E+05 1.43E+07 4.29E+05 AG-110m 1.69E+04 1.1	ZN-65	4.26E+04	1.13E+05	7.03E+04	NO DATA	7.14E+04	9.95E+05	1.63E+04
SR-90 1.01E+08 NO DATA 6.49E+06 NO DATA NO DATA 1.48E+07 3.43E+05 Y-90 4.11E+03 NO DATA 1.11E+02 NO DATA NO DATA 2.62E+05 2.68E+05 ZR-95 1.90E+05 NO DATA 2.44E+04 NO DATA 5.96E+04 2.23E+06 6.11E+04 NB-95 2.35E+04 9.18E+03 6.55E+03 NO DATA 8.62E+03 6.14E+05 3.70E+04 MO-99 NO DATA 1.72E+02 4.26E+01 NO DATA 3.92E+02 1.35E+05 1.27E+05 TC-99m 1.78E-03 3.48E-03 5.77E-02 NO DATA 7.03E+03 6.62E+05 4.81E+03 RU-103 2.79E+03 NO DATA 1.07E+03 NO DATA 7.03E+03 6.62E+05 4.48E+04 RU-106 1.36E+05 NO DATA 1.69E+04 NO DATA 1.84E+05 1.43E+07 4.29E+05 AG-110m 1.69E+04 1.14E+04 9.14E+03 NO DATA 2.12E+04 5.48E+06 1.00E+05 TE-129m	RB-86	NO DATA	1.98E+05	1.14E+05	NO DATA	NO DATA	NO DATA	7.99E+03
Y-90 4.11E+03 NO DATA 1.11E+02 NO DATA NO DATA 2.68E+05 2.68E+05 Y-91 9.14E+05 NO DATA 2.44E+04 NO DATA NO DATA 2.63+06 1.84E+05 ZR-95 1.90E+05 4.18E+04 3.70E+04 NO DATA 8.96E+03 6.14E+05 3.70E+04 MB-95 2.35E+04 9.18E+03 6.55E+03 NO DATA 8.62E+03 6.14E+05 3.70E+04 MO-99 NO DATA 1.72E+02 4.26E+01 NO DATA 3.92E+02 1.35E+05 1.27E+05 TC-99m 1.78E+03 3.48E+03 5.77E+02 NO DATA 5.07E+02 9.51E+02 4.81E+03 RU-106 1.36E+05 NO DATA 1.07E+03 NO DATA 7.03E+03 6.62E+05 4.48E+04 RU-106 1.36E+05 NO DATA 1.69E+04 NO DATA 1.84E+05 1.43E+07 4.29E+05 AG-110m 1.69E+04 1.14E+04 9.14E+03 NO DATA 2.12E+04 5.48E+06 1.00E+05 TE-129m	SR-89	5.99E+05	NO DATA	1.72E+04	NO DATA	NO DATA	2.16E+06	1.67E+05
Y-91 9.14E+05 NO DATA 2.44E+04 NO DATA NO DATA 2.63+06 1.84E+05 ZR-95 1.90E+05 4.18E+04 3.70E+04 NO DATA 5.96E+04 2.23E+06 6.11E+04 MB-95 2.35E+04 9.18E+03 6.55E+03 NO DATA 8.62E+03 6.14E+05 3.70E+04 MO-99 NO DATA 1.72E+02 4.26E+01 NO DATA 3.92E+02 1.35E+05 1.27E+05 TC-99m 1.78E-03 3.48E-03 5.77E-02 NO DATA 5.07E-02 9.51E+02 4.81E+03 RU-103 2.79E+03 NO DATA 1.07E+03 NO DATA 7.03E+03 6.62E+05 4.48E+04 RU-106 1.36E+05 NO DATA 1.69E+04 NO DATA 1.84E+05 1.43E+07 4.29E+05 AG-110m 1.69E+04 1.14E+04 9.14E+02 1.92E+03 NO DATA 4.77E+05 3.38E+06 TE-125m 6.73E+04 2.33E+03 9.14E+02 1.92E+03 NO DATA 4.77E+05 3.38E+04 TE-127m	SR-90	1.01E+08	NO DATA	6.49E+06	NO DATA	NO DATA	1.48E+07	3.43E+05
ZR-95 1.90E+05 4.18E+04 3.70E+04 NO DATA 5.96E+04 2.23E+06 6.11E+04 NB-95 2.35E+04 9.18E+03 6.55E+03 NO DATA 8.62E+03 6.14E+05 3.70E+04 MO-99 NO DATA 1.72E+02 4.26E+01 NO DATA 3.92E+02 1.35E+05 1.27E+05 TC-99m 1.78E-03 3.48E-03 5.77E-02 NO DATA 5.07E-02 9.51E+02 4.81E+03 RU-103 2.79E+03 NO DATA 1.07E+03 NO DATA 7.03E+03 6.62E+05 4.48E+04 RU-106 1.36E+05 NO DATA 1.69E+04 NO DATA 1.84E+05 1.43E+07 4.29E+05 AG-110m 1.69E+04 1.14E+04 9.14E+03 NO DATA 2.12E+04 5.48E+06 1.00E+05 TE-125m 6.73E+04 2.33E+03 9.14E+02 1.92E+03 NO DATA 4.77E+05 3.38E+04 TE-127m 2.49E+04 6.85E+03 3.04E+03 6.33E+03 5.03E+04 1.76E+06 1.82E+05 I-130 <td>Y-90</td> <td>4.11E+03</td> <td>NO DATA</td> <td>1.11E+02</td> <td>NO DATA</td> <td>NO DATA</td> <td>2.62E+05</td> <td>2.68E+05</td>	Y-90	4.11E+03	NO DATA	1.11E+02	NO DATA	NO DATA	2.62E+05	2.68E+05
NB-95	Y-91	9.14E+05	NO DATA	2.44E+04	NO DATA	NO DATA	2.63+06	1.84E+05
MO-99 NO DATA 1.72E+02 4.26E+01 NO DATA 3.92E+02 1.35E+05 1.27E+05 TC-99m 1.78E-03 3.48E-03 5.77E-02 NO DATA 5.07E-02 9.51E+02 4.81E+03 RU-103 2.79E+03 NO DATA 1.07E+03 NO DATA 7.03E+03 6.62E+05 4.48E+04 RU-106 1.36E+05 NO DATA 1.69E+04 NO DATA 1.84E+05 1.43E+07 4.29E+05 AG-110m 1.69E+04 1.14E+04 9.14E+03 NO DATA 2.12E+04 5.48E+06 1.00E+05 TE-125m 6.73E+04 2.33E+03 9.14E+02 1.92E+03 NO DATA 4.77E+05 3.38E+04 TE-127m 2.49E+04 8.56E+03 3.04E+03 6.36E+04 1.48E+06 7.14E+04 TE-129m 1.92E+04 6.85E+03 3.04E+03 6.33E+03 5.03E+04 1.76E+06 1.82E+05 I-130 8.18E+03 1.64E+04 8.44E+03 1.85E+06 2.45E+04 NO DATA 2.84E+03 I-132 2.12E+03<	ZR-95	1.90E+05	4.18E+04	3.70E+04	NO DATA	5.96E+04	2.23E+06	6.11E+04
TC-99m 1.78E-03 3.48E-03 5.77E-02 NO DATA 5.07E-02 9.51E+02 4.81E+03 RU-103 2.79E+03 NO DATA 1.07E+03 NO DATA 7.03E+03 6.62E+05 4.48E+04 RU-106 1.36E+05 NO DATA 1.69E+04 NO DATA 1.84E+05 1.43E+07 4.29E+05 AG-110m 1.69E+04 1.14E+04 9.14E+02 1.92E+03 NO DATA 4.77E+05 3.38E+04 TE-125m 6.73E+04 2.33E+03 9.14E+02 1.92E+03 NO DATA 4.77E+05 3.38E+04 TE-127m 2.49E+04 8.56E+03 3.03E+03 6.07E+03 6.36E+04 1.48E+06 7.14E+04 TE-129m 1.92E+04 6.85E+03 3.04E+03 6.33E+03 5.03E+04 1.76E+06 1.82E+05 I-130 8.18E+03 1.64E+04 8.44E+03 1.85E+06 2.45E+04 NO DATA 2.84E+03 I-131 4.81E+04 4.07E+03 1.88E+03 1.94E+05 6.25E+03 NO DATA 3.20E+03 I-132					NO DATA		6.14E+05	3.70E+04
TC-99m 1.78E-03 3.48E-03 5.77E-02 NO DATA 5.07E-02 9.51E+02 4.81E+03 RU-103 2.79E+03 NO DATA 1.07E+03 NO DATA 7.03E+03 6.62E+05 4.48E+04 RU-106 1.36E+05 NO DATA 1.69E+04 NO DATA 1.84E+05 1.43E+07 4.29E+05 AG-110m 1.69E+04 1.14E+04 9.14E+02 1.92E+03 NO DATA 4.77E+05 3.38E+04 TE-125m 6.73E+04 2.33E+03 9.14E+02 1.92E+03 NO DATA 4.77E+05 3.38E+04 TE-127m 2.49E+04 8.56E+03 3.03E+03 6.35E+04 1.48E+06 7.14E+04 TE-129m 1.92E+04 6.85E+03 3.04E+03 6.33E+03 5.03E+04 1.76E+06 1.82E+05 I-130 8.18E+03 1.64E+04 8.44E+03 1.85E+06 2.45E+04 NO DATA 2.11E+03 I-131 4.81E+04 4.07E+03 1.88E+03 1.94E+05 6.25E+03 NO DATA 2.84E+03 I-132 2.12E+03	MO-99	NO DATA	1.72E+02	4.26E+01	NO DATA	3.92E+02	1.35E+05	1.27E+05
RU-103 2.79E+03 NO DATA 1.07E+03 NO DATA 7.03E+03 6.62E+05 4.48E+04 RU-106 1.36E+05 NO DATA 1.69E+04 NO DATA 1.84E+05 1.43E+07 4.29E+05 AG-110m 1.69E+04 1.14E+04 9.14E+03 NO DATA 2.12E+04 5.48E+06 1.00E+05 TE-125m 6.73E+04 2.33E+03 9.14E+02 1.92E+03 NO DATA 4.77E+05 3.38E+04 TE-127m 2.49E+04 8.56E+03 3.03E+03 6.07E+03 6.36E+04 1.48E+06 7.14E+04 TE-129m 1.92E+04 6.85E+03 3.04E+03 6.33E+03 5.03E+04 1.76E+06 1.82E+05 I-130 8.18E+03 1.64E+04 8.44E+03 1.85E+06 2.45E+04 NO DATA 5.11E+03 I-131 4.81E+04 4.81E+04 2.73E+04 1.62E+07 7.88E+04 NO DATA 3.20E+03 I-132 2.12E+03 4.07E+03 1.88E+03 1.94E+05 6.25E+03 NO DATA 3.20E+03 I-133<	TC-99m	1.78E-03	3.48E-03		NO DATA	5.07E-02	9.51E+02	4.81E+03
RU-106 1.36E+05 NO DATA 1.69E+04 NO DATA 1.84E+05 1.43E+07 4.29E+05 AG-110m 1.69E+04 1.14E+04 9.14E+03 NO DATA 2.12E+04 5.48E+06 1.00E+05 TE-125m 6.73E+04 2.33E+03 9.14E+02 1.92E+03 NO DATA 4.77E+05 3.38E+04 TE-127m 2.49E+04 8.56E+03 3.03E+03 6.07E+03 6.36E+04 1.48E+06 7.14E+04 TE-129m 1.92E+04 6.85E+03 3.04E+03 6.33E+03 5.03E+04 1.76E+06 1.82E+05 I-130 8.18E+03 1.64E+04 8.44E+03 1.85E+06 2.45E+04 NO DATA 5.11E+03 I-131 4.81E+04 4.81E+04 2.73E+04 1.62E+07 7.88E+04 NO DATA 3.20E+03 I-132 2.12E+03 4.07E+03 1.88E+03 1.94E+05 6.25E+03 NO DATA 3.20E+03 I-133 1.66E+04 2.03E+04 7.70E+03 3.85E+06 3.38E+04 NO DATA 5.48E+03 I-134<			NO DATA	1.07E+03	NO DATA	7.03E+03	6.62E+05	4.48E+04
AG-110m 1.69E+04 1.14E+04 9.14E+03 NO DATA 2.12E+04 5.48E+06 1.00E+05 TE-125m 6.73E+04 2.33E+03 9.14E+02 1.92E+03 NO DATA 4.77E+05 3.38E+04 TE-127m 2.49E+04 8.56E+03 3.03E+03 6.07E+03 6.36E+04 1.48E+06 7.14E+04 TE-129m 1.92E+04 6.85E+03 3.04E+03 6.33E+03 5.03E+04 1.76E+06 1.82E+05 I-130 8.18E+03 1.64E+04 8.44E+03 1.85E+06 2.45E+04 NO DATA 5.11E+03 I-131 4.81E+04 4.81E+04 2.73E+04 1.62E+07 7.88E+04 NO DATA 2.84E+03 I-132 2.12E+03 4.07E+03 1.88E+03 1.94E+05 6.25E+03 NO DATA 3.20E+03 I-133 1.66E+04 2.03E+04 7.70E+03 3.85E+06 3.38E+04 NO DATA 5.48E+03 I-134 1.17E+03 2.16E+03 9.95E+02 5.07E+04 3.30E+03 NO DATA 9.55E+02 I-135<	RU-106	1.36E+05	NO DATA		NO DATA	1.84E+05	1.43E+07	4.29E+05
TE-127m 2.49E+04 8.56E+03 3.03E+03 6.07E+03 6.36E+04 1.48E+06 7.14E+04 TE-129m 1.92E+04 6.85E+03 3.04E+03 6.33E+03 5.03E+04 1.76E+06 1.82E+05 I-130 8.18E+03 1.64E+04 8.44E+03 1.85E+06 2.45E+04 NO DATA 5.11E+03 I-131 4.81E+04 4.81E+04 2.73E+04 1.62E+07 7.88E+04 NO DATA 2.84E+03 I-132 2.12E+03 4.07E+03 1.88E+03 1.94E+05 6.25E+03 NO DATA 3.20E+03 I-133 1.66E+04 2.03E+04 7.70E+03 3.85E+06 3.38E+04 NO DATA 5.48E+03 I-134 1.17E+03 2.16E+03 9.95E+02 5.07E+04 3.30E+03 NO DATA 9.55E+02 I-135 4.92E+03 8.73E+03 4.14E+03 7.92E+05 1.34E+04 NO DATA 4.44E+03 CS-134 6.51E+05 1.01E+06 2.25E+05 NO DATA 3.30E+05 1.21E+05 3.84E+03 CS-137 <td>AG-110m</td> <td>1.69E+04</td> <td>1.14E+04</td> <td>9.14E+03</td> <td>NO DATA</td> <td>2.12E+04</td> <td>5.48E+06</td> <td>1.00E+05</td>	AG-110m	1.69E+04	1.14E+04	9.14E+03	NO DATA	2.12E+04	5.48E+06	1.00E+05
TE-127m 2.49E+04 8.56E+03 3.03E+03 6.07E+03 6.36E+04 1.48E+06 7.14E+04 TE-129m 1.92E+04 6.85E+03 3.04E+03 6.33E+03 5.03E+04 1.76E+06 1.82E+05 I-130 8.18E+03 1.64E+04 8.44E+03 1.85E+06 2.45E+04 NO DATA 5.11E+03 I-131 4.81E+04 4.81E+04 2.73E+04 1.62E+07 7.88E+04 NO DATA 2.84E+03 I-132 2.12E+03 4.07E+03 1.88E+03 1.94E+05 6.25E+03 NO DATA 3.20E+03 I-133 1.66E+04 2.03E+04 7.70E+03 3.85E+06 3.38E+04 NO DATA 5.48E+03 I-134 1.17E+03 2.16E+03 9.95E+02 5.07E+04 3.30E+03 NO DATA 9.55E+02 I-135 4.92E+03 8.73E+03 4.14E+03 7.92E+05 1.34E+04 NO DATA 4.44E+03 CS-134 6.51E+05 1.01E+06 2.25E+05 NO DATA 3.30E+05 1.21E+05 3.84E+03 CS-137 <td>TE-125m</td> <td>6.73E+04</td> <td>2.33E+03</td> <td>9.14E+02</td> <td>1.92E+03</td> <td>NO DATA</td> <td>4.77E+05</td> <td>3.38E+04</td>	TE-125m	6.73E+04	2.33E+03	9.14E+02	1.92E+03	NO DATA	4.77E+05	3.38E+04
I-130	TE-127m	2.49E+04	8.56E+03	3.03E+03	6.07E+03	6.36E+04	1.48E+06	7.14E+04
1-131	TE-129m	1.92E+04	6.85E+03	3.04E+03	6.33E+03	5.03E+04	1.76E+06	1.82E+05
I-132 2.12E+03 4.07E+03 1.88E+03 1.94E+05 6.25E+03 NO DATA 3.20E+03 I-133 1.66E+04 2.03E+04 7.70E+03 3.85E+06 3.38E+04 NO DATA 5.48E+03 I-134 1.17E+03 2.16E+03 9.95E+02 5.07E+04 3.30E+03 NO DATA 9.55E+02 I-135 4.92E+03 8.73E+03 4.14E+03 7.92E+05 1.34E+04 NO DATA 4.44E+03 CS-134 6.51E+05 1.01E+06 2.25E+05 NO DATA 3.30E+05 1.21E+05 3.84E+03 CS-136 6.51E+04 1.71E+05 1.16E+05 NO DATA 9.55E+04 1.45E+04 4.18E+03 CS-137 9.07E+05 8.25E+05 1.28E+05 NO DATA 2.82E+05 1.04E+05 3.62E+03 BA-140 7.40E+04 6.48E+01 4.33E+03 NO DATA 2.11E+01 1.74E+06 1.02E+05 CE-141 3.92E+04 1.95E+04 2.90E+03 NO DATA 8.55E+03 5.44E+05 5.66E+04 CE-144	I-130	8.18E+03	1.64E+04	8.44E+03		2.45E+04	NO DATA	5.11E+03
I-133 1.66E+04 2.03E+04 7.70E+03 3.85E+06 3.38E+04 NO DATA 5.48E+03 I-134 1.17E+03 2.16E+03 9.95E+02 5.07E+04 3.30E+03 NO DATA 9.55E+02 I-135 4.92E+03 8.73E+03 4.14E+03 7.92E+05 1.34E+04 NO DATA 4.44E+03 CS-134 6.51E+05 1.01E+06 2.25E+05 NO DATA 3.30E+05 1.21E+05 3.84E+03 CS-136 6.51E+04 1.71E+05 1.16E+05 NO DATA 9.55E+04 1.45E+04 4.18E+03 CS-137 9.07E+05 8.25E+05 1.28E+05 NO DATA 2.82E+05 1.04E+05 3.62E+03 BA-140 7.40E+04 6.48E+01 4.33E+03 NO DATA 2.11E+01 1.74E+06 1.02E+05 CE-141 3.92E+04 1.95E+04 2.90E+03 NO DATA 8.55E+03 5.44E+05 5.66E+04 CE-144 6.77E+06 2.12E+06 3.62E+05 NO DATA 1.17E+06 1.20E+07 3.89E+05 PR-143 <td>I-131</td> <td>4.81E+04</td> <td>4.81E+04</td> <td>2.73E+04</td> <td>1.62E+07</td> <td>7.88E+04</td> <td>NO DATA</td> <td>2.84E+03</td>	I-131	4.81E+04	4.81E+04	2.73E+04	1.62E+07	7.88E+04	NO DATA	2.84E+03
I-134 1.17E+03 2.16E+03 9.95E+02 5.07E+04 3.30E+03 NO DATA 9.55E+02 I-135 4.92E+03 8.73E+03 4.14E+03 7.92E+05 1.34E+04 NO DATA 4.44E+03 CS-134 6.51E+05 1.01E+06 2.25E+05 NO DATA 3.30E+05 1.21E+05 3.84E+03 CS-136 6.51E+04 1.71E+05 1.16E+05 NO DATA 9.55E+04 1.45E+04 4.18E+03 CS-137 9.07E+05 8.25E+05 1.28E+05 NO DATA 2.82E+05 1.04E+05 3.62E+03 BA-140 7.40E+04 6.48E+01 4.33E+03 NO DATA 2.11E+01 1.74E+06 1.02E+05 CE-141 3.92E+04 1.95E+04 2.90E+03 NO DATA 8.55E+03 5.44E+05 5.66E+04 CE-144 6.77E+06 2.12E+06 3.62E+05 NO DATA 1.17E+06 1.20E+07 3.89E+05 PR-143 1.85E+04 5.55E+03 9.14E+02 NO DATA 4.81E+03 3.28E+05 8.21E+04	I-132	2.12E+03	4.07E+03	1.88E+03	1.94E+05	6.25E+03	NO DATA	3.20E+03
I-135 4.92E+03 8.73E+03 4.14E+03 7.92E+05 1.34E+04 NO DATA 4.44E+03 CS-134 6.51E+05 1.01E+06 2.25E+05 NO DATA 3.30E+05 1.21E+05 3.84E+03 CS-136 6.51E+04 1.71E+05 1.16E+05 NO DATA 9.55E+04 1.45E+04 4.18E+03 CS-137 9.07E+05 8.25E+05 1.28E+05 NO DATA 2.82E+05 1.04E+05 3.62E+03 BA-140 7.40E+04 6.48E+01 4.33E+03 NO DATA 2.11E+01 1.74E+06 1.02E+05 CE-141 3.92E+04 1.95E+04 2.90E+03 NO DATA 8.55E+03 5.44E+05 5.66E+04 CE-144 6.77E+06 2.12E+06 3.62E+05 NO DATA 1.17E+06 1.20E+07 3.89E+05 PR-143 1.85E+04 5.55E+03 9.14E+02 NO DATA 4.81E+03 3.28E+05 8.21E+04 ND-147 1.08E+04 8.73E+03 6.81E+02 NO DATA 4.81E+03 3.28E+05 8.21E+04	I-133	1.66E+04	2.03E+04	7.70E+03	3.85E+06	3.38E+04	NO DATA	5.48E+03
CS-134 6.51E+05 1.01E+06 2.25E+05 NO DATA 3.30E+05 1.21E+05 3.84E+03 CS-136 6.51E+04 1.71E+05 1.16E+05 NO DATA 9.55E+04 1.45E+04 4.18E+03 CS-137 9.07E+05 8.25E+05 1.28E+05 NO DATA 2.82E+05 1.04E+05 3.62E+03 BA-140 7.40E+04 6.48E+01 4.33E+03 NO DATA 2.11E+01 1.74E+06 1.02E+05 CE-141 3.92E+04 1.95E+04 2.90E+03 NO DATA 8.55E+03 5.44E+05 5.66E+04 CE-144 6.77E+06 2.12E+06 3.62E+05 NO DATA 1.17E+06 1.20E+07 3.89E+05 PR-143 1.85E+04 5.55E+03 9.14E+02 NO DATA 3.00E+03 4.33E+05 9.73E+04 ND-147 1.08E+04 8.73E+03 6.81E+02 NO DATA 4.81E+03 3.28E+05 8.21E+04	I-134	1.17E+03	2.16E+03	9.95E+02	5.07E+04	3.30E+03	NO DATA	9.55E+02
CS-136 6.51E+04 1.71E+05 1.16E+05 NO DATA 9.55E+04 1.45E+04 4.18E+03 CS-137 9.07E+05 8.25E+05 1.28E+05 NO DATA 2.82E+05 1.04E+05 3.62E+03 BA-140 7.40E+04 6.48E+01 4.33E+03 NO DATA 2.11E+01 1.74E+06 1.02E+05 CE-141 3.92E+04 1.95E+04 2.90E+03 NO DATA 8.55E+03 5.44E+05 5.66E+04 CE-144 6.77E+06 2.12E+06 3.62E+05 NO DATA 1.17E+06 1.20E+07 3.89E+05 PR-143 1.85E+04 5.55E+03 9.14E+02 NO DATA 3.00E+03 4.33E+05 9.73E+04 ND-147 1.08E+04 8.73E+03 6.81E+02 NO DATA 4.81E+03 3.28E+05 8.21E+04	I-135	4.92E+03	8.73E+03	4.14E+03		1.34E+04	NO DATA	4.44E+03
CS-137 9.07E+05 8.25E+05 1.28E+05 NO DATA 2.82E+05 1.04E+05 3.62E+03 BA-140 7.40E+04 6.48E+01 4.33E+03 NO DATA 2.11E+01 1.74E+06 1.02E+05 CE-141 3.92E+04 1.95E+04 2.90E+03 NO DATA 8.55E+03 5.44E+05 5.66E+04 CE-144 6.77E+06 2.12E+06 3.62E+05 NO DATA 1.17E+06 1.20E+07 3.89E+05 PR-143 1.85E+04 5.55E+03 9.14E+02 NO DATA 3.00E+03 4.33E+05 9.73E+04 ND-147 1.08E+04 8.73E+03 6.81E+02 NO DATA 4.81E+03 3.28E+05 8.21E+04	CS-134	6.51E+05	1.01E+06	2.25E+05	NO DATA	3.30E+05	1.21E+05	3.84E+03
CS-137 9.07E+05 8.25E+05 1.28E+05 NO DATA 2.82E+05 1.04E+05 3.62E+03 BA-140 7.40E+04 6.48E+01 4.33E+03 NO DATA 2.11E+01 1.74E+06 1.02E+05 CE-141 3.92E+04 1.95E+04 2.90E+03 NO DATA 8.55E+03 5.44E+05 5.66E+04 CE-144 6.77E+06 2.12E+06 3.62E+05 NO DATA 1.17E+06 1.20E+07 3.89E+05 PR-143 1.85E+04 5.55E+03 9.14E+02 NO DATA 3.00E+03 4.33E+05 9.73E+04 ND-147 1.08E+04 8.73E+03 6.81E+02 NO DATA 4.81E+03 3.28E+05 8.21E+04	CS-136	6.51E+04	1.71E+05	1.16E+05	NO DATA	9.55E+04	1.45E+04	4.18E+03
CE-141 3.92E+04 1.95E+04 2.90E+03 NO DATA 8.55E+03 5.44E+05 5.66E+04 CE-144 6.77E+06 2.12E+06 3.62E+05 NO DATA 1.17E+06 1.20E+07 3.89E+05 PR-143 1.85E+04 5.55E+03 9.14E+02 NO DATA 3.00E+03 4.33E+05 9.73E+04 ND-147 1.08E+04 8.73E+03 6.81E+02 NO DATA 4.81E+03 3.28E+05 8.21E+04	CS-137	9.07E+05	8.25E+05	1.28E+05	NO DATA	2.82E+05	1.04E+05	3.62E+03
CE-141 3.92E+04 1.95E+04 2.90E+03 NO DATA 8.55E+03 5.44E+05 5.66E+04 CE-144 6.77E+06 2.12E+06 3.62E+05 NO DATA 1.17E+06 1.20E+07 3.89E+05 PR-143 1.85E+04 5.55E+03 9.14E+02 NO DATA 3.00E+03 4.33E+05 9.73E+04 ND-147 1.08E+04 8.73E+03 6.81E+02 NO DATA 4.81E+03 3.28E+05 8.21E+04	BA-140	7.40E+04	6.48E+01	4.33E+03	NO DATA	2.11E+01	1.74E+06	1.02E+05
CE-144 6.77E+06 2.12E+06 3.62E+05 NO DATA 1.17E+06 1.20E+07 3.89E+05 PR-143 1.85E+04 5.55E+03 9.14E+02 NO DATA 3.00E+03 4.33E+05 9.73E+04 ND-147 1.08E+04 8.73E+03 6.81E+02 NO DATA 4.81E+03 3.28E+05 8.21E+04					NO DATA		5.44E+05	
PR-143 1.85E+04 5.55E+03 9.14E+02 NO DATA 3.00E+03 4.33E+05 9.73E+04 ND-147 1.08E+04 8.73E+03 6.81E+02 NO DATA 4.81E+03 3.28E+05 8.21E+04	CE-144		2.12E+06	3.62E+05	NO DATA	1.17E+06	1.20E+07	3.89E+05
ND-147 1.08E+04 8.73E+03 6.81E+02 NO DATA 4.81E+03 3.28E+05 8.21E+04								

TABLE 5-3 LOCATION OF MEMBERS OF THE PUBLIC WITHIN THE CPS SITE BOUNDARY AND THEIR ASSOCIATED OCCUPANCY FACTORS*

			
Location	Distance (mile/meter)	Sector	Occupancy (hrs/yr)
Road	0.3/495	SE	243 ⁽¹⁾
Agricultural Acreage ⁽²⁾	0.9/1372	ssw	966 ⁽³⁾
Clinton Lake	0.2/335	NW	2208 ⁽⁴⁾
Department of Conservation Area	0.8/1287	ESE	2208 ⁽⁵⁾
Residence	0.8/1219	SW	8760
Residence	1.5/2414	WSW	8760
Residence	1.7/2736	SSE	8760

- (1) Assumes travel on road for forty minutes per day.
- (2) Maximum farm acreage (276) within site boundary.
- (3) Assumes 3.5 hours in field per acre farmed.
- (4) Assumes continuous occupation on Clinton Lake for the months of June, July, and August.
- (5) Assumes continuous occupation on Department of Conservation camping areas for the months of June, July, and August.
- * Doses for such MEMBERS OF THE PUBLIC are provided in the Radioactive Effluent Release Report as given in Part I RECS Section 5.4.

5.5 10CFR50, APPENDIX I RELEASE RATE LIMITS

The Operation and Surveillance Requirements concerning 10CFR50 (Appendix I) Release Rate Limits are specified in Part I RECS Section 3/4.4.2 and 3/4.4.3. Dose calculations for ensuring compliance with these limits are discussed in Sections 5.5.1 and 5.5.2 below.

5.5.1 Noble Gas Air Dose Equations

The air dose at or beyond the site boundary (see Figure 5-1) due to noble gases released in gaseous effluent will be determined using the following equations.

During any calendar quarter or calendar year, for gamma radiation:

$$D_V = 3.17E-08 * \Sigma_i [M_i^* (X/Q)_V * Q_{iV}] (5-4)$$

During any calendar quarter or calendar year, for beta radiation:

$$D_{\beta} = 3.17E-08 * \Sigma_{i}[N_{i} * (X/Q)_{V} * Q_{iV}] (5-5)$$

Where: M_i = The gamma air dose factor for each identified noble gas radionuclide i, mrad/year per μ Ci/m³ (M_i values are listed in TABLE 5-1).

 N_i = The beta air dose factor for each identified noble gas radionuclide i, mrad/year per μ Ci/m³ (N_i values are listed in TABLE 5-1).

 $(X/Q)_V =$ The highest calculated average relative concentration from mixed-mode release points for areas at or beyond the site boundary, sec/m3.

 Q_{iV} = The total release of noble gas radionuclide i for long-term releases from mixed-mode release points, μCi . Releases shall be cumulative over the calendar quarter or year, as appropriate.

3.17E-08 = The inverse of the number of seconds in a year.

Part I RECS Section 3.4.2 noble gas dose calculations are evaluated at the site boundary location where maximum air doses prevail. Should the beta and gamma locations differ, the selected location shall be that which minimizes allowable release rates due to the gamma component.

5.5.2 Radioiodines, Particulates and Tritium Dose Equations

The dose to an individual at or beyond the site boundary due to radioiodines (I-131, I-133), tritium and particulates with half-lives > 8 days, will be determined using the following equation:

For any calendar quarter or calendar year,

$$D_{j} = 3.17E-08 * f_{0} * \Sigma_{i}[R_{ija}^{P} * W_{pv} * Q_{iv}]$$
 (5-6)

Where: Q_{iv} = The releases of radionuclide i (I-131, I-133, tritium and particulates with half-lives greater than 8 days) for releases from vent v for mixed-mode releases, μ Ci. Releases shall be cumulative over the calendar quarter or year, as appropriate.

W_{pv} = The annual average dispersion parameter for estimating the dose to an individual as appropriate to pathway p and release point v, at a controlling location, for mixed-mode releases.

= (X/Q)_m, sec/m³, for the inhalation pathway at the location of the critical receptor.

= (D/Q)_m, m⁻², for the food and ground plane pathways at the location of the critical receptor.

3.17E-08 = The inverse of the number of seconds in a year.

R^P_{ija} = The dose factor for each identified radionuclide i, pathway (p), organ (j), and age group (a), m²-mrem/year per μCi/sec or mrem/year per μCi/m³.

f₀ = Occupancy factor which is set to 1

Part I RECS Section 3.4.3 is applicable to the location at or beyond the site boundary where the combination of existing pathways and receptor age groups indicates the maximum potential exposure. The inhalation and ground plane exposure pathways exist at all locations; other pathways exist as determined by the most current land use census.

5.5.2.1 Dose Factor For Radionuclide i (RPija)

The R^P_{ija} values used to calculate D_j in equation (5-6) are determined separately for each of the potential exposure pathways, namely:

- a. Inhalation (I)
- b. Ground Plane Contamination (G)
 Page 123

- Grass-Cow/Goat-Milk (C) C.
- d. Grass-Cow-Meat (M)
- Vegetation (V) e.

The R^P_{iia} parameter is independent of the duration of gaseous releases and is calculated using the methodology discussed in the remainder of this section.

(a) Calculation of the Inhalation Pathway Factor, Rija

$$R_{iia}^{I} = K'(BR)_a(DFA_{ij})_a$$
, mrem/year per $\mu Ci/m^3$ (5-7)

A units conversion constant, 10⁶ pCi/μCi Where: K'

> The breathing rate of the receptor age group (a), m³/year $(BR)_a =$

> > 1400 (infant) 3700 (child)

8000 (teen and adult)

Values for (BR)_a are obtained from NUREG-0133, pg. 32

 $(DFA_{ii})_a$ The organ inhalation dose factor for receptor of age group (a) for radionuclide i, and organ j, mrem/pCi. Values for (DFA_{ii})_a were obtained from Tables E-7 through E-10 of Regulatory Guide 1.109 and are presented in TABLE 5-4 through TABLE 5-7 of this manual.

(b) Calculation of the Ground Plane Pathway Factor, R^Gija

$$R^{G}_{iia} = K'K'' (SF)(DFG_{ii})[(1-e^{-\lambda it})/\lambda_i], m^2$$
-mrem/year per μ Ci/sec (5-8)

A units conversion constant, 10⁶ pCi/µCi Where: K'

> K" A units conversion constant, 8760 hour/year

SF The shielding factor, dimensionless

0.7 as suggested in Table E-15 of Regulatory Guide 1.109

DFG_{ii} = The ground plane dose conversion factor for radionuclide i, mrem/hour per pCi/m2. Values for DFGij were obtained from Table E-6 of Regulatory Guide 1.109 and are

presented in TABLE 5-8 of this manual.

The decay constant for radionuclide i, sec⁻¹ λ_{i}

The exposure time, sec

= 6.31E+08 sec (20 years)

(c)Calculation of the Grass-Cow/Goat-Milk Pathway Factor, RCija

$$R^{c}_{ija} = K \left[\frac{Q_f(U_{ap})}{(\lambda_i + \lambda_w)} \right] F_m(r) (DFL_{ij})_a \cdot \left[\frac{f_p f_s}{Y_p} + \frac{(1 - f_p f_s)(e^{-\lambda_i t_h})}{Y_s} \right] \cdot e^{(-\lambda_i t_h)} , \text{ m}^2\text{-mrem/yr per } \mu \text{Ci/sec}$$
 (5-9)

Where: K' = A units conversion constant, 10^6 pCi/ μ Ci

Q_F = The cow/goat feed consumption rate, kg(wet)/day

U_{ap} = The receptor's milk consumption rate for age group (a), liters/year

Y_p = The agricultural productivity by unit area of pasture feed grass, kg/m²

Y_s = The agricultural productivity by unit area of stored feed, kg/m²

F_{mi} = The stable element transfer coefficient for nuclide i in milk, days/liter. These values are from Tables E-1 and E-2 of Regulatory Guide 1.109.

r = Fraction of deposited activity retained on feed grass, dimensionless

 $(DFL_{ij})_a$ = The organ ingestion dose factor for radionuclide i and the receptor in age group (a), mrem/pCi. Values for $(DFL_{ij})_a$ were obtained from Tables E-11 through E-14 of Regulatory Guide 1.109 and are presented in TABLE 5-9 through TABLE 5-12 of this manual.

 λ_i = The decay constant for radionuclide i, sec^{-1}

 $\lambda_{\rm w}$ = The decay constant for removal of activity on leaf and plant surfaces by weathering, sec⁻¹

= 5.73E-07 sec⁻¹ (corresponding to a 14-day half-life)

t_f = The transport time from pasture to animal, to milk, to receptor, sec

 t_h = The transport time from pasture to harvest, to animal, sec

f_p = Fraction of the year that the cow/goat is on pasture, dimensionless

f_s = Fraction of the cow/goat feed that is pasture grass while the cow/goat is on pasture, dimensionless

The input parameters for calculating R_{ija}^{C} are listed in TABLE 5-13.

Tritium

The concentration of tritium in milk is based on its airborne concentration rather than the deposition.

$$R_{T}^{C} = K'K''F_{m}Q_{F}U_{ap}(DFL_{ij})_{a}^{*}0.75(0.5/H), \text{ mrem/yr per } \mu\text{Ci/m}^{3}$$
 (5-10)

Where: K'' = A units conversion constant, 10^3 gm/kg

H = The absolute atmospheric humidity

= 8 gm/m³ (NUREG-0133, p. 34)

0.75 = The fraction of total feed that is water, dimensionless

0.5 = The ratio of the specific activity of the feed grass water to

the atmospheric water, dimensionless

The other parameters are as defined in the calculation of R^{c}_{ija}

Carbon-14

The concentration of carbon-14 in milk is based on its airborne concentration rather than the deposition.

$$R^{C}_{c-14} = K' K'' p F_m Q_E (DFL_{ii})_a [0.11/0.16], \text{ mrem/yr per } \mu \text{Ci/m}^3$$
 (5-11)

Where: p = The fractional equilibrium ration (4400 hrs/8760 hrs). The ratio of the total annual release time for (C-14) atmospheric releases to the total annual time during photosynthesis occurs (taken to be 4400 hrs), under the condition that the value of p should never exceed unity. For continuous C-14

releases, p is taken to be unity.

0.11 = The fraction of total plant mass that is natural carbon, dimensionless.

0.16 = The concentration of natural carbon in the atmosphere, [gm/m₃].

The other parameters are as defined in the calculcation of R^{C}_{ija} .

(d)Calculation of the Grass-Cow-Meat Pathway Factor, RMija

$$R^{M}_{ija} = \left[\frac{K'Q_{f}(U_{ap})}{(\lambda_{i} + \lambda_{w})}\right] F_{f}(r) (DFL_{ij})_{a} \cdot \left[\frac{f_{p}f_{s}}{Y_{p}} + \frac{(1 - f_{p}f_{s})(e^{-\lambda_{i}t_{h}})}{Y_{s}}\right] \cdot e^{(-\lambda_{i}t_{s})}, \text{ m}^{2}\text{-mrem/yr per } \mu\text{Ci/sec}$$
(5-11)

Where: K' = A units conversion constant, 10^6 pCi/µCi

 U_{ap} = The receptor's meat consumption rate for age group (a), kg/year

F_f = The stable element transfer coefficient, days/kg

t_s = The transport time from pasture to animal to slaughter of meat animal to receptor, seconds

t_h = The transport time from crop field to harvest to animal, seconds

 $(DFL_{ij})_a$ = The organ ingestion dose factor for radionuclide i and the receptor in age group (a), mrem per pCi. Values are tabulated in TABLE 5-9 through TABLE 5-12 of this manual.

The input parameters necessary for calculating R^{M}_{ija} are listed in TABLE 5-14. All other terms are as defined for equations (m2-mrem/yr per μ Ci/sec (5-9) and (5-10).

Tritium

The concentration of tritium in meat is based on its airborne concentration rather than the deposition.

$$R^{M}_{T} = K'K''F_{f}Q_{F}U_{ap}(DFL_{ij})_{a}*[0.75(0.5/H)], mrem/yr per µCi/m3 (5-12)$$

The terms in equation (55-) are as defined in equations (5-10) and (5-).

Carbon-14

The concentration of carbon-14 in meat is based on its airborne concentration rather than the deposition.

$$R^{M}_{c-14} = K' K'' p F_{m} Q_{F} (DFL_{ij})_{a} [0.11/0.16], \text{ mrem/yr per } \mu \text{Ci/m}^{3}$$
 (5-14)

The terms in equation (5-17) are as defined in equation (5-10), (5-11), and (5-12).

(e)Calculation of the Vegetation Pathway Factor, RVipi

$$R^{\nu}_{ipj} = K' \left[\frac{(r)}{(Y_{\nu}(\lambda_i + \lambda_{\nu}))} \right] \cdot (DFL_i j)_a \cdot \left[U^L{}_a f_L(e^{-\lambda_i t_L}) + U^S{}_a f_g\left(e^{-\lambda_i t_h}\right) \right], \text{ m}^2\text{-mrem/yr per }\mu\text{Ci/sec}$$
(5-13)

Where: K' = A units conversion constant, 10^6 pCi/ μ Ci

U^L_a = The consumption rate of fresh leafy vegetation by the receptor in age group (a), kg/year

U^s_a = The consumption rate of stored vegetation by the receptor in age group (a), kg/yr

f_L = The fraction of the annual intake of fresh leafy vegetation grown locally, dimensionless

f_g = The fraction of the annual intake of stored vegetation grown locally, dimensionless

t_L = The average time between harvest of leafy vegetation and its consumption, seconds

t_h = The average time between harvest of stored vegetation and its consumption, seconds

 Y_v = the vegetation area density, kg/m²

 $(DFL_{ij})_a$ = The organ ingestion dose factor for organ j, radionuclide I, and the receptor in age group (a), mrem per pCi. Values are tabulated in TABLE 5-9 through TABLE 5-12 of this manual.

The input parameters necessary for calculating R^{V}_{ipj} are listed in TABLE 5-15. All other terms are as defined for equations (m2-mrem/yr per μ Ci/sec(5-9) and (5-).

Tritium

The concentration of tritium in vegetation is based on its airborne concentration rather than the deposition.

$$R^{V}_{T} = K'K''(U_{a}^{L}f_{L} + U_{a}^{S}f_{D})(DFL_{ij})_{a} [0.75(0.5/H)], \text{ mrem/yr per } \mu\text{Ci/m}^{3}$$
 (5-14)

The terms in equation (5-) are as defined in equations (5-10) and (5-).

Carbon-14

The concentration of carbon-14 in vegation is based on its airborne concentration rather than the deposition.

$$R^{V}_{c-14} = K' K'' p F_m Q_F (DFL_{ii})_a [0.11/0.16], \text{ mrem/yr per } \mu \text{Ci/m}^3$$
 (5-17)

The terms in equation (5-17) are as defined in equations (5-10), (5-11), and (5-15).

The pathway dose rate factors by age group are listed in TABLE 5-16 through TABLE 5-34.

5.6 GASEOUS EFFLUENT DOSE PROJECTION CALCULATIONS

The 31 day projected dose shall be calculated using the following equation

$$D_{pi} = (D_i * p) + D_{ai}$$
 (5-15)

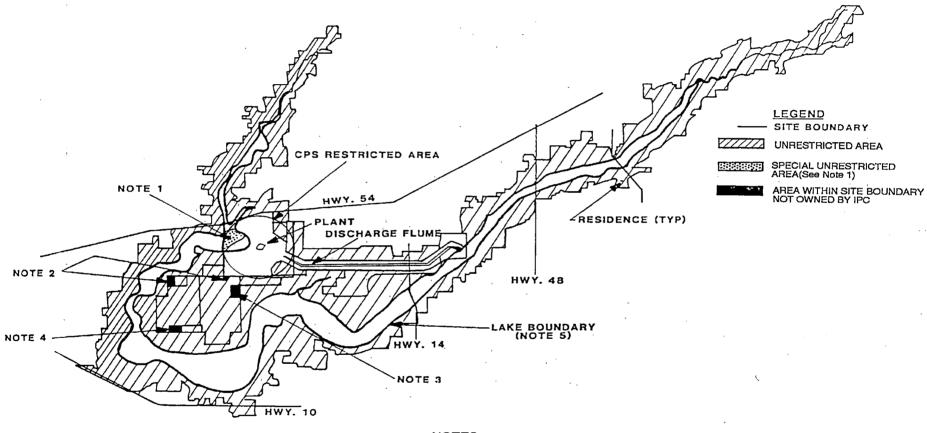
Where: D_{pi} = the 31 day projected dose by organ j.

D_j = sum of dose for all valid release points for the release period (usually quarter) by organ j.

p = the projection factor which is the results of 31 divided by the number of days from the start of the quarter to the end of the release.

D_{aj} = additional anticipated dose for gaseous release by organ i and quarter of release.

FIGURE 5-1
CPS SITE BOUNDARY FOR GASEOUS EFFLUENTS



<u>NOTES</u>

- 1. The area in the lake between the buoys and the exclusion area boundary is unrestricted at this time. But will be controlled if plant effluent conditions warrant closure.
- 2. Land parcel not owned by Clinton Power Station, includes residences.
- 3. Land parcel not owned by Clinton Power Station, oil company pipeline pumping station.
- 4. Land parcel not owned by Clinton Power Station, agricultural use.
- 5. The lake shoreline is approximately 690 ft. MSL elevation line.

TABLE 5-4 INHALATION DOSE FACTORS FOR INFANT - (DFA)a (mrem per μCi inhaled)

NUCLIDE	BONE	LIVER	T.BODY	THYROID	KIDNEY	LUNG	GI-LLI
H-3	NO DATA	4.62E-07	4.62E-07	4.62E-07	4.62E-07	4.62E-07	4.62E-07
C-14	1.89E-05	3.79E-06	3.79E-06	3.79E-06	3.79E-06	3.79E-06	3.79E-06
P-32	1.45E-03	8.03E-05	5.53E-05	NO DATA	NO DATA	NO DATA	1.15E-05
CR-51	NO DATA	NO DATA	6.39E-08	4.11E-08	9.45E-09	9.17E-06	2.55E-07
MN-54	NO DATA	1.81E-05	3.56E-06	NO DATA	3.56E-06	7.14E-04	5.04E-06
FE-55	1.41E-05	8.39E-06	2.38E-06	NO DATA	NO DATA	6.21E-05	7.82E-07
FE-59	9.69E-06	1.68E-05	6.77E-06	NO DATA	NO DATA	7.25E-04	1.77E-05
CO-58	NO DATA	8.71E-07	1.30E-06	NO DATA	NO DATA	5.55E-04	7.95E-06
- CO-60	NO DATA	5.73E-06	8.41E-06	NO DATA	NO DATA	3.22E-03	2.28E-05
NI-63	2.42E-04	1.46E-05	8.29E-06	NO DATA	NO DATA	1.49E-04	1.73E-06
ZN-65	1.38E-05	4.47E-05	2.22E-05	NO DATA	2.32E-05	4.62E-04	3.67E-05
RB-86	NO DATA	1.36E-04	6.30E-05	NO DATA	NO DATA	NO DATA	2.17E-06
SR-89	2.84E-04	NO DATA	8.15E-06	NO DATA	NO DATA	1.45E-03	4.57E-05
SR-90	2.92E-02	NO DATA	1.85E-03	NO DATA	NO DATA	8.03E-03	9.36E-05
Y-90	2.35E-06	NO DATA	6.30E-08	NO DATA	NO DATA	1.92E-04	7.43E-05
Y-91	4.20E-04	NO DATA	1.12E-05	NO DATA	NO DATA	1.75E-03	5.02E-05
ZR-95	8.24E-05	1.99E-05	1.45E-05	NO DATA	2.22E-05	1.25E-03	1.55E-05
NB-95	1.12E-05	4.59E-06	2.70E-06	NO DATA	3.37E-06	3.42E-04	9.05E-06
MO-99	NO DATA	1.18E-07	2.31E-08	NO DATA	1.89E-07	9.63E-05	3.48E-05
TC-99m	9.98E-13	2.06E-12	2.66E-11	NO DATA	2.22E-11	5.79E-07	1.45E-06
RU-103	1.44E-06	NO DATA	4.85E-07	NO DATA	3.03E-06	3.94E-04	1.15E-05
RU-106	6.20E-05	NO DATA	7.70E-06	NO DATA	7.61E-05	8.26E-03	1.17E-04
AG-110m	7.13E-06	5.16E-06	3.57E-06	NO DATA	7.80E-06	2.62E-03	2.36E-05
TE-125m	3.40E-06	1.42E-06	4.70E-07	1.16E-06	NO DATA	3.19E-04	9.22E-06
TE-127m	1.19E-05	4.93E-06	1.48E-06	3.48E-06	2.68E-05	9.37E-04	1.95E-05
TE-129m	1.01E-05	4.35E-06	1.59E-06	3.91E-06	2.27E-05	1.20E-03	4.93E-05
I-130	4.54E-06	9.91E-06	3.98E-06	1.14E-03	1.09E-05	NO DATA	1.42E-06
I-131	2.71E-05	3.17E-05	1.40E-05	1.06E-02	3.70E-05	NO DATA	7.56E-07
I-132	1.21E-06	2.53E-06	8.99E-07	1.21E-04	2.82E-06	NO DATA	1.36E-06
I-133	9.46E-06	1.37E-05	4.00E-06	2.54E-03	1.60E-05	NO DATA	1.54E-06
I-134	6.58E-07	1.34E-06	4.75E-07	3.18E-05	1.49E-06	NO DATA	9.21E-07
I-135	2.76E-06	5.43E-06	1.98E-06	4.97E-04	6.05E-06	NO DATA	1.31E-06
CS-134	2.83E-04	5.02E-04	5.32E-05	NO DATA	1.36E-04	5.69E-05	9.53E-07
CS-136	3.45E-05	9.61E-05	3.78E-05	NO DATA	4.03E-05	8.40E-06	1.02E-06
CS-137	3.92E-04	4.37E-04	3.25E-05	NO DATA	1.23E-04	5.09E-05	9.53E-07
BA-140	4.00E-05	4.00E-08	2.07E-06	NO DATA	9.59E-09	1.14E-03	2.74E-05
CE-141	1.98E-05	1.19E-05	1.42E-06	NO DATA	3.75E-06	3.69E-04	1.54E-05
CE-144	2.28E-03	8.65E-04	1.26E-04	NO DATA	3.84E-04	7.03E-03	1.06E-04
PR-143	1.00E-05	3.74E-06	4.99E-07	NO DATA	1.41E-06	3.09E-04	2.66E-05
ND-147	5.67E-06	5.81E-06	3.57E-07	NO DATA	2.25E-06	2.30E-04	2.23E-05

TABLE 5-5 INHALATION DOSE FACTORS FOR CHILD - (DFA $_i$) $_a$ (mrem per μ Ci inhaled)

NUCLIDE	BONE	LIVER	T.BODY	THYROID	KIDNEY	LUNG	GI-LLI
H-3	NO DATA	3.04E-07	3.04E-07	3.04E-07	3.04E-07	3.04E-07	3.04E-07
C-14	9.7E-06	1.82E-06	1.82E-06	1.82E-06	1.82E-06	1.82E-06	1.82E-06
P-32	7.04E-04	3.09E-05	2.67E-05	NO DATA	NO DATA	NO DATA	1.14E-05
CR-51	NO DATA	NO DATA	4.17E-08	2.31E-08	6.57E-09	4.59E-06	2.93E-07
MN-54	NO DATA	1.16E-05	2.57E-06	NO DATA	2.71E-06	4.26E-04	6.19E-06
FE-55	1.28E-05	6.80E-06	2.10E-06	NO DATA	NO DATA	3.00E-05	7.75E-07
FE-59	5.59E-06	9.04E-06	4.51E-06	NO DATA	NO DATA	3.43E-04	1.91E-05
CO-58	NO DATA	4.79E-07	8.55E-07	NO DATA	NO DATA	2.99E-04	9.29E-06
CO-60	NO DATA	3.55E-06	6.12E-06	NO DATA	NO DATA	1.91E-03	2.60E-05
NI-63	2.22E-04	1.25E-05	7.56E-06	NO DATA	NO DATA	7.43E-05	1.71E-06
ZN-65	1.15E-05	3.06E-05	1.90E-05	NO DATA	1.93E-05	2.69E-04	4.41E-06
RB-86	NO DATA	5.36E-05	3.09E-05	NO DATA	NO DATA	NO DATA	2.16E-06
SR-89	1.62E-04	NO DATA	4.66E-06	NO DATA	NO DATA	5.83E-04	4.52E-05
SR-90	2.73E-02	NO DATA	1.74E-03	NO DATA	NO DATA	3.99E-03	9.28E-05
Y-90	1.11E-06	NO DATA	2.99E-08	NO DATA	NO DATA	7.07E-05	7.24E-05
Y-91	2.47E-04	NO DATA	6.59E-06	NO DATA	NO DATA	7.10E-04	4.97E-05
ZR-95	5.13E-05	1.13E-05	1.00E-05	NO DATA	1.61E-05	6.03E-04	1.65E-05
NB-95	6.35E-06	2.48E-06	1.77E-06	NO DATA	2.33E-06	1.66E-04	1.00E-05
MO-99	NO DATA	4.66E-08	1.15E-08	NO DATA	1.06E-07	3.66E-05	3.42E-05
TC-99m	4.81E-13	9.41E-13	1.56E-11	NO DATA	1.37E-11	2.57E-07	1.30E-06
RU-103	7.55E-07	NO DATA	2.90E-07	NO DATA	1.90E-06	1.79E-04	1.21E-05
RU-106	3.68E-05	NO DATA	4.57E-06	NO DATA	4.97E-05	3.87E-03	1.16E-04
AG-110m	4.56E-06	3.08E-06	2.47E-06	NO DATA	5.74E-06	1.48E-03	2.71E-05
TE-125m	1.82E-06	6.29E-07	2.47E-07	5.20E-07	NO DATA	1.29E-04	9.13E-06
TE-127m	6.72E-06	2.31E-06	8.18E-07	1.64E-06	1.72E-05	4.00E-04	1.93E-05
TE-129m	5.19E-06	1.85E-06	8.22E-07	1.71E-06	1.36E-05	4.76E-04	4.91E-05
I-130	2.21E-06	4.43E-06	2.28E-06	4.99E-04	6.61E-06	NO DATA	1.38E-06
I-131	1.30E-05	1.30E-05	7.37E-06	4.39E-03	2.13E-05	NO DATA	7.68E-07
l-132	5.72E-07	1.10E-06	5.07E-07	5.23E-05	1.69E-06	NO DATA	8.65E-07
I-133	4.48E-06	5.49E-06	2.08E-06	1.04E-03	9.13E-06	NO DATA	1.48E-06
I-134	3.17E-07	5.84E-07	2.69E-07	1.37E-05	8.92E-07	NO DATA	2.58E-07
I-135	1.33E-06	2.36E-06	1.12E-06	2.14E-04	3.62E-06	NO DATA	1.20E-06
CS-134	1.76E-04	2.74E-04	6.07E-05	NO DATA	8.93E-05	3.27E-05	1.04E-06
CS-136	1.76E-05	4.62E-05	3.14E-05	NO DATA	2.58E-05	3.93E-06	1.13E-06
CS-137	2.45E-04	2.23E-04	3.47E-05	NO DATA	7.63E-05	2.81E-05	9.78E-07
BA-140	2.00E-05	1.75E-08	1.17E-06	NO DATA	5.71E-09	4.71E-04	2.75E-05
CE-141	1.06E-05	5.28E-06	7.83E-07	NO DATA	2.31E-06	1.47E-04	1.53E-05
CE-144	1.83E-03	5.72E-04	9.77E-05	NO DATA	3.17E-04	3.23E-03	1.05E-04
PR-143	4.99E-06	1.50E-06	2.47E-07	NO DATA	8.11E-07	1.17E-04	2.63E-05
ND-147	2.92E-06	2.36E-06	1.84E-07	NO DATA	1.30E-06	8.87E-05	2.22E-05

TABLE 5-6 INHALATION DOSE FACTORS FOR TEEN - (DFA_i)_a (mrem per μCi inhaled)

NUCLIDE	BONE	LIVER	T.BODY	THYROID	KIDNEY	LUNG	GI-LLI
H-3	NO DATA	1.59E-07	1.59E-07	1.59E-07	1.59E-07	1.59E-07	1.59E-07
C-14	3.25E-06	6.09E-07	6.09E-07	6.09E-07	6.09E-07	6.09E-07	6.09E-07
P-32	2.36E-04	1.37E-05	8.95E-06	NO DATA	NO DATA	NO DATA	1.16E-05
CR-51	NO DATA	NO DATA	1.69E-08	9.37E-09	3.84E-09	2.62E-06	3.75E-07
MN-54	NO DATA	6.39E-06	1.05E-06	NO DATA	1.59E-06	2.48E-04	8.35E-06
FE-55	4.18E-06	2.98E-06	6.93E-07	NO DATA	NO DATA	1.55E-05	7.99E-07
_FE-59	1.99E-06	4.62E-06	1.79E-06	NO DATA	NO DATA	1.91E-04	2.23E-05
CO-58	NO DATA	2.59E-07	3.47E-07	NO DATA	NO DATA	1.68E-04	1.19E-05
CO-60	NO DATA	1.89E-06	2.48E-06	NO DATA	NO DATA	1.09E-03	3.24E-05
NI-63	7.25E-05	5.43E-06	2.47E-06	NO DATA	NO DATA	3.84E-05	1.77E-06
ZN-65	4.82E-06	1.67E-05	7.80E-06	NO DATA	1.08E-05	1.55E-04	5.83E-06
RB-86	NO DATA	2.38E-05	1.05E-05	NO DATA	NO DATA	NO DATA	2.21E-06
SR-89	5.43E-05	NO DATA	1.56E-06	NO DATA	NO DATA	3.02E-04	4.64E-05
SR-90	1.35E-02	NO DATA	8.35E-04	NO DATA	NO DATA	2.06E-03	9.56E-05
Y-90	3.73E-07	NO DATA	1.00E-08	NO DATA	NO DATA	3.66E-05	6.99E-05
Y-91	8.26E-05	NO DATA	2.21E-06_	NO DATA	NO DATA	3.67E-04	5.11E-05
ZR-95	1.82E-05	5.73E-06	3.94E-06	NO DATA	8.42E-06	3.36E-04	1.86E-05
NB-95	2.32E-06	1.29E-06	7.08E-07	NO DATA	1.25E-06	9.39E-05	1.21E-05
MO-99	NO DATA	2.11E-08	4.03E-09	NO DATA	5.14E-08	1.92E-05	3.36E-05
TC-99m	1.73E-13	4.83E-13	6.24E-12	NO DATA	7.20E-12	1.44E-07	7.66E-07
RU-103	2.63E-07	NO DATA	1.12E-07	NO DATA	9.29E-07	9.79E-05	1.36E-05
<u>RU-106</u>	1.23E-05	NO DATA	1.55E-06	NO DATA	2.38E-05	2.01E-03	1.20E-04
AG-110m	1.73E-06	1.64E-06	9.99E-07	NO DATA	3.13E-06	8.44E-04	3.41E-05
TE-125m	6.10E-07	2.80E-07	8.34E-08	1.75E-07	NO DATA	6.70E-05	9.38E-06
TE-127m	2.25E-06	1.02E-06	2.73E-07	5.48E-07	8.17E-06	2.07E-04	1.99E-05
TE-129m	1.74E-06	8.23E-07	2.81E-07	5.72E-07	6.49E-06	2.47E-04	5.06E-05
I-130	7.80E-07	2.24E-06	8.96E-07	1.86E-04	3.44E-06	NO DATA	1.14E-06
<u>l-131</u>	4.43E-06	6.14E-06	3.30E-06	1.83E-03	1.05E-05	NO DATA	8.11E-07
l-132	1.99E-07	5.47E-07	1.97E-07	1.89E-05	8.65E-07	NO DATA	1.59E-07
I-133	1.52E-06	2.56E-06	7.78E-07	3.65E-04	4.49E-06	NO DATA	1.29E-06
I-134	1.11E-07	2.90E-07	1.05E-07	4.94E-06	4.58E-07	NO DATA	2.55E-09
I-135	4.62E-07	1.18E-06	4.36E-07	7.76E-05	1.86E-06	NO DATA	8.69E-07
CS-134	6.28E-05	1.41E-04	6.86E-05	NO DATA	4.69E-05	1.83E-05	1.22E-06
CS-136	6.44E-06	2.42E-05	1.71E-05	NO DATA	1.38E-05	2.22E-06	1.36E-06
CS-137	8.38E-05	1.06E-04	3.89E-05	NO DATA	3.80E-05	1.51E-05	1.06E-06
BA-140	6.84E-06	8.38E-09	4.40E-07	NO DATA	2.85E-09	2.54E-04	2.86E-05
<u>CE-141</u>	3.55E-06	2.37E-06	2.71E-07	NO DATA	1.11E-06	7.67E-05	1.58E-05
CE-144	6.11E-04	2.53E-04	3.28E-05	NO DATA	1.51E-04	1.67E-03	1.08E-04
PR-143	1.67E-06	6.64E-07	8.28E-08	NO DATA	3.86E-07	6.04E-05	2.67E-05
<u>ND-147</u>	9.83E-07	1.07E-06	6.41E-08	NO DATA	6.28E-07	4.65E-05	2.28E-05

TABLE 5-7 INHALATION DOSE FACTORS FOR ADULT - (DFA $_i$) $_a$ (mrem per μ Ci inhaled)

				•			
NUCLIDE	BONE	LIVER	T.BODY	THYROID	KIDNEY	LUNG	GI-LLI
H-3	NO DATA	1.58E-07	1.58E-07	1.58E-07	1.58E-07	1.58E-07	1.58E-07
C-14	2.27E-06	4.26E-07	4.26E-07	4.26E-07	4.26E-07	4.26E-07	4.26E-07
P-32	1.65E-04	9.64E-06	6.26E-06	NO DATA	NO DATA	NO DATA	1.08E-05
CR-51	NO DATA	NO DATA	1.25E-08	7.44E-09	2.85E-09	1.80E-06	4.15E-07
MN-54	NO DATA	4.95E-06	7.87E-07	NO DATA	1.23E-06	1.75E-04	9.67E-06
FE-55	3.07E-06	2.12E-06	4.93E-07	NO DATA	NO DATA	9.01E-06	7.54E-07
FE-59	1.47E-06	3.47E-06	1.32E-06	NO DATA	NO DATA	1.27E-0 <u>4</u>	2.35E-05
CO-58	NO DATA	1.98E-07	2.59E-07	NO DATA	NO DATA	1.16E-04	1.33E-05
CO-60	NO DATA	1.44E-06	1.85E-06	NO DATA	NO DATA	7.46E-04	3.56E-05
NI-63	5.40E-05	3.93E-06	1.81E-06	NO DATA	NO DATA	2.23E-05	1.67E-06
ZN-65	4.05E-06	1.29E-05	5.82E-06	NO DATA	8.62E-06	1.08E-04	6.68E-06
RB-86	NO DATA	1.69E-05	7.37E-06	NO DATA	NO DATA	NO DATA	2.08E-06
SR-89	3.80E-05	NO DATA	1.09E-06	NO DATA	NO DATA_	1.75E-04	4.37E-05
SR-90	1.24E-02	NO DATA	7.62E-04	NO DATA	NO DATA	1.20E-03	9.02E-05
Y-90	2.61E-07	NO DATA	7.01E-09	NO DATA	NO DATA	2.12E-05	6.32E-05
Y-91	5.78E-05	NO DATA	1.55E-06	NO DATA	NO DATA	2.13E-04	4.81E-05
ZR-95	1.34E-05	4.30E-06	2.91E-06	NO DATA	6.77E-06	2.21E-04	1.88E-05
NB-95	1.76E-06	9.77E-07	5.26E-07	NO DATA	9.67E-07	6.31E-05	1.30E-05
MO-99	NO DATA	1.51E-08	2.87E-09	NO DATA	3.64E-08	1.14E-05	3.10E-05
TC-99m	1.29E-13	3.64E-13	4.63E-12	NO DATA	5.52E-12	9.55E-08	5.20E-07
RU-103	1.91E-07	NO DATA	8.23E-08	NO DATA	7.29E-07	6.31E-05	1.38E-05
RU-106	8.64E-06	NO DATA	1.09E-06	NO DATA	1.67E-05	1.17E-03	1.14E-04
AG-110m	1.35E-06	1.25E-06	7.43E-07	NO DATA	2.46E-06	5.79E-04	3.78E-05
TE-125m	4.27E-07	1.98E-07	5.84E-08	1.31E-07	1.55E-06	3.92E-05	8.83E-06
TE-127m	1.58E-06	7.21E-07	1.96E-07	4.11E-07	5.72E-06	1.20E-04	1.87E-05
TE-129m	1.22E-06	5.84E-07	1.98E-07	4.30E-07	4.57E-06	1.45E-04	4.79E-05
I-130	5.72E-07	1.68E-06	6.60E-07	1.42E-04	2.61E-06	NO DATA	9.61E-07
I-131	3.15E-06	4.47E-06	2.56E-06	1.49E-03	7.66E-06	NO DATA	7.85E-07
I-132	1.45E-07	4.07E-07	1.45E-07	1.43E-05	6.48E-07	NO DATA	5.08E-08
I-133	1.08E-06	1.85E-06	5.65E-07	2.69E-04	3.23E-06	NO DATA	1.11E-06
I-134	8.05E-08	2.16E-07	7.69E-08	3.73E-06	3.44E-07	NO DATA	1.26E-10
I-135	3.35E-07	8.73E-07	3.21E-07	5.60E-05	1.39E-06	NO DATA	6.56E-07
CS-134	4.66E-05	1.06E-04	9.10E-05	NO DATA	3.59E-05	1.22E-05	1.30E-06
CS-136	4.88E-06	1.83E-05	1.38E-05	NO DATA	1.07E-05	1.50E-06	1.46E-06
CS-137	5.98E-05	7.76E-05	5.35E-05	NO DATA	2.78E-05	9.40E-06	1.05E-06
BA-140	4.88E-06	6.13E-09	3.21E-07	NO DATA	2.09E-09	1.59E-04	2.73E-05
CE-141	2.49E-06	1.69E-06	1.91E-07	NO DATA	7.83E-07	4.52E-05	1.50E-05
CE-144	4.29E-04	1.79E-04	2.30E-05	NO DATA	1.06E-04	9.72E-04	1.02E-04
PR-143	1.17E-06	4.69E-07	5.80E-08	NO DATA	2.70E-07	3.51E-05	2.50E-05
ND-147	6.59E-07	7.62E-07	4.56E-08	NO DATA	4.45E-07	2.76E-05	2.16E-05
		· · - — • ·	· ·		·- ·		

TABLE 5-8 GROUND PLANE DOSE FACTORS - DFG $_i$ (mrem/hr per μ Ci/m 2)

ELEMENT	TOTAL BODY	SKIN
H-3	0.0	0.0
C-14	0.0	0.0
P-32	0.0	0.0
Cr-51	2.20E-10	2.60E-10
Mn-54	5.80E-09	6.80E-09
Fe-55	0.0	0.0
Fe-59	8.00E-09	9.40E-09
Co-58	7.00E-09	8.20E-09
Co-60	1.70E-08	2.00E-08
Ni-63	0.0	0.0
Zn-65	4.00E-09	4.60E-09
Rb-86	6.30E-10	7.20E-10
Sr-89	5.60E-13	6.50E-13
Y-90	2.20E-12	2.60E-12
Y-91	2.40E-11	2.70E-11
Zr-95	5.00E-09	5.80E-09
Nb-95	5.10E-09	6.00E-09
Mo-99	1.90E-09	2.20E-09
Tc-99m	9.60E-10	1.10E-09
Ru-103	3.60E-09	4.20E-09
Ru-106	1.50E-09	1.80E-09
Ag-110m	1.80E-08	2.10E-08
Te-125m	3.50E-11	4.80E-11
Te-127m	1.10E-12	1.30E-12
Te-129m	7.70E-10	9.00E-10
I-130	1.40E-08	1.70E-08
I-131	2.80E-09	3.40E-09
I-132	1.70E-08	2.00E-08
I-133	3.70E-09	4.50E-09
I-134	1.60E-08	1.90E-08
I-135	1.20E-08	1.40E-08
Cs-134	1.20E-08	1.40E-08
Cs-136	1.50E-08	1.70E-08
Cs-137	4.20E-09	4.90E-09
Ba-140	2.10E-09	2.40E-09
Ce-141	5.50E-10	6.20E-10
Ce-144	3.20E-10	3.70E-10
Pr-143	0.0	0.0
Nd-147	1.00E-09	1.20E-09
C-14	0.0	0.0

TABLE 5-9 INGESTION DOSE FACTORS FOR INFANT - (DFL $_{\rm i}$) $_{\rm a}$ (mrem per μCi ingested)

NUCLIDE	BONE	LIVER	T.BODY	THYROID	KIDNEY	LUNG	GI-LLI
H-3	NO DATA	3.08E-07	3.08E-07	3.08E-07	3.08E-07	3.08E-07	3.08E-07
C-14	2.37E-05	5.06E-06	5.06E-06	5.06E-06	5.06E-06	5.06E-06	5.06E-06
P-32	1.70E-03	1.00E-04	6.59E-05	NO DATA	NO DATA	NO DATA	2.30E-05
CR-51	NO DATA	NO DATA	1.41E-08	9.20E-09	2.01E-09	1.79E-08	4.11E-07
MN-54	NO DATA	1.99E-05	4.51E-06	NO DATA	4.41E-06	NO DATA	7.31E-06
FE-55	1.39E-05	8.98E-06	2.40E-06	NO DATA	NO DATA	4.39E-06	1.14E-06
FE-59	3.08E-05	5.38E-05	2.12E-05	NO DATA	NO DATA	1.59E-05	2.57E-05
CO-58	NO DATA	3.60E-06	8.98E-06	NO DATA	NO DATA	NO DATA	8.97E-06
CO-60	NO DATA	1.08E-05	2.55E-05	NO DATA	NO DATA	NO DATA	2.57E-05
NI-63	6.34E-04	3.92E-05	2.20E-05	NO DATA	NO DATA	NO DATA	1.95E-0 <u>6</u>
ZN-65	1.84E-05	6.31E-05	2.91E-05	NO DATA	3.06E-05	NO DATA	5.33E-05
RB-86	NO DATA	1.70E-04	8.40E-05	NO DATA	NO DATA	NO DATA	4.34E-06
SR-89	2.51E-03	NO DATA	7.20E-05	NO DATA	NO DATA	NO DATA	5.16E-05
SR-90	1.85E-02	NO DATA	4.71E-03	NO DATA	NO DATA	NO DATA	2.31E-04
Y-90	8.69E-08	NO DATA	2.33E-09	NO DATA	NO DATA	NO DATA	1.20E-04
Y-91	1.13E-06	NO DATA	3.01E-08	NO DATA	NO DATA	NO DATA	8.10E-05
ZR-95	2.06E-07	5.02E-08	3.56E-08	NO DATA	5.41E-08	NO DATA	2.50E-05
NB-95	4.20E-08	1.73E-08	1.00E-08	NO DATA	1.24E-08	NO DATA	1.46E-05
MO-99	NO DATA	3.40E-05	6.63E-06	NO DATA	5.08E-05	NO DATA	1.12E-05
TC-99m	1.92E-09	3.96E-09	5.10E-08	NO DATA	4.26E-08	2.07E-09	1.15E-06
RU-103	1.48E-06	NO DATA	4.95E-07	NO DATA	3.08E-06	NO DATA	1.80E-05
RU-106	2.41E-05	NO DATA	3.01E-06	NO DATA	2.85E-05	NO DATA	1.83E-04
AG-110m	9.96E-07	7.27E-07	4.81E-07	NO DATA	1.04E-06	NO DATA	3.77E-05
TE-125m	2.33E-05	7.79E-06	3.15E-06	7.84E-06	NO DATA	NO DATA	1.11E-05
TE-127m	5.85E-05	1.94E-05	7.08E-06	1.69E-05	1.44E-04	NO DATA	2.36E-05
TE-129m	1.00E-04	3.43E-05	1.54E-05	3.84E-05	2.50E-04	NO DATA	5.97E-05
I-130	6.00E-06	1.32E-05	5.30E-06	1.48E-03	1.45E-05	NO DATA	2.83E-06
I-131	3.59E-05	4.23E-05	1.86E-05	1.39E-02	4.94E-05	NO DATA	1.51E-06
I-132	1.66E-06	3.37E-06	1.20E-06	1.58E-04	3.76E-06	NO DATA	2.73E-06
I-133	1.25E-05	1.82E-05	5.33E-06	3.31E-03	2.14E-05	NO DATA	3.08E-06
I-134	8.69E-07	1.78E-06	6.33E-07	4.15E-05	1.99E-06	NO DATA	1.84E-06
I-135	3.64E-06	7.24E-06	2.64E-06	6.49E-04	8.07E-06	NO DATA	2.62E-06
CS-134	3.77E-04	7.03E-04	7.10E-05	NO DATA	1.81E-04	7.42E-05	1.91E-06
CS-136	4.59E-05	1.35E-04	5.04E-05	NO DATA	5.38E-05	1.10E-05	2.05E-06
CS-137	5.22E-04	6.11E-04	4.33E-05	NO DATA	1.64E-04	6.64E-05	1.91E-06
BA-140	1.71E-04	1.71E-07	8.81E-06	NO DATA	4.06E-08	1.05E-07	4.20E-05
CE-141	7.87E-08	4.80E-08	5.65E-09	NO DATA	1.48E-08	NO DATA	2.48E-05
CE-144	2.98E-06	1.22E-06	1.67E-07	NO DATA	4.93E-07	NO DATA	1.71E-04
PR-143	8.13E-08	3.04E-08	4.03E-09	NO DATA	1.13E-08	NO DATA	4.29E-05
ND-147	5.53E-08	5.68E-08	3.48E-09	NO DATA	2.19E-08	NO DATA	3.60E-05

TABLE 5-10 INGESTION DOSE FACTORS FOR CHILD - (DFL $_{i}$) $_{a}$ (mrem per μ Ci ingested)

NUCLIDE	BONE	LIVER	T.BODY	THYROID	KIDNEY	LUNG	GI-LLI
H-3	NO DATA	2.03E-07	2.03E-07	2.03E-07	2.03E-07	2.03E-07	2,03E-07
C-14	1.21E-05	2.42E-06	2.42E-06	2.42E-06	2.42E-06	2.42E-06	2.42E-06
P-32	8.25E-04	3.86E-05	3.18E-05	NO DATA	NO DATA	NO DATA	2.28E-05
CR-51	NO DATA	NO DATA	8.90E-09	4.94E-09	1.35E-09_	9.02E-09	4.72E-07
MN-54	NO DATA	1.07E-05	2.85E-06	NO DATA	3.00E-06	NO DATA	8.98E-06
FE-55	1.15E-05	6.10E-06	1.89E-06	NO DATA	NO DATA	3.45E-06	1.13E-06
FE-59	1.65E-05	2.67É-05	1.33E-05	NO DATA	NO DATA	7.74E-06	2.78E-05
CO-58	NO DATA	1.80E-06	5.51E-06	NO DATA	NO DATA	NO DATA	1.05E-05
CO-60	NO DATA	5.29E-06	1.56E-05	NO DATA	NO DATA	NO DATA	2.93E-05
NI-63	5.38E-04	2.88E-05	1.83E-05	NO DATA	NO DATA	NO DATA	1.94E-06
ZN-65	1.37E-05	3.65E-05	2.27E-05	NO DATA	2.30E-05	NO DATA	6.41E-06
RB-86	NO DATA	6.70E-05	4.12E-05	NO DATA	NO DATA	NO DATA	4.31E-06
SR-89	1.32E-03	NO DATA	3.77E-05	NO DATA	NO DATA	NO DATA	5.11E-05
SR-90	1.70E-02	NO DATA	4.31E-03	NO DATA	NO DATA	NO DATA	2.29E-04
Y-90	4.11E-08	NO DATA	1.10E-09	NO DATA	NO DATA	NO DATA	1.17E-04
Y-91	6.02E-07	NO DATA	1.61E-08	NO DATA	NO DATA	NO DATA	8.02E-05
ZR-95	1.16E-07	2.55E-08	2.27E-08	NO DATA	3.65E-08	NO DATA	2.66E-05
NB-95	2.25E-08	8.76E-09	6.26E-09	NO DATA	8.23E-09	NO DATA	1.62E-05
MO-99	NO DATA	1.33E-05	3.29E-06	NO DATA	2.84E-05	NO DATA	1.10E-05
TC-99m	9.23E-10	1.81E-09	3.00E-08	NO DATA	2.63E-08	9.19E-10	1.03E-06
RU-103	7.31E-07	NO DATA	2.81E-07	NO DATA	1.84E-06	NO DATA	1.89E-05
RU-106	1.17E-05	NO DATA	1.46E-06	NO DATA	1.58E-05	NO DATA	1.82E-04
AG-110m	5.39E-07	3.64E-07	2.91E-07	NO DATA	6.78E-07	NO DATA	4.33E-05
TE-125m	1.14E-05	3.09E-06	1.52E-06	3.20E-06	NO DATA	NO DATA	1.10E-05
TE-127m	2.89E-05	7.78E-06	3.43E-06	6.91E-06	8.24E-05	NO DATA	2.34E-05
TE-129m	4.87E-05	1.36E-05	7.56E-06	1.57E-05	1.43E-04	NO DATA	5.94E-05
I-130	2.92E-06	5.90E-06	3.04E-06	6.50E-04	8.82E-06	NO DATA	2.76E-06
I-131	1.72E-05	1.73E-05	9.83E-06	5.72E-03	2.84E-05	NO DATA	1.54E-06
I-132	8.00E-07	1.47E-06	6.76E-07	6.82E-05	2.25E-06	NO DATA	1.73E-06
1-133	5.92E-06	7.32E-06	2.77E-06	1.36E-03	1.22E-05	NO DATA	2.95E-06
I-134	4.19E-07	7.78E-07	3.58E-07	1.79E-05	1.19E-06	NO DATA	5.16E-07
J-135	1.75E-06	3.15E-06	1.49E-06	2.79E-04	4.83E-06	NO DATA	2.40E-06
CS-134	2.34E-04	3.84E-04	8.10E-05	NO DATA	1.19E-04	4.27E-05	2.07E-06
CS-136	2.35E-05	6.46E-05	4.18E-05	NO DATA	3.44E-05	5.13E-06	2.27E-06
CS-137	3.27E-04	3.13E-04	4.62E-05	NO DATA	1.02E-04	3.67E-05	1.96E-06
BA-140	8.31E-05	7.28E-08	4.85E-06	NO DATA	2.37E-08	4.34E-08	4.21E-05
CE-141	8.97E-08	1.98E-08	2.94E-09	NO DATA	8.68E-09	NO DATA	2.47E-05
CE-144	2.08E-06	6.52E-07	1.11E-07	NO DATA	3.61E-07	NO DATA	1.70E-04
PR-143	3.93E-08	1.18E-08	1.95E-09	NO DATA	6.39E-09	NO DATA	4.24E-05
ND-147	2.79E-08	2.26E-08	1.75E-09	NO DATA	1.24E-08	NO DATA	3.58E-05

TABLE 5-11 INGESTION DOSE FACTORS FOR TEEN - (DFL_i) $_a$ (mrem per μ Ci ingested)

NUCLIDE	BONE	· LIVER	T.BODY	THYROID	KIDNEY	LUNG	GI-LLI
H-3	NO DATA	1.06E-07	1.06E-07	1.06E-07	1.06E-07	1.06E-07	1.06E-07
C-14	4.06E-06	8.12E-07	8.12E-07	8.12E-07	8.12E-07	8.12E-07	8.12E-07
P-32	2.76E-04	1.71E-05	1.07E-05	NO DATA	NO DATA	NO DATA	2.32E-05
CR-51	NO DATA	NO DATA	3.60E-09	2.00E-09	7.89E-10	5.14E-09	6.05E-07
MN-54	NO DATA	5.90E-06	1.17E-06	NO DATA	1.76E-06	NO DATA	1.21E-05
FE-55	3.78E-06	2.68E-06	6.25E-07	NO DATA	NO DATA	1.70E-06	1.16E-06
_FE-59	5.87E-06	1.37E-05	5.29E-06	NO DATA	NO DATA	4.32E-06	3.24E-05
CO-58	NO DATA	9.72E-07	2.24E-06	NO DATA	NO DATA	NO DATA	1.34E-05
CO-60	NO DATA	2.81E-06	6.33E-06	NO DATA	NO DATA	NO DATA	3.66E-05
NI-63	1.77E-04	1.25E-05	6.00E-06	NO DATA	NO DATA	NO DATA	1.99E-06
ZN-65	5.76E-06	2.00E-05	9.33E-06	NO DATA	1.28E-05	NO DATA	8.47E-06
RB-86	NO DATA	2.98E-05	1.40E-05	NO DATA	NO DATA	NO DATA	4.41E-06
SR-89	4.40E-04	NO DATA	1.26E-05	NO DATA	NO DATA	NO DATA	5.24E-05
SR-90	8.30E-03	NO DATA	2.05E-03	NO DATA	NO DATA	NO DATA	2.33E-04
Y-90	1.37E-08	NO DATA	3.69E-10	NO DATA	NO DATA	NO DATA	1.13E-04
Y-91	2.01E-07	NO DATA	5.39E-09	NO DATA	NO DATA	NO DATA	8.24E-05
ZR-95	4.12E-08	1.30E-08	8.94E-09	NO DATA	1.91E-08	NO DATA	3.00E-05
NB-95	8.22E-09	4.56E-09	2.51E-09	NO DATA	4.42E-09	NO DATA	1.95E-05
MO-99	NO DATA	6.03E-06	1.15E-06	NO DATA	1.38E-05	NO DATA	1.08E-05
TC-99m	3.32E-10	9.26E-10	1.20E-08	NO DATA	1.38E-08	5.14E-10	6.08E-07
RU-103	2.55E-07	NO DATA	1.09E-07	NO DATA	8.99E-07	NO DATA	2.13E-05
RU-106	3.92E-06	NO DATA	4.94E-07	NO DATA	7.56E-06	NO DATA	1.88E-04
AG-110m	2.05E-07	1.94E-07	1.18E-07	NO DATA	3.70E-07	NO DATA	5.45E-05
TE-125m	3.83E-06	1.38E-06	5.12E-07	1.07E-06	NO DATA	NO DATA	1.13E-05
TE-127m	9.67E-06	3. <u>4</u> 3E-06	1.15E-06	2.30E-06	3.92E-05	NO DATA	2.41E-05
TE-129m	1.63E-05	6.05E-06	2.58E-06	5.26E-06	6.82E-05	NO DATA	6.12E-05
I-130	1.03E-06	2.98E-06	1.19E-06	2.43E-04	4.59E-06	NO DATA	2.29E-06
I-131	5.85E-06	8.19E-06	4.40E-06	2.39E-03	1.41E-05	NO DATA	1.62E-06
I-132	2.79E-07	7.30E-07	2.62E-07	2.46E-05	1.15E-06	NO DATA	3.18E-07
I-133	2.01E-06	3.41E-06	1.04E-06	4.76E-04	5.98E-06	NO DATA	2.58E-06
I-134	1.46E-07	3.87E-07	1.39E-07	6.45E-06	6.10E-07	NO DATA	5.10E-09
I-135	6.10E-07	1.57E-06	5.82E-07	1.01E-04	2.48E-06	NO DATA	1.74E-06
CS-134	8.37E-05	1.97E-04	9.14E-05	NO DATA	6.26E-05	2.39E-05	2.45E-06
_CS-136	8.59E-06	3.38E-05	2.27E-05	NO DATA	1.84E-05	2.90E-06	2.72E-06
CS-137	1.12E-04	1.49E-04	5.19E-05	NO DATA	5.07E-05	1.97E-05	2.12E-06
BA-140	2.84E-05	3.48E-08	1.83E-06	NO DATA	1.18E-08	2.34E-08	4.38E-05
CE-141	1.33E-08	8.88E-09	1.02E-09	NO DATA	4.18E-09	NO DATA	2.54E-05
CE-144	6.96E-07	2.88E-07	3.74E-08	NO DATA	1.72E-07	NO DATA	1.75E-04
PR-143	1.31E-08	5.23E-09	6.52E-10	NO DATA	3.04E-09	NO DATA	4.31E-05
ND-147	9.38E-09	1.02E-08	6.11E-10	NO DATA	5.99E-09	NO DATA	3.68E-05

TABLE 5-12 INGESTION DOSE FACTORS FOR ADULT - (DFL $_i$) $_a$ (mrem per μ Ci ingested)

NUCLIDE	BONE	LIVER	T.BODY	THYROID	KIDNEY	LUNG	GI-LLI
H-3	NO DATA	1.05E-07	1.05E-07	1.05E-07	1.05E-07	1.05E-07	1.05E-07
C-14	2.84E-06	5.68E-07	5.68E-07	5.68E-07	5.68E-07	5.68E-07	5.68E-07
P-32	1.93E-04	1.20E-05	7.46E-06	NO DATA	NO DATA	NO DATA	2.17E-05
CR-51 _	NO DATA	NO DATA	2.66E-09	1.59E-09	5.86E-10	3.53E-09	6.69E-07
MN-54	NO DATA	4.57E-06	8.72E-07	NO DATA	1.36E-06	NO DATA	1.40E-05
FE-55	2.75E-06	1.90E-06	4.43E-07	NO DATA	NO DATA	1.06E-06	1.09E-06
FE-59 _	4.34E-06	1.02E-05	3.91E-06	NO DATA	NO DATA	2.85E-06	3.40E-05
CO-58	NO DATA	7.45E-07	1.67E-06	NO DATA	NO DATA	NO DATA	1.51E-05
CO-60	NO DATA	2.14E-06	4.72E-06	NO DATA	NO DATA	NO DATA	4.02E-05
NI-63	1.30E-04	9.01E-06	4.36E-06	NO DATA	NO DATA	NO DATA	1.88E-06
ZN-65	4.84E-06	1.54E-05	6.96E-06	NO DATA	1.03E-05	NO DATA	9.70E-06
RB-86	NO DATA	2.11E-05	9.83E-06	NO DATA	NO DATA	NO DATA	4.16E-06
SR-89	3.08E-04	NO DATA	8.84E-06	NO DATA	NO DATA	NO DATA	4.94E-05
SR-90	7.58E-03	NO DATA	1.86E-03	NO DATA	NO DATA	NO DATA	2.19E-04
Y-90	9.62E-09	NO DATA	2.58E-10	NO DATA	NO DATA	NO DATA	1.02E-04
Y-91	1.41E-07	NO DATA	3.77E-09	NO DATA	NO DATA	NO DATA	7.76E-05
ZR-95	3.04E-08	9.75E-09	6.60E-09	NO DATA	1.53E-08	NO DATA	3.09E-05
NB-95	6.22E-09	3.46E-09	1.86E-09	NO DATA	3.42E-09	NO DATA	2.10E-05
MO-99	NO DATA	4.31E-06	8.20E-07	NO DATA	9.76E-06	NO DATA	9.99E-06
TC-99m	2.47E-10	6.98E-10	8.89E-09	NO DATA	1.06E-08	3.42E-10	4.13E-07
RU-103	1.85E-07	NO DATA	7.97E-08	NO DATA	7.06E-07	NO DATA	2.16E-05
RU-106	2.75E-06	NO DATA	3.48E-07	NO DATA	5.31E-06	NO DATA	1.78E-04
AG-110m	1.60E-07	1.48E-07	8.79E-08	NO DATA	2.91E-07	NO DATA	6.04E-05
TE-125m	2.68E-06	9.71E-07	3.59E-07	8.06E-07	1.09E-05	NO DATA	1.07E-05
TE-127m	6.77E-06	2.42E-06	8.25E-07	1.73E-06	2.75E-05	NO DATA	2.27E-05
TE-129m	1.15E-05	4.29E-06	1.82E-06	3.95E-06	4.80E-05	NO DATA	5.79E-05
I-130	7.56E-07	2.23E-06	8.80E-07	1.89E-04	3.48E-06	NO DATA	1.92E-06
I-131	4.16E-06	5.95E-06	3.41E-06	1.95E-03	1.02E-05	NO DATA	1.57E-06
I-132	2.03E-07	5.43E-07	1.90E-07	1.90E-05	8.65E-07	NO DATA	1.02E-07
I-133	1.42E-06	2.47E-06	7.53E-07	3.63E-04	4.31E-06	NO DATA	2.22E-06
I-134	1.06E-07	2.88E-07	1.03E-07	4.99E-06	4.58E-07	NO DATA	2.51E-10
I-135	4.43E-07	1.16E-06	4.28E-07	7.65E-05	1.86E-06	NO DATA	1.31E-06
CS-134	6.22E-05	1.48E-04	1.21E-04	NO DATA	4.79E-05	1.59E-05	2.59E-06
CS-136	6.51E-06	2.57E-05	1.85E-05	NO DATA	1.43E-05	1.96E-06	2.92E-06
CS-137	7.97E-05	1.09E-04	7.14E-05	NO DATA	3.70E-05	1.23E-05	2.11E-06
BA-140	2.03E-05	2.55E-08	1.33E-06	NO DATA	8.67E-09	1.46E-08	4.18E-05
CE-141	9.36E-09	6.33E-09	7.18E-10	NO DATA	2.94E-09	NO DATA	2.42E-05
CE-144	4.88E-07	2.04E-07	2.62E-08	NO DATA	1.21E-07	NO DATA	1.65E-04
PR-143	9.20E-09	3.69E-09	4.56E-10	NO DATA	2.13E-09	NO DATA	4.03E-05
ND-147	6.29E-09	7.27E-09	4.35E-10 4.35E-10	NO DATA	4.25E-09	NO DATA	4.03E-05 3.49E-05
ND-147	0.231-03	1.215-03	4.00E*10	NODATA	4.200-08	NO DATA	3.43E-03

TABLE 5-13 $_{\rm c}$ INPUT PARAMETERS FOR CALCULATING R $^{\rm c}_{\rm aij}$

Parameter	Value	Table*
QF(kg/day)	50 for cow 6 for goat	E-3
U _{ap} (liters/yr) - Infant - Child - Teen - Adult	330 330 400 310	E-5 E-5 E-5 E-5
Yp(kg/m ²)	0.7	E-15
Y _s (kg/m ²)	2.0	E-15
F _m (days/liter)	Each stable element for cow Each stable element for goat	E-1 E-2
r(dimensionless)	1.0 for radioiodine 0.2 for particulates	E-15 E-15
tf(seconds)	1.73E+05(2 days)	E-15
t _h (seconds)	7.78E+06(90 days)	E-15
f _S (dimensionless)	1.0 for cow 1.0 for goat	NUREG -0133 Section 5.3.1.3
fp(dimensionless)	1.0 for cow 1.0 for goat	NUREG -0133 Section 5.3.1.3

^{*} of Regulatory Guide 1.109 unless otherwise stated

TABLE 5-14 INPUT PARAMETERS FOR CALCULATING $R^{M}_{\ aij}$

Parameter	Value	Table*
U _{ap} (liters/yr) - Infant - Child - Teen - Adult	0 41 65 110	E-5 E-5 E-5 E-5
F _f (days/kg)	Each stable element	E-1
t _S (seconds)	1.73E+06 (20 days)	E-15
th(seconds)	7.78E+06 (90 days)	E-15
Y _p (kg/m ²)	0.7	E-15
Y _S (kg/m ²)	2.0	E-15
r(dimensionless)	1.0 for radioiodine 0.2 for particulates	E-15 E-15
Q _f (kg/day)	50	E-3

^{*} of Regulatory Guide 1.109

TABLE 5-15 INPUT PARAMETERS FOR CALCULATING R^{V}_{aij}

Parameter	Value	Table*
U ^L a (kg/yr) - Infant - Child - Teen - Adult	0 26 42 64	E-5 E-5 E-5 E-5
U ^S a (kg/yr) - Infant - Child - Teen - Adult	0 520 630 520	E-5 E-5 E-5 E-5
fL (dimensionless)	1.0	E-15
fg (dimensionless)	0.76	E-15
t_ (seconds)	8.60E+04 (1 day)	E-15
th (seconds)	5.18E+06 (60 days)	E-15
Y _V (kg/m ²)	2.0	E-15

^{*} of Regulatory Guide 1.109

TABLE 5-16 INHALATION PATHWAY FACTORS - R^{I}_{aij} (INFANT) (mrem/yr per $\mu\text{Ci/m}^{3}$)

ORGAN: ISOTOPE	BONE	LIVER	T.BODY	THYROID	KIDNEY	LUNG	GI-LLI
H-3	NO DATA	6.47E+02	6.47E+02	6.47E+02	6.47E+02	6.47E+02	6.47E+02
C-14	2.65E+04	5.31E+03	5.31E+03	5.31E+03	5.31E+03	5.31E+03	5.31E+03
P-32	2.03E+06	1.12E+05	7.74E+04	NO DATA	NO DATA	NO DATA	1.61E+04
<u>CR-51</u>	NO DATA	NO DATA	8.95E+01	5.75E+01	1.32E+01	1.28E+04	3.57E+02
MN-54	NO DATA	2.53E+04	4.98E+03	NO DATA	4.98E+03	1.00E+06	7.06E+03
FE-55	1.97E+04	1.17E+04	3.33E+03	NO DATA	NO DATA	8.69E+04	1.09E+03
_FE-59	_1.36E+04	2.35E+04	9.48E+03	NO DATA	NO DATA	1.02E+06	2.48E+04
CO-58	NO DATA	1.22E+03	1.82E+03	NO DATA	NO DATA	7.77E+05	1.11E+04
CO-60	NO DATA	8.02E+03	1.18E+04	NO DATA	NO DATA	4.51E+06	3.19E+04
NI-63	3.39E+05	2.04E+04	1.16E+04	NO DATA	NO DATA	2.09E+05	2.42E+03
ZN-65	1.93E+04	6.26E+04	3.11E+04	NO DATA	3.25E+04	6.47E+05	5.14E+04
RB-86	NO DATA	1.90E+05	8.82E+04	NO DATA	NO DATA	NO DATA	3.04E+03
SR-89	3.98E+05	NO DATA	1.14E+04_	NO DATA	NO DATA	2.03E+06	6.40E+04
SR-90	4.09E+07	NO DATA	2.59E+06	NO DATA	NO DATA	1.12E+07	1.31E+05
Y-90	3.29E+03	NO DATA	8.82E+01	NO DATA	NO DATA	2.69E+05	1.04E+05
Y-91	5.88E+05	NO DATA	1.57E+04	NO DATA	NO DATA	2.45E+06	7.03E+04
ZR-95	1.15E+05	2.79E+04	2.03E+04	NO DATA	3.11E+04	1.75E+06	2.17E+04
NB-95	1.57E+04	6.43E+03	3.78E+03	NO DATA	4.72E+03	4.79E+05	1.27E+04
MO-99	NO DATA	1.65E+02	3.23E+01	NO DATA	2.65E+02	1.35E+05	4.87E+04
TC-99m	1.40E-03	2.88E-03	3.72E-02	NO DATA	3.11E-02	8.11E+02	2.03E+03
RU-103	2.02E+03	NO DATA	6.79E+02	NO DATA	4.24E+03	5.52E+05	1.61E+04
RU-106	8.68E+04	NO DATA	1.09E+04	NO DATA	1.07E+05	1.16E+07	1.64E+05
AG-110m	9.98E+03	7.22E+03	5.00E+03	NO DATA	1.09E+04	3.67E+06	3.30E+04
TE-125m	4.76E+03	1.99E+03	6.58E+02	1.62E+03	NO DATA	4.47E+05	1.29E+04
_TE-127m	1.67E+04	6.90E+03	2.07E+03	4.87E+03	3. <u>75</u> E+04	_ 1.31E+06	2.73E+04
TE-129m	1.41E+04	6.09E+03	2.23E+03	5.47E+03	3.18E+04	1.68E+06	6.90E+04
I-130	6.39E+03	1.39E+04	5.57E+03	1.60E+06	1.53E+04	NO DATA	1.99E+03
<u>l-131</u>	3.79E+04	4.44E+04	1.96E+04	1.48E+07	5.18E+04	NO DATA	1.06E+03
I-132	1.69E+03	3.54E+03	1.26E+03	1.69E+05	3.95E+03	NO DATA	1.90E+03
I-133	1.32E+04	1.92E+04	5.60E+03	3.56E+06	2.24E+04	NO DATA	2.16E+03
<u>l-134</u>	9.21E+02	1.88E+03	6.65E+02	4.45E+04	2.09E+03	NO DATA	1.29E+03
I-135	3.86E+03	7.60E+03	2.77E+03	6.96E+05	8.47E+03	NO DATA	1.83E+03
CS-134	3.96E+05	7.03E+05	7.45E+04	NO DATA	1.90E+05	7.97E+04	1.33E+03
CS-136	4.83E+04	1.35E+05	5.29E+04	NO DATA	5.64E+04	1.18E+04	1.43E+03
CS-137	5.49E+05	6.12E+05	4.55E+04	NO DATA	1.72E+05	7.13E+04	1.33E+03
BA-140	5.60E+04	5.60E+01	2.90E+03	NO DATA	1.34E+01	1.60E+06	3.84E+04
CE-141	2.77E+04	1.67E+04	1.99E+03	NO DATA	5.25E+03	5.17E+05	2.16E+04
CE-144	3.19E+06	1.21E+06	1.76E+05	NO DATA	5.38E+05	9.84E+06	1.48E+05
PR-143	1.40E+04	5.24E+03	6.99E+02	NO DATA	1.97E+03	4.33E+05	3.72E+04
ND-147	7.94E+03	8.13E+03	5.00E+02	NO DATA	3.15E+03	3.22E+05	3.12E+04

TABLE 5-17 INHALATION PATHWAY FACTORS - R^{l}_{aij} (CHILD) (mrem/yr per μ Ci/m³)

ORGAN: ISOTOPE	BONE	LIVER	T.BODY	THYROID	KIDNEY	LUNG	GI-LLI
H-3	NO DATA	1.12E+03	1.12E+03	1.12E+03	1.12E+03	1.12E+03	1.12E+03
C-14	3.59E+04	6.73E+03	6.73E+03	6.73E+03	6.73E+03	6.73E+03	6.73E+03
P-32	2.60E+06	1.14E+05	9.87E+04	NO DATA	NO DATA	NO DATA	4.21E+04
CR-51	NO DATA	NO DATA	1.54E+02	8.54E+01	2.43E+01	1.70E+04	1.08E+03
MN-54	NO DATA	4.29E+04	9.51E+03	NO DATA	1.00E+04	1.58E+06	2.29E+04
FE-55	4.74E+04	2.52E+04	7.77E+03	NO DATA	NO DATA	1.11E+05	2.87E+03
_FE-59	2.07E+04	3.34E+04	1.67E+04	NO DATA	NO DATA	1.27E+06	7.07E+04
CO-58	NO DATA	1.77E+03	3.16E+03	NO DATA	NO DATA	1.11E+06	3.44E+04
CO-60	NO DATA	1.31E+04	2.26E+04	NO DATA	NO DATA	7.07E+06	9.62E+04
NI-63	8.21E+05	4.63E+04	2.80E+04	NO DATA	NO DATA	2.75E+05	6.33E+03
ZN-65	4.26E+04	1.13E+05	7.03E+04	NO DATA	7.14E+04	9.95E+05	1.63E+04
RB-86	NO DATA	1.98E+05	1.14E+05	NO DATA	NO DATA	NO DATA	7.99E+03
SR-89	5.99E+05	NO DATA	1.72E+04	NO DATA	NO DATA	2.16E+06	1.67E+05
SR-90	1.01E+08	NO DATA	6.44E+06	NO DATA	NO DATA	1.48E+07	3.43E+05
Y-90	4.11E+03	NO DATA	1.11E+02	NO DATA	NO DATA	2.62E+05	2.66E+05
Y-91	9.14E+05	NO DATA	2.44E+04	NO DATA	NO DATA	2.63E+06	1.84E+05
ZR-95	1.90E+05	4.18E+04	3.70E+04	NO DATA	5.96E+04	2.23E+06	6.11E+04
NB-95	2.35E+04	9.18E+03	6.55E+03	NO DATA	8.62E+03	6.14E+05	3.70E+04
MO-99	NO DATA	1.72E+02	4.26E+01	NO DATA	3.92E+02	1.35E+05	1.27E+05
TC-99m	1.78E-03	3.48E-03	5.77E-02	NO DATA	5.07E-02	9.51E+02	4.81E+03
RU-103	2.79E+03	NO DATA	1.07E+03	NO DATA	7.03E+03	6.62E+05	4.48E+04
RU-106	1.36E+05	NO DATA	1.69E+04	NO DATA	1.84E+05	1.43E+07	4.29E+05
AG-110m	1.69E+04	1.14E+04	9.14E+03	NO DATA	2.12E+04	5.48E+06	1.00E+05
TE-125m	6.73E+03	2.33E+03	9.14E+02	1.92E+03	NO DATA	4.77E+05	3.38E+04
TE-127m	2.49E+04	8.55E+03	3.02E+03	6.07E+03	6.36E+04	1.48E+06	7.14E+04
TE-129m	1.92E+04	6.85E+03	3.04E+03	6.33E+03	5.03E+04	1.76E+06	1.82E+05
l-130	8.18E+03	1.64E+04	8.44E+03	1.85E+06	2.45E+04	NO DATA	5.11E+03
I-131	4.81E+04	4.81E+04	2.73E+04	1.62E+07	7.88E+04	NO DATA	2.84E+03_
I-132	2.12E+03	4.07E+03	1.88E+03	1.94E+05	6.25E+03	NO DATA	3.20E+03
I-133	1.66E+04	2.03E+04	7.70E+03	3.85E+06	3.38E+04	NO DATA	5.48E+03
I-134	1.17E+03	2.16E+03	9.95E+02	5.07E+04	3.30E+03	NO DATA	9.54E+02
I-135	4.92E+03	8.73E+03	4.14E+03	7.92E+05	1.34E+04	NO DATA	4.44E+03
CS-134	6.51E+05	1.01E+06	2.25E+05	NO DATA	3.30E+05	1.21E+05	3.85E+03
CS-136	6.51E+04	1.71E+05	1.16E+05	NO DATA	9.55E+04	1.45E+04	4.18E+03
CS-137	9.70E+05	8.25E+05	1.28E+05	NO DATA	2.82E+05	1.04E+05	3.62E+03
BA-140	7.40E+04	6.48E+01	4.33E+03	NO DATA	2.11E+01	1.74E+06	1.02E+05
CE-141	3.92E+04	1.95E+05	2.90E+03	NO DATA	8.55E+03	5.44E+05	5.66E+04
CE-144	6.77E+06	2.12E+06	3.61E+05	NO DATA	1.17E+06	1.20E+07	3.89E+05
PR-143	1.85E+04	5.55E+03	9.14E+02	NO DATA	3.00E+03	4.33E+05	9.73E+04
ND-147	1.08E+04	8.73E+03	6.81E+02	NO DATA	4.81E+03	3.28E+05	8.21E+04

TABLE 5-18 INHALATION PATHWAY FACTORS - R^{I}_{aij} (TEEN) (mrem/yr per $\mu Ci/m^3$)

ORGAN: ISOTOPE	BONE	LIVER	T.BODY	THYROID	KIDNEY	LUNG	GI-LL!
H-3	NO DATA	1.27E+03	1.27E+03	1.27E+03	1.27E+03	1.27E+03	1.27E+03
C-14	2.60E+04	4.87E+03	4.87E+03	4.87E+03	4.87E+03	4.87E+03	4.87E+03
P-32	1.89E+06	1.10E+05	7.16E+04	NO DATA	NO DATA	NO DATA	9.28E+04
_CR-51	NO DATA	NO DATA	1.35E+02	7.50E+01	3.07E+01	2.10E+04	3.00E+03
MN-54	NO DATA	5.11E+04	8.40E+03	NO DATA	1.27E+04	1.98E+06	6.68E+04
FE-55	3.34E+04	2.38E+04	5.54E+03	NO DATA	NO DATA	1.24E+05	6.39E+03
FE-59	1.59E+04	3.70E+04	1.43E+04	NO DATA	NO DATA	1.53E+06	1.78E+05
CO-58	NO DATA	2.07E+03	2.78E+03	NO DATA	NO DATA	1.34E+06	9.52E+04
CO-60	NO DATA	1.51E+04	1.98E+04	NO DATA	NO DATA	8.72E+06	2.59E+05
NI-63	5.80E+05	4.34E+04	1.98E+04	NO DATA	NO DATA	3.07E+05	1.42E+04
ZN-65	3.86E+04	1.34E+05	6.24E+04	NO DATA	8.64E+04	1.24E+06	4.66E+04
RB-86	NO DATA	1.90E+05	8.40E+04	NO DATA	NO DATA	NO DATA	1.77E+04
_SR-89	4.34E+05	NO DATA	1.25E+04	NO DATA	NO DATA	2.42E+06	3.71E+05
SR-90	1.08E+08	NO DATA	6.68E+06	NO DATA	NO DATA	1.65E+07	7.65E+05
Y-90	2.98E+03	NO DATA	8.00E+01	NO DATA	NO DATA	2.93E+05	5.59E+05
Y-91	6.61E+05	NO DATA	1.77E+04_	NO DATA	NO DATA	2. <u>94</u> E+06	4.09E+05
ZR-95	1.46E+05	4.58E+04	3.15E+04	NO DATA	6.74E+04	2.69E+06	1.49E+05
NB-95	1.86E+04	1.03E+04	5.66E+03	NO DATA	1.00E+04	7.51E+05	9.68E+04
MO-99	NO DATA	1.69E+02	3.22E+01	NO DATA	4.11E+02	1.54E+05	2.69E+05
TC-99m	1.38E-03	3.86E-03	4.99E-02	NO DATA	5.76E-02	1.15E+03	6.13E+03
RU-103	2.10E+03	NO DATA	8.96E+02	NO DATA	7.43E+03	7.83E+05	1.09E+05
RU-106	9.84E+04	NO DATA	1.24E+04	NO DATA	1.90E+05	1.61E+07	9.60E+05
AG-110m	1.38E+04	1.31E+04	7.99E+03	NO DATA	2.50E+04	6.75E+06	2.73E+05
TE-125m	4.88E+03	2.24E+03	6.67E+02_	_1.40E+03_	NO DATA	5.36E+05	7.50E+04
TE-127m	1.80E+04	8.16E+03	2.18E+03	4.38E+03	6.54E+04	1.66E+06	1.59E+05
TE-129m	1.39E+04	6.58E+03	2.25E+03	4.58E+03	5.19E+04	1.98E+06	4.05E+05
<u>l-130</u>	6.24E+03	1.78E+04	7.17E+03	1.49E+06	2.75E+04	NO DATA	9.12E+03
l-131	3.54E+04	4.91E+04	2.64E+04	1.46E+07	8.40E+04	NO DATA	6.49E+03
i-132	1.59E+03	4.38E+03	1.58E+03	1.51E+05	6.92E+03	NO DATA	1.27E+03
<u>l-133</u>	1.22E+04	2.05E+04	6.22E+03	2.92E+06	3.59E+04	NO DATA	1.03E+04
I-134	8.88E+02	2.32E+03	8.40E+02	3.95E+04	3.66E+03	NO DATA	2.04E+01
I-135	3.70E+03	9.44E+03	3.49E+03	6.21E+05	1.49E+04	NO DATA	6.95E+03
CS-134	5.02E+05	1.12E+06	5.49E+05	NO DATA	3.75E+05	1.46E+05	9.76E+03
CS-136	5.15E+04	1.94E+05	1.37E+05	NO DATA	1.10E+05	1.78E+04	1.09E+04
CS-137	6.70E+05	8.48E+05	3.11E+05	NO DATA	3.04E+05	1.21E+05	8.48E+03
BA-140	5.47E+04	6.70E+01	3.52E+03	NO DATA	2.28E+01	2.03E+06	2.29E+05
CE-141	2.84E+04	1.90E+04	2.17E+03	NO DATA	8.88E+03	6.14E+05	1.26E+05
CE-144	4.89E+06	2.02E+06	2.62E+05	NO DATA	1.21E+06	1.34E+07	8.64E+05
PR-143	1.34E+04	5.31E+03	6.62E+02	NO DATA	3.09E+03	4.83E+05	2.14E+05
ND-147	7.86E+03	8.56E+03	5.13E+02	NO DATA	5.02E+03	3.72E+05	1.82E+05

TABLE 5-19 INHALATION PATHWAY FACTORS - R^{I}_{aij} (ADULT) (mrem/yr per $\mu Ci/m^3$)

ORGAN: ISOTOPE	BONE	LIVER	T.BODY	THYROID	KIDNEY	LUNG	GI-LLI
H-3	NO DATA	1.26E+03	1.26E+03	1.26E+03	1.26E+03	1.26E+03	1.26E+03
C-14	1.82E+04	3.41E+03	3.41E+03	3.41E+03	3.41E+03	3.41E+03	3.41E+03
P-32	1.32E+06	7.71E+04	5.01E+04	NO DATA	NO DATA	NO DATA	8.64E+04
CR-51	NO DATA	NO DATA	1.00E+02	5.95E+01	2.28E+01	1.44E+04	3.32E+03
MN-54	NO DATA	3.96E+04	6.30E+03	NO DATA	9.84E+03	1.40E+06	7.74E+04
FE-55	2.46E+04	1.70E+04	3.94E+03	NO DATA	NO DATA	7.21E+04	6.03E+03
FE-59	1.18E+04	2.78E+04	1.06E+04	NO DATA	NO DATA	1.02E+06	1.88E+05
CO-58	NO DATA	1.58E+03	2.07E+03	NO DATA	NO DATA	9.28E+05	1.06E+05
CO-60	NO DATA	1.15E+04	1.48E+04	NO DATA	NO DATA	5.97E+06	2.85E+05
NI-63	4.32E+05	3.14E+04	1.45E+04	NO DATA	NO DATA	1.78E+05	1.34E+04
ZN-65	3.24E+04	1.03E+05	4.66E+04	NO DATA	6.90E+04	8.64E+05	5.34E+04
RB-86	NO DATA	1.35E+05	5.90E+04	NO DATA	NO DATA	NO DATA	1.66E+04
SR-89	3.04E+05	NO DATA	8.72E+03	NO DATA	NO DATA	1.40E+06	3.50E+05
SR-90	9.92E+07	NO DATA	6.10E+06	NO DATA	NO DATA	9.60E+06	7.22E+05
Y-90	2.09E+03	NO DATA	5.61E+01	NO DATA	NO DATA	1.70E+05	5.06E+05
Y-91	4.62E+05	NO DATA	1.24E+04	NO DATA	NO DATA	1.70E+06	3.85E+05
ZR-95	1.07E+05	3.44E+04	2.33E+04	NO DATA	5.42E+04	1.77E+06	1.50E+05
NB-95	1.41E+04	7.82E+03	4.21E+03	NO DATA	7.74E+03	5.05E+05	1.04E+05
MO-99	NO DATA	1.21E+02	2.30E+01	NO DATA	2.91E+02	9.12E+04	2.48E+05
TC-99m	1.03E-03	2.91E-03	3.70E-02	NO DATA	4.42E-02	7.64E+02	4.16E+03
RU-103	1.53E+03	NO DATA	6.58E+02	NO DATA	5.83E+03	5.05E+05	1.10E+05
RU-106	6.91E+04	NO DATA	8.72E+03	NO DATA	1.34E+05	9.36E+06	9.12E+05
AG-110m	1.08E+04	1.00E+04	5.94E+03	NO DATA	1.97E+04	4.63E+06	3.02E+05
TE-125m	3.42E+03	1.58E+03	4.67E+02	1.05E+03	1.24E+04	3.14E+05	7.06E+04
TE-127m	1.26E+04	5.77E+03	1.57E+03	3.29E+03	4.58E+04	9.60E+05	1.50E+05
TE-129m	9.76E+03	4.67E+03	1.58E+03	3.44E+03	3.66E+04	1.16E+06	3.83E+05
I-130	4.58E+03	1.34E+04	5.28E+03	1.14E+06	2.09E+04	NO DATA	7.69E+03
I-131	2.52E+04	3.58E+04	2.05E+04	1.19E+07	6.13E+04	NO DATA	6.28E+03
I-132	1.16E+03	3.26E+03	1.16E+03	1.14E+05	5.18E+03	NO DATA	4.06E+02
I-133	8.64E+03	1.48E+04	4.52E+03	2.15E+06	2.58E+04	NO DATA	8.88E+03
I-134	6.44E+02	1.73E+03	6.15E+02	2.98E+04	2.75E+03	NO DATA	1.01E+00
I-135	2.68E+03	6.98E+03	2.57E+03	4.48E+05	1.11E+04	NO DATA	5.25E+03
CS-134	3.73E+05	8.48E+05	7.28E+05	NO DATA	2.87E+05	9.76E+04	1.04E+04
CS-136	3.90E+04	1.46E+05	1.10E+05	NO DATA	8.56E+04	1.20E+04	1.17E+04
CS-137	4.78E+05	6.21E+05	4.28E+05	NO DATA	2.22E+05	7.52E+04	8.40E+03
BA-140	3.90E+04	4.90E+01	2.57E+03	NO DATA	1.67E+01	1.27E+06	2.18E+05
CE-141	1.99E+04	1.35E+04	1.53E+03	NO DATA	6.26E+03	3.62E+05	1.20E+05
CE-144	3.43E+06	1.43E+06	1.84E+05	NO DATA	8.48E+05	7.78E+06	8.16E+05
PR-143	9.36E+03	3.75E+03	4.64E+02	NO DATA	2.16E+03	2.81E+05	2.00E+05
<u>ND-147</u>	5.27E+03	6.10E+03	3.65E+02	NO DATA	3.56E+03	2.21E+05	1.73E+05

TABLE 5-20 COW MILK PATHWAY FACTORS - R^{C}_{aij} (INFANT) (m²rem/yr per μ Ci/sec)

ORGAN: ISOTOPE	BONE	LIVER	T.BODY	THYROID	KIDNEY	LUNG	GI-LLI
H-3	NO DATA	2.38E+03*	2.38E+03*	2.38E+03*	2.38E+03*	2.38E+03*	2.38E+03*
C-14	3.23E+06	6.89E+05	6.89E+05	6.89E+05	6.89E+05	6.89E+05	6.89E+05
P-32	1.60E+11	9.41E+09	6.20E+09	NO DATA	NO DATA	NO DATA	2.16E+09
CR-51	NO DATA	NO DATA	1.61E+05	1.05E+05	2.29E+04	2.04E+05	4.69E+06
MN-54	NO DATA	3.90E+07	8.84E+06	NO DATA	8.64E+06	NO DATA	1.43E+07
FE-55	1.35E+08	8.72E+07	2.33E+07	NO DATA	NO DATA	4.26E+07	1.11E+07
FE-59	2.25E+08	3.92E+08	1.55E+08	NO DATA	NO DATA	1.16E+08	1.87E+08
CO-58	NO DATA	2.43E+07	6.06E+07	NO DATA	NO DATA	NO DATA	6.05E+07
CO-60	NO DATA	8.82E+07	2.08E+08	NO DATA	NO DATA	NO DATA	2.10E+08
NI-63	3.50E+10	2.16E+09	1.21E+09	NO DATA	NO DATA	NO DATA	1.08E+08
ZN-65	5.55E+09	1.91E+10	8.78E+09	NO DATA	9.23E+09	NO DATA	1.61E+10
RB-86	NO DATA	2.23E+10	1.10E+10	NO DATA	NO DATA	NO DATA	5.70E+08
SR-89	1.26E+10	NO DATA	3.61E+08	NO DATA	NO DATA	NO DATA	2.59E+08
SR-90	1.22E+11	NO DATA	3.10E+10	NO DATA	NO DATA	NO DATA	1.52E+09
Y-90	6.83E+02	NO DATA	1.83E+01	NO DATA	NO DATA	NO DATA	9.43E+05
Y-91	7.33E+04	NO DATA	1.95E+03	NO DATA	NO DATA	NO DATA	5.26E+06
ZR-95	6.82E+03	1.66E+03	1.18E+03	NO DATA	1.79E+03	NO DATA	8.28E+05
NB-95	5.93E+05	2.44E+05	1.41E+05	NO DATA	1.75E+05	NO DATA	2.06E+08
MO-99	NO DATA	2.07E+08	4.04E+07	NO DATA	3.10E+08	NO DATA	6.83E+07
TC-99m	2.75E+01	5.66E+01	7.29E+02	NO DATA	6.09E+02	2.96E+01	1.64E+04
RU-103	8.67E+03	NO DATA	2.92E+03	NO DATA	1.81E+04	NO DATA	1.06E+05
RU-106	1.91E+05	NO DATA	2.38E+04	NO DATA	2.26E+05	NO DATA	1.45E+06
AG-110m	3.85E+08	2.81E+08	1.86E+08	NO DATA	4.02E+08	NO DATA	1.46E+10
TE-125m	1.51E+08	5.05E+07	2.04E+07	5.08E+07	NO DATA	NO DATA	7.19E+07
TE-127m	4.22E+08	1.40E+08	5.10E+07	1.22E+08	1.04E+09	NO DATA	1.70E+08
TE-129m	5.56E+08	1.91E+08	8.56E+07	2.14E+08	1.39E+09	NO DATA	3.32E+08
I-130	3.53E+06	7.76E+06	3.12E+06	8.70E+08	8.53E+06	NO DATA	1.66E+06
I-131	2.71E+09	3.19E+09	1.40E+09	1.05E+12	3.73E+09 [*]	NO DATA	1.14E+08
I-132	1.43E+00	2.90E+00	1.03E+00	1.36E+02	3.24E+00	NO DATA	2.35E+00
I-133	3.63E+07	5.28E+07	1.55E+07	9.60E+09	6.21E+07	NO DATA	8.93E+06
I-134	1.64E-11	3.36E-11	1.20E-11	7.86E-10	3.76E-11	NO DATA	3.48E-11
I-135	1.13E+05	2.24E+05	8.18E+04	2.01E+07	2.50E+05	NO DATA	8.12E+04
CS-134	3.65E+10	6.81E+10	6.88E+09	NO DATA	1.75E+10	7.19E+09	1.85E+08
CS-136	1.97E+09	5.81E+09	2.17E+09	NO DATA	2.31E+09	4.73E+08	8.82E+07
CS-137	5.15E+10	6.03E+10	4.27E+09	NO DATA	1.62E+10	6.44E+09	1.89E+08
BA-140	2.45E+08	2.45E+05	1.26E+07	NO DATA	5.72E+04	1.50E+05	5.92E+07
CE-141	4.34E+04	2.65E+04	3.12E+03	NO DATA	8.17E+03	ŅO DATA	1.37E+07
CE-144	2.34E+06	9.56E+05	1.31E+05	NO DATA	3.87E+05	NO DATA	1.34E+08
PR-143	1.49E+03	5.56E+02	7.37E+01	NO DATA	2.07E+02	NO DATA	7.85E+05
ND-147	8.79E+02	9.03E+02	5.53E+01	NO DATA	3.48E+02	NO DATA	5.72E+05
	0						

^{*}mrem/yr per µCi/m³

TABLE 5-21 COW MILK PATHWAY FACTORS - R^{C}_{aij} (CHILD) (m²mrem/yr per μ Ci/sec)

ORGAN: ISOTOPE	BONE	LIVER	T.BODY	THYROID	KIDNEY	LUNG	GI-LLI
H-3	NO DATA	1.57E+03*	1.57E+03*	1.57E+03*	1.57E+03*	1.57E+03*	1,57E+03*
C-14	1.65E+06	3.29E+05	3.29E+05	3.29E+05	3.29E+05	3.29E+05	3.29E+05
P-32	7.79E+10	3.64E+09	3.00E+09	NO DATA	NO DATA	NO DATA	2.15E+09
CR-51	NO DATA	NO DATA	1.01E+05	5.63E+04	1.54E+04	1.03E+05	5.38E+06
MN-54	NO DATA	2.10E+07	5.59E+06	NO DATA	5.88E+06	NO DATA	1.76E+07
FE-55	1.12E+08	5.94E+07	1.84E+07	NO DATA	NO DATA	3.36E+07	1.10E+07
FE-59	1.20E+08	1.95E+08	9.71E+07	NO DATA	NO DATA	5.65E+07	2.03E+08
CO-58	NO DATA	1.21E+07	3.71E+07	NO DATA	NO DATA	NO DATA	7.08E+07
CO-60	NO DATA	4.32E+07	1.27E+08	NO DATA	NO DATA	NO DATA	2.39E+08
NI-63	2.97E+10	1.59E+09	1.01E+09	NO DATA	NO DATA	NO DATA	1.07E+08
ZN-65	4.13E+09	1.10E+10	6.83E+09	NO DATA	6.92E+09	NO DATA	1.93E+09
RB-86	NO DATA	8.78E+09	5.40E+09	NO DATA	NO DATA	NO DATA	5.65E+08
SR-89	6.63E+09	NO DATA	1.89E+08	NO DATA	NO DATA	NO DATA	2.57E+08
SR-90	1.12E+11	NO DATA	2.84E+10	NO DATA	NO DATA	NO DATA	1.51E+09
Y-90	3.23E+02	NO DATA	8.65E+00	NO DATA	NO DATA	NO DATA	9.20E+05
Y-91	3.90E+04	NO DATA	1.04E+03	NO DATA	NO DATA	NO DATA	5.20E+06
ZR-95	3.84E+03	8.44E+02	7.51E+02	NO DATA	1.21E+03	NO DATA	8.80E+05
NB-95	3.18E+05	1.24E+05	8.84E+04	NO DATA	1.16E+05	NO DATA	2.29E+08
MO-99	NO DATA	8.15E+07	2.02E+07	NO DATA	1.74E+08	NO DATA	6.74E+07
TC-99m	1.32E+01	2.58E+01	4.28E+02	NO DATA	3.75E+02	1.31E+01	1.47E+04
RU-103	4.29E+03	NO DATA	1.65E+03	NO DATA	1.08E+04	NO DATA	1.11E+05
RU-106	9.25E+04	NO DATA	1.15E+04	NO DATA	1.25E+05	NO DATA	1.44E+06
AG-110m	2.09E+08	1.41E+08	1.13E+08	NO DATA	2.63E+08	NO DATA	1.68E+10
TE-125m	7.39E+07	2.00E+07	9.85E+07	2.07E+07	NO DATA	NO DATA	7.13E+07
TE-127m	2.08E+08	5.61E+07	2.47E+07	4.98E+07	5.94E+08	NO DATA	1.69E+08
TE-129m	2.71E+08	7.58E+07	4.21E+07	8.74E+07	7.97E+08	NO DATA	3.31E+08
I-130	1.72E+06	3.47E+06	1.79E+06	3.82E+08	5.19E+06	NO DATA	1.62E+06
l-131	1.30E+09	1.31E+09	7.44E+08	4.33E+11	2.15E+09	NO DATA	1.17E+08
I-132	6.91E-01	1.27E+00	5.84E-01	5.89E+01	1.94E+00	NO DATA	1.49E+00
I-133	1.72E+07	2.12E+07	8.03E+06	3.94E+09	3.54E+07	NO DATA	8.56E+06
I-134	7.92E-12	1.47E-11	6.77E-12	3.38E-10	2.25E-11	NO DATA	9.75E-12
I-135	5.43E+04	9.77E+04	4.62E+04	8.56E+06	1.50E+05	NO DATA	7.44E+04
CS-134	2.27E+10	3.72E+10	7.85E+09	NO DATA	1.15E+10	4.14E+09	2.01E+08
CS-136	1.01E+09	2.78E+09	1.80E+09	NO DATA	1.48E+09	2.21E+08	9.76E+07
CS-137	3.23E+10	3.09E+10	4.56E+09	NO DATA	1.01E+10	3.63E+09	1.94E+08
BA-140	1.18E+08	1.03E+05	6.84E+06	NO DATA	3.37E+04	6.12E+04	5.94E+07
CE-141	2.19E+04	1.09E+04	1.62E+03	NO DATA	4.78E+03	NO DATA	1.36E+07
CE-144	1.63E+06	5.10E+05	8.68E+04	NO DATA	2.82E+05	NO DATA	1.33E+08
PR-143	7.19E+02	2.16E+02	3.57E+01	NO DATA	1.17E+02	NO DATA	7.76E+05
ND-147	4.44E+02	3.59E+02	2.78E+01	NO DATA	1.97E+02	NO DATA	5.69E+05

^{*}mrem/yr per µCi/m³

TABLE 5-22 ${\hbox{COW MILK PATHWAY FACTORS - R}^C}_{aij} \, (\hbox{TEEN}) \\ ({\hbox{m}^2} {\hbox{mrem/yr per } \mu Ci}) \\$

ORGAN: ISOTOPE	BONE	LIVER	T.BODY	THYROID	KIDNEY	LUNG	GI-LLI
H-3	NO DATA	9.92E+02*	9.92E+02*	9.92E+02*	9.92E+02*	9.92E+02*	9.92E+02*
C-14	6.70E+05	1.34E+05	1.34E+05	1.34E+05	1.34E+05	1.34E+05	1.34E+05
P-32	3.15E+10	1.95E+09	1.22E+09	NO DATA	NO DATA	NO DATA	2.64E+09
CR-51	NO DATA	NO DATA	5.00E+04	2.78E+04	1.10E+04	7.14E+04	8.41E+06
MN-54	NO DATA	1.40E+07	2.78E+06	NO DATA	4.19E+06	NO DATA	2.88E+07
FE-55	4.46E+07	3.16E+07	7.38E+06	NO DATA	NO DATA	2.01E+07	1.37E+07
FE-59	5.18E+07	1.21E+08	4.67E+07	NO DATA	NO DATA	3.81E+07	2.68E+08
CO-58	NO DATA	7.98E+06	1.84E+07	NO DATA	NO DATA	NO DATA	1.10E+08
CO-60	NO DATA	2.78E+07	6.26E+07	NO DATA	NO DATA	NO DATA	3.62E+08
NI-63	1.18E+10	8.34E+08	4.00E+08	NO DATA	NO DATA	NO DATA	1.33E+08
ZN-65	2.11E+09	7.32E+09	3.41E+09	NO DATA	4.68E+09	NO DATA	3.10E+09
RB-86	NO DATA	4.74E+09	2.23E+09	NO DATA	NO DATA	NO DATA	7.01E+08
SR-89	2.68E+09	NO DATA	7.67E+07	NO DATA	NO DATA	NO DATA	3.19E+08
SR-90	6.62E+10	NO DATA	1.64E+10	NO DATA	NO DATA	NO DATA	1.86E+09
Y-90	1.31E+02	NO DATA	3.53E+00	NO DATA	NO DATA	NO DATA	1.08E+06
Y-91	1.58E+04	NO DATA	4.24E+02	NO DATA	NO DATA	NO DATA	6.48E+06
ZR-95	1.65E+03	5.20E+02	3.58E+02	NO DATA	7.65E+02	NO DATA	1.20E+06
NB-95	1.41E+05	7.81E+04	4.30E+04	NO DATA	7.57E+04	NO DATA	3.34E+08
MO-99	NO DATA	4.46E+07	8.50E+06	NO DATA	1.02E+08	NO DATA	7.98E+07
TC-99m	5.74E+00	1.60E+01	2.08E+02	NO DATA	2.39E+02	8.89E+00	1.05E+04
RU-103	1.81E+03	NO DATA	7.73E+02	NO DATA	6.37E+03	NO DATA	1.51E+05
RU-106	3.75E+04	NO DATA	4.73E+03	NO DATA	7.23E+04	NO DATA	1.80E+06
AG-110m	9.64E+07	9.12E+07	5.55E+07	NO DATA	1.74E+08	NO DATA	2.56E+10
TE-125m	3.01E+07	1.08E+07	4.02E+06	8.41E+06	NO DATA	NO DATA	8.88E+07
TE-127m	8.43E+07	2.99E+07	1.00E+07	2.01E+07	3.42E+08	NO DATA	2.10E+08
TE-129m	1.10E+08	4.09E+07	1.74E+07	3.56E+07	4.61E+08	NO DATA	4.14E+08
I-130	7.33E+05	2.12E+06	8.47E+05	1.73E+08	3.27E+06	NO DATA	1.63E+06
I-131	5.36E+08	7.50E+08	4.03E+08	2.19E+11	1.29E+09	NO DATA	1.48E+08
I-132	2.90E-01	7.59E-01	2.72E-01	2.56E+01	1.20E+00	NO DATA	3.31E-01
I-133	7.06E+06	1.20E+07	3.65E+06	1.67E+09	2.10E+07	NO DATA	9.06E+06
I-134	3.34E-12	8.86E-12	3.18E-12	1.48E-10	1.40E-11	NO DATA	1.17E-13
I-135	2.29E+04	5.90E+04	2.19E+04	3.80E+06	9.32E+04	NO DATA	6.54E+04
CS-134	9.79E+09	2.30E+10	1.07E+10	NO DATA	7.32E+09	2.80E+09	2.87E+08
CS-136	4.48E+08	1.76E+09	1.18E+09	NO DATA	9.59E+08	1.51E+08	1.42E+08
CS-137	1.33E+10	1.77E+10	6.18E+09	NO DATA	6.03E+09	2.34E+09	2.52E+08
BA-140	4.85E+07	5.95E+04	3.13E+06	NO DATA	2.02E+04	4.00E+04	7.49E+07
CE-141	8.88E+03	5.93E+03	6.81E+02	NO DATA	2.79E+03	NO DATA	1.70E+07
CE-144	6.61E+05	2.73E+05	3.55E+04	NO DATA	1.63E+05	NO DATA	1.66E+08
PR-143	2.91E+02	1.16E+02	1.45E+01	NO DATA	6.75E+01	NO DATA	9.57E+05
ND-147	1.81E+02	1.97E+02	1.18E+01	NO DATA	1.16E+02	NO DATA	7.10E+05
	0						

^{*}mrem/yr per µCi/m³

TABLE 5-23 COW MILK PATHWAY FACTORS - R^{C}_{aij} (ADULT) (m²mrem/yr per μ Ci/sec)

ORGAN: ISOTOPE	BONE	LIVER	T.BODY	THYROID	KIDNEY	LUNG	GI-LLI
H-3	NO DATA	7.62E+02*	7,62E+02*	7.62E+02*	7.62E+02*	7.62E+02*	7.62E+02*
C-14	3.63E+05	7.26E+04	7.26E+04	7.26E+04	7.26E+04	7.26E+04	7.26E+04
P-32	1.71E+10	1.06E+09	6.61E+08	NO DATA	NO DATA	NO DATA	1.92E+09
CR-51	NO DATA	NO DATA	2.85E+04	1.70E+04	6.27E+03	3.78E+04	7.16E+06
MN-54	NO DATA	8.41E+06	1.60E+06	NO DATA	2.50E+06	NO DATA	2.58E+07
FE-55	2.51E+07	1.73E+07	4.04E+06	NO DATA	NO DATA	9.68E+06	9.95E+06
FE-59	2.97E+07	6.99E+07	2.68E+07	NO DATA	NO DATA	1.95E+07	2.33E+08
CO-58	NO DATA	4.72E+06	1.06E+07	NO DATA	NO DATA	NO DATA	9.57E+07
CO-60	NO DATA	1.64E+07	3.62E+07	NO DATA	NO DATA	NO DATA	3.08E+08
NI-63	6.73E+09	4.67E+08	2.26E+08	NO DATA	NO DATA	NO DATA	9.74E+07
ZN-65	1.37E+09	4.37E+09	1.98E+09	NO DATA	2.93E+09	NO DATA	2.75E+09
RB-86	NO DATA	2.60E+09	1.21E+09	NO DATA	NO DATA	NO DATA	5.12E+08
SR-89	1.45E+09	NO DATA	4.16E+07	NO DATA	NO DATA	NO DATA	2.33E+08
SR-90	4.68E+10	NO DATA	1.15E+10	NO DATA	NO DATA	NO DATA	1.35E+09
Y-90	7.10E+01	NO DATA	1.90E+00	NO DATA	NO DATA	NO DATA	7.53E+05
Y-91	8.60E+03	NO DATA	2.30E+02	NO DATA	NO DATA	NO DATA	4.73E+06
ZR-95	9.45E+02	3.03E+02	2.05E+02	NO DATA	4.76E+02	NO DATA	9.61E+05
NB-95	8.25E+04	4.59E+04	2.47E+04	NO DATA	4.54E+04	NO DATA	2.79E+08
MO-99	NO DATA	2.48E+07	4.72E+06	NO DATA	5.61E+07	NO DATA	5.74E+07
TC-99m	3.31E+00	9.35E+00	1.19E+02	NO DATA	1.42E+02	4.58E+00	5.53E+03
RU-103	1.02E+03	NO DATA	4.39E+02	NO DATA	3.89E+03	NO DATA	1.19E+05
RU-106	2.04E+04	NO DATA	2.58E+03	NO DATA	3.94E+04	NO DATA	1.32E+06
AG-110m	5.82E+07	5.39E+07	3.20E+07	NO DATA	1.06E+08	NO DATA	2.20E+10
TE-125m	1.63E+07	5.91E+06	2.19E+06	4.91E+06	6.64E+07	NO DATA	6.52E+07
TE-127m	4.58E+07	1.64E+07	5.58E+06	1.17E+07	1.86E+08	NO DATA	1.53E+08
TE-129m	6.01E+07	2.24E+07	9.52E+06	2.07E+07	2.51E+08	NO DATA	3.03E+08
I-130	4.16E+05	1.23E+06	4.84E+05	1.04E+08	1.91E+06	NO DATA	1.06E+06
I-131	2.97E+08	4.24E+08	2.43E+08	1.39E+11	7.27E+08	NO DATA	1.12E+08
I-132	1.65E-01	4.40E-01	1.54E-01	1.54E+01	7.02E-01	NO DATA	8.27E-02
I-133	3.86E+06	6.72E+06	2.05E+06	9.87E+08	1.17E+07	NO DATA	6.04E+06
I-134	1.89E-12	5.13E-12	1.83E-12	8.88E-11	8.15E-12	NO DATA	4.47E-15
I-135	1.29E+04	3.39E+04	1.25E+04	2.23E+06	5.43E+04	NO DATA	3.83E+04
CS-134	5.67E+09	1.35E+10	1.10E+10	NO DATA	4.37E+09	1.45E+09	2.36E+08
CS-136	2.64E+08	1.04E+09	7.49E+08	NO DATA	5.79E+08	7.94E+07	1.18E+08
CS-137	7.39E+09	1.01E+10	6.62E+09	NO DATA	3.43E+09	1.14E+09	1.96E+08
BA-140	2.72E+07	3.42E+04	1.78E-06	NO DATA	1.16E+04	1.96E+04	5.60E+07
CE-141	4.84E+03	3.27E+03	3.71E+02	NO DATA	1.52E+03	NO DATA	1.25E+07
CE-144	3.58E+05	1.50E+05	1.92E+04	NO DATA	8.87E+04	NO DATA	1.21E+08
PR-143	1.58E+02	6.35E+01	7.84E+00	NO DATA	3.66E+01	NO DATA	6.93E+05
ND-147	9.44E+01	1.09E+02	6.53E+00	NO DATA	6.38E+01	NO DATA	5.24E+05
							•

^{*}mrem/yr per µCi/m³

TABLE 5-24 GOAT MILK PATHWAY FACTORS - R^{C}_{aij} (INFANT) (m²rem/yr per μ Ci/sec)

H-3	ORGAN: ISOTOPE	BONE	LIVER	T.BODY	THYROID	KIDNEY	LUNG	GI-LLI
P-82 1,90E±11 1,12E±10 7,46E±09 NO DATA NO DATA AO DATA 2,46E±04 2,68E±05 MN-54 NO DATA 4,68E±06 1.06E±06 NO DATA 1.04E±06 NO DATA 1.72E±06 FE-55 1.75E±06 1.13E±06 3.02E±05 NO DATA NO DATA 1.50E±06 2.48E±06 CO-58 NO DATA 2.90E±06 7.24E±06 NO DATA NO DATA 1.50E±06 2.48E±06 CO-60 NO DATA 2.90E±06 7.24E±06 NO DATA NO DATA NO DATA NO DATA NO DATA 1.50E±06 2.48E±07 NO DATA 1.29E±07 ZN-65 6.64E±08 2.28E±09 1.05E±09 NO DATA NO DATA NO DATA NO DATA 1.92E±09 RP-89 2.64E±10 NO DATA 2.65E±09 1.31E±09 NO DATA NO DATA NO DATA 1.92E±03 SR-90 2.55E±11 NO DATA 2.56E±09 NO DATA <t< td=""><td>H-3</td><td>NO DATA</td><td>4.86E+03*</td><td>4.86E+03*</td><td>4.86E+03*</td><td>4.86E+03*</td><td>4.86E+03*</td><td>4.86E+03*</td></t<>	H-3	NO DATA	4.86E+03*	4.86E+03*	4.86E+03*	4.86E+03*	4.86E+03*	4.86E+03*
CR-51 NO DATA NO DATA 1.93E+04 1.26E+04 2.75E+03 2.45E+04 5.63E+05 MN-54 NO DATA 4.68E+06 1.06E+06 NO DATA 1.04E+06 NO DATA 1.72E+06 FE-55 1.75E+06 1.13E+06 3.02E+05 NO DATA NO DATA NO DATA 5.53E+05 1.44E+05 FE-59 2.91E+06 5.08E+06 2.00E+06 NO DATA NO DA	C-14	3.23E+06	6.89E+05	6.89E+05	6.89E+05	6.89E+05	6.89E+05	6.89E+05
MN-54	P-32	1.90E+11	1.12E+10	7.46E+09		NO DATA	NO DATA	2.58E+09
MN-54	CR-51						2.45E+04	
FE-55	MN-54	NO DATA	4.68E+06	1.06E+06			NO DATA	1.72E+06
CO-58 NO DATA 2.90E-06 7.24E-06 NO DATA NO DATA 7.23E-06 CO-60 NO DATA 1.06E+07 2.49E+07 NO DATA NO DATA NO DATA 2.51E+07 NI-63 4.19E+09 2.59E+08 1.45E+08 NO DATA NO DATA NO DATA 1.29E+07 ZN-65 6.64E+08 2.28E+09 1.05E+09 NO DATA NO DATA NO DATA 1.29E+09 RB-86 NO DATA 2.65E+09 1.31E+09 NO DATA NO DATA NO DATA 1.92E+09 RB-86 NO DATA 2.65E+09 1.31E+09 NO DATA NO DATA NO DATA NO DATA 5.42E+08 SR-90 2.55E+11 NO DATA 6.50E+10 NO DATA NO DATA NO DATA NO DATA 5.42E+08 SR-90 2.55E+11 NO DATA 6.50E+10 NO DATA NO DATA NO DATA NO DATA 3.19E+09 Y-90 8.19E+01 NO DATA 2.19E+00 NO DATA NO DATA NO DATA NO DATA 3.19E+09 Y-90 8.19E+01 NO DATA 2.34E+02 NO DATA NO DATA NO DATA NO DATA 1.13E+05 ZR-95 8.16E+02 1.99E+02 1.41E+02 NO DATA 2.14E+02 NO DATA NO DATA 9.90E+04 NB-95 7.12E+04 2.93E+04 1.69E+04 NO DATA 2.10E+04 NO DATA 2.47E+07 NO DATA 2.48E+07 4.84E+06 NO DATA 3.71E+07 NO DATA 8.18E+06 TC-99m 3.26E+00 6.73E+00 8.67E+01 NO DATA 2.16E+03 NO DATA 3.47E+02 NO DATA 2.16E+03 NO DATA 3.6EE+04 NO DATA 3.6EE+05 NO DATA 3.6EE+06 NO DATA 3.6EE+06 NO DATA 3.6EE+06 NO DATA 3.6EE+07 3.87E+07 NO DATA 3.6EE+06 NO DATA 3.6EE+07 3.87E+07 NO DATA 3.6EE+06 NO DATA 3.6EE+06 NO DATA 3.6EE+06 NO DATA 3.75E+07 NO DATA 3.75E+05 NO DA	FE-55	1.75E+06		3.02E+05	NO DATA	NO DATA	5.53E+05	1.44E+05
CO-58 NO DATA 2.90E-06 7.24E-06 NO DATA NO DATA 7.23E-06 CO-60 NO DATA 1.06E+07 2.49E+07 NO DATA NO DATA NO DATA 2.51E+07 NI-63 4.19E+09 2.59E+08 1.45E+08 NO DATA NO DATA NO DATA 1.29E+07 ZN-65 6.64E+08 2.28E+09 1.05E+09 NO DATA NO DATA NO DATA 1.29E+09 RB-86 NO DATA 2.65E+09 1.31E+09 NO DATA NO DATA NO DATA 1.92E+09 RB-86 NO DATA 2.65E+09 1.31E+09 NO DATA NO DATA NO DATA NO DATA 5.42E+08 SR-90 2.55E+11 NO DATA 6.50E+10 NO DATA NO DATA NO DATA NO DATA 5.42E+08 SR-90 2.55E+11 NO DATA 6.50E+10 NO DATA NO DATA NO DATA NO DATA 3.19E+09 Y-90 8.19E+01 NO DATA 2.19E+00 NO DATA NO DATA NO DATA NO DATA 3.19E+09 Y-90 8.19E+01 NO DATA 2.34E+02 NO DATA NO DATA NO DATA NO DATA 1.13E+05 ZR-95 8.16E+02 1.99E+02 1.41E+02 NO DATA 2.14E+02 NO DATA NO DATA 9.90E+04 NB-95 7.12E+04 2.93E+04 1.69E+04 NO DATA 2.10E+04 NO DATA 2.47E+07 NO DATA 2.48E+07 4.84E+06 NO DATA 3.71E+07 NO DATA 8.18E+06 TC-99m 3.26E+00 6.73E+00 8.67E+01 NO DATA 2.16E+03 NO DATA 3.47E+02 NO DATA 2.16E+03 NO DATA 3.6EE+04 NO DATA 3.6EE+05 NO DATA 3.6EE+06 NO DATA 3.6EE+06 NO DATA 3.6EE+06 NO DATA 3.6EE+07 3.87E+07 NO DATA 3.6EE+06 NO DATA 3.6EE+07 3.87E+07 NO DATA 3.6EE+06 NO DATA 3.6EE+06 NO DATA 3.6EE+06 NO DATA 3.75E+07 NO DATA 3.75E+05 NO DA	FE-59	2.91E+06	5.08E+06	2.00E+06	NO DATA	NO DATA	1.50E+06	2.43E+06
NI-63	CO-58	NO DATA					NO DATA	
NI-63	CO-60							
ZN-65	NI-63	4.19E+09	2.59E+08	1.45E+08	NO DATA	NO DATA	NO DATA	1.29E+07
SR-89 2.64E+10 NO DATA 7.56E+08 NO DATA NO DATA 5.42E+08 SR-90 2.55E+11 NO DATA 6.50E+10 NO DATA NO DATA AND DATA 3.19E+09 Y-90 8.19E+01 NO DATA 2.19E+00 NO DATA 0.00 DATA NO DATA NO DATA 0.00 DATA							NO DATA	
SR-90 2.55E+11 NO DATA 6.50E+10 NO DATA NO DATA 3.19E+09 Y-90 8.19E+01 NO DATA 2.19E+00 NO DATA AND DATA NO DATA 0.00 NO DATA 1.18E+02 NO DATA NO DATA 2.14E+02 NO DATA 2.47E+07 MO-99 NO DATA 2.48E+07 4.84E+06 NO DATA 3.71E+07 NO DATA 8.18E+06 TC-99m 3.26E+00 6.73E+00 8.67E+01 NO DATA 2.16E+03 NO DATA 1.96E+03 RU-106 2.28E+04 NO DATA 2.84E+03 NO DATA 2.69E+04 NO DATA 1.25E+00 HU-106 2.28E+06 3.37E+07 2.23E+07 NO DATA 4.83E+07 NO DATA 1.75E+09								
SR-90 2.55E+11 NO DATA 6.50E+10 NO DATA NO DATA 3.19E+09 Y-90 8.19E+01 NO DATA 2.19E+00 NO DATA AND DATA NO DATA 0.00 NO DATA 1.18E+02 NO DATA NO DATA 2.14E+02 NO DATA 2.47E+07 MO-99 NO DATA 2.48E+07 4.84E+06 NO DATA 3.71E+07 NO DATA 8.18E+06 TC-99m 3.26E+00 6.73E+00 8.67E+01 NO DATA 2.16E+03 NO DATA 1.96E+03 RU-106 2.28E+04 NO DATA 2.84E+03 NO DATA 2.69E+04 NO DATA 1.25E+00 HU-106 2.28E+06 3.37E+07 2.23E+07 NO DATA 4.83E+07 NO DATA 1.75E+09	SR-89	2.64E+10	NO DATA	7.56E+08	NO DATA	NO DATA	NO DATA	5.42E+08
Y-90 8.19E+01 NO DATA 2.19E+00 NO DATA NO DATA NO DATA 1.13E+05 Y-91 8.78E+03 NO DATA 2.34E+02 NO DATA NO DATA NO DATA 6.29E+05 ZR-95 8.16E+02 1.99E+02 1.41E+02 NO DATA 2.14E+02 NO DATA 9.90E+04 NB-95 7.12E+04 2.93E+04 1.69E+04 NO DATA 2.10E+04 NO DATA 2.47E+07 MO-99 NO DATA 2.48E+07 4.84E+06 NO DATA 3.71E+07 NO DATA 8.18E+06 TC-99m 3.26E+00 6.73E+00 8.67E+01 NO DATA 2.16E+03 NO DATA 8.18E+06 RU-103 1.04E+03 NO DATA 3.47E+02 NO DATA 2.16E+03 NO DATA 1.26E+04 RU-106 2.28E+04 NO DATA 2.84E+03 NO DATA 2.69E+04 NO DATA 1.75E+09 TE-125m 1.80E+07 3.37E+07 2.23E+07 NO DATA 4.83E+07 NO DATA 8.58E+06 TE-129m 6.68								
Y-91 8.78E+03 NO DATA 2.34E+02 NO DATA NO DATA 6.29E+05 ZR-95 8.16E+02 1.99E+02 1.41E+02 NO DATA 2.14E+02 NO DATA 9.90E+04 NB-95 7.12E+04 2.93E+04 1.69E+04 NO DATA 2.10E+04 NO DATA 2.47E+07 MO-99 NO DATA 2.48E+07 4.84E+06 NO DATA 3.71E+07 NO DATA 8.18E+06 TC-99m 3.26E+00 6.73E+00 8.67E+01 NO DATA 7.24E+01 3.52E+00 1.96E+03 RU-103 1.04E+03 NO DATA 3.47E+02 NO DATA 2.16E+03 NO DATA 1.26E+04 RU-106 2.28E+04 NO DATA 2.84E+03 NO DATA 2.69E+04 NO DATA 1.75E+09 TE-125m 1.80E+07 3.37E+07 2.23E+06 6.06E+06 NO DATA 4.83E+07 NO DATA 1.75E+09 TE-129m 6.68E+07 1.67E+07 6.10E+06 1.46E+07 1.24E+08 NO DATA 3.99E+07 I-130 <t< td=""><td></td><td></td><td></td><td></td><td></td><td></td><td></td><td></td></t<>								
ZR-95								
NB-95								
MO-99 NO DATA 2.48E+07 4.84E+06 NO DATA 3.71E+07 NO DATA 8.18E+06 TC-99m 3.26E+00 6.73E+00 8.67E+01 NO DATA 7.24E+01 3.52E+00 1.96E+03 RU-103 1.04E+03 NO DATA 3.47E+02 NO DATA 2.16E+03 NO DATA 1.26E+04 RU-106 2.28E+04 NO DATA 2.84E+03 NO DATA 2.69E+04 NO DATA 1.73E+05 AG-110m 4.62E+07 3.37E+07 2.23E+07 NO DATA 4.83E+07 NO DATA 1.75E+09 TE-125m 1.80E+07 6.02E+06 2.43E+06 6.06E+06 NO DATA NO DATA 8.58E+06 TE-127m 5.04E+07 1.67E+07 6.10E+06 1.46E+07 1.24E+08 NO DATA 3.99E+07 I-130 4.22E+06 9.28E+06 3.73E+06 1.04E+09 1.02E+07 NO DATA 1.99E+06 I-131 3.25E+09 3.83E+09 1.26E+12 4.48E+09 NO DATA 1.37E+08 I-132 1.73E+00								
TC-99m 3.26E+00 6.73E+00 8.67E+01 NO DATA 7.24E+01 3.52E+00 1.96E+03 RU-103 1.04E+03 NO DATA 3.47E+02 NO DATA 2.16E+03 NO DATA 1.26E+04 RU-106 2.28E+04 NO DATA 2.84E+03 NO DATA 2.69E+04 NO DATA 1.75E+05 AG-110m 4.62E+07 3.37E+07 2.23E+07 NO DATA 4.83E+07 NO DATA 1.75E+09 TE-125m 1.80E+07 6.02E+06 2.43E+06 6.06E+06 NO DATA NO DATA 8.58E+06 TE-127m 5.04E+07 1.67E+07 6.10E+06 1.46E+07 1.24E+08 NO DATA 2.03E+07 TE-129m 6.68E+07 2.29E+07 1.03E+07 2.57E+07 1.67E+08 NO DATA 3.99E+07 1-130 4.22E+06 9.28E+06 3.73E+06 1.04E+09 1.02E+07 NO DATA 1.99E+06 1-131 3.25E+09 3.83E+09 1.69E+09 1.26E+12 4.48E+09 NO DATA 1.37E+08 1-132								
RU-103 1.04E+03 NO DATA 3.47E+02 NO DATA 2.16E+03 NO DATA 1.26E+04 RU-106 2.28E+04 NO DATA 2.84E+03 NO DATA 2.69E+04 NO DATA 1.73E+05 AG-110m 4.62E+07 3.37E+07 2.23E+07 NO DATA 4.83E+07 NO DATA 1.75E+09 TE-125m 1.80E+07 6.02E+06 2.43E+06 6.06E+06 NO DATA NO DATA 8.58E+06 TE-127m 5.04E+07 1.67E+07 6.10E+06 1.46E+07 1.24E+08 NO DATA 2.03E+07 TE-129m 6.68E+07 2.29E+07 1.03E+07 2.57E+07 1.67E+08 NO DATA 3.99E+07 1-130 4.22E+06 9.28E+06 3.73E+06 1.04E+09 1.02E+07 NO DATA 1.37E+08 1-131 3.25E+09 3.83E+09 1.69E+09 1.26E+12 4.48E+09 NO DATA 2.84E+00 1-133 4.34E+07 6.32E+07 1.85E+07 1.15E+10 7.43E+07 NO DATA 1.07E+07 1-134								
RU-106 2.28E+04 NO DATA 2.84E+03 NO DATA 2.69E+04 NO DATA 1.73E+05 AG-110m 4.62E+07 3.37E+07 2.23E+07 NO DATA 4.83E+07 NO DATA 1.75E+09 TE-125m 1.80E+07 6.02E+06 2.43E+06 6.06E+06 NO DATA NO DATA 8.58E+06 TE-127m 5.04E+07 1.67E+07 6.10E+06 1.46E+07 1.24E+08 NO DATA 2.03E+07 TE-129m 6.68E+07 2.29E+07 1.03E+07 2.57E+07 1.67E+08 NO DATA 3.99E+07 I-130 4.22E+06 9.28E+06 3.73E+06 1.04E+09 1.02E+07 NO DATA 1.99E+06 I-131 3.25E+09 3.83E+09 1.69E+09 1.26E+12 4.48E+09 NO DATA 1.37E+08 I-132 1.73E+00 3.50E+00 1.25E+00 1.64E+02 3.91E+00 NO DATA 2.84E+00 I-133 4.34E+07 6.32E+07 1.85E+07 1.15E+10 7.43E+07 NO DATA 1.07E+07 I-134								
AG-110m 4.62E+07 3.37E+07 2.23E+07 NO DATA 4.83E+07 NO DATA 1.75E+09 TE-125m 1.80E+07 6.02E+06 2.43E+06 6.06E+06 NO DATA NO DATA 8.58E+06 TE-127m 5.04E+07 1.67E+07 6.10E+06 1.46E+07 1.24E+08 NO DATA 2.03E+07 TE-129m 6.68E+07 2.29E+07 1.03E+07 2.57E+07 1.67E+08 NO DATA 3.99E+07 1-130 4.22E+06 9.28E+06 3.73E+06 1.04E+09 1.02E+07 NO DATA 1.99E+06 1-131 3.25E+09 3.83E+09 1.69E+09 1.26E+12 4.48E+09 NO DATA 1.37E+08 1-132 1.73E+00 3.50E+00 1.25E+00 1.64E+02 3.91E+00 NO DATA 2.84E+00 1-133 4.34E+07 6.32E+07 1.85E+07 1.15E+10 7.43E+07 NO DATA 1.07E+07 1-134 1.97E-11 4.04E-11 1.44E-11 9.42E-10 A.52E-11 NO DATA 4.18E-11 1-135	RU-106			2.84E+03	NO DATA	2.69E+04	NO DATA	
TE-125m 1.80E+07 6.02E+06 2.43E+06 6.06E+06 NO DATA NO DATA 8.58E+06 TE-127m 5.04E+07 1.67E+07 6.10E+06 1.46E+07 1.24E+08 NO DATA 2.03E+07 TE-129m 6.68E+07 2.29E+07 1.03E+07 2.57E+07 1.67E+08 NO DATA 3.99E+07 1-130 4.22E+06 9.28E+06 3.73E+06 1.04E+09 1.02E+07 NO DATA 1.99E+06 1-131 3.25E+09 3.83E+09 1.69E+09 1.26E+12 4.48E+09 NO DATA 1.37E+08 1-132 1.73E+00 3.50E+00 1.25E+00 1.64E+02 3.91E+00 NO DATA 2.84E+00 1-133 4.34E+07 6.32E+07 1.85E+07 1.15E+10 7.43E+07 NO DATA 1.07E+07 1-134 1.97E-11 4.04E-11 1.44E-11 9.42E-10 4.52E-11 NO DATA 4.18E-11 1-135 1.36E+05 2.70E+05 9.85E+04 2.42E+07 3.01E+05 NO DATA 9.78E+04 CS-134								
TE-127m 5.04E+07 1.67E+07 6.10E+06 1.46E+07 1.24E+08 NO DATA 2.03E+07 TE-129m 6.68E+07 2.29E+07 1.03E+07 2.57E+07 1.67E+08 NO DATA 3.99E+07 I-130 4.22E+06 9.28E+06 3.73E+06 1.04E+09 1.02E+07 NO DATA 1.99E+06 I-131 3.25E+09 3.83E+09 1.69E+09 1.26E+12 4.48E+09 NO DATA 1.37E+08 I-132 1.73E+00 3.50E+00 1.25E+00 1.64E+02 3.91E+00 NO DATA 2.84E+00 I-133 4.34E+07 6.32E+07 1.85E+07 1.15E+10 7.43E+07 NO DATA 1.07E+07 I-134 1.97E-11 4.04E-11 1.44E-11 9.42E-10 4.52E-11 NO DATA 4.18E-11 I-135 1.36E+05 2.70E+05 9.85E+04 2.42E+07 3.01E+05 NO DATA 9.77E+04 CS-134 1.09E+11 2.04E+11 2.06E+10 NO DATA 5.25E+10 2.15E+10 5.54E+08 CS-137								
TE-129m 6.68E+07 2.29E+07 1.03E+07 2.57E+07 1.67E+08 NO DATA 3.99E+07 I-130 4.22E+06 9.28E+06 3.73E+06 1.04E+09 1.02E+07 NO DATA 1.99E+06 I-131 3.25E+09 3.83E+09 1.69E+09 1.26E+12 4.48E+09 NO DATA 1.37E+08 I-132 1.73E+00 3.50E+00 1.25E+00 1.64E+02 3.91E+00 NO DATA 2.84E+00 I-133 4.34E+07 6.32E+07 1.85E+07 1.15E+10 7.43E+07 NO DATA 1.07E+07 I-134 1.97E-11 4.04E-11 1.44E-11 9.42E-10 4.52E-11 NO DATA 4.18E-11 I-135 1.36E+05 2.70E+05 9.85E+04 2.42E+07 3.01E+05 NO DATA 9.77E+04 CS-134 1.09E+11 2.04E+11 2.06E+10 NO DATA 5.25E+10 2.15E+10 5.54E+08 CS-136 5.92E+09 1.74E+10 6.50E+09 NO DATA 4.84E+10 1.96E+10 5.63E+08 BA-140								
1-130								
I-131 3.25E+09 3.83E+09 1.69E+09 1.26E+12 4.48E+09 NO DATA 1.37E+08 I-132								
I-132								
I-133								
I-134 1.97E-11 4.04E-11 1.44E-11 9.42E-10 4.52E-11 NO DATA 4.18E-11 I-135 1.36E+05 2.70E+05 9.85E+04 2.42E+07 3.01E+05 NO DATA 9.77E+04 CS-134 1.09E+11 2.04E+11 2.06E+10 NO DATA 5.25E+10 2.15E+10 5.54E+08 CS-136 5.92E+09 1.74E+10 6.50E+09 NO DATA 6.94E+09 1.42E+09 2.64E+08 CS-137 1.54E+11 1.80E+11 1.28E+10 NO DATA 4.84E+10 1.96E+10 5.63E+08 BA-140 2.87E+07 2.87E+04 1.48E+06 NO DATA 6.82E+03 1.76E+04 7.06E+06 CE-141 5.20E+03 3.17E+03 3.73E+02 NO DATA 9.78E+02 NO DATA 1.64E+06 CE-144 2.79E+05 1.14E+05 1.56E+04 NO DATA 4.61E+04 NO DATA 9.40E+04 PR-143 1.78E+02 6.66E+01 8.83E+00 NO DATA 2.47E+01 NO DATA 9.40E+04								
I-135 1.36E+05 2.70E+05 9.85E+04 2.42E+07 3.01E+05 NO DATA 9.77E+04 CS-134 1.09E+11 2.04E+11 2.06E+10 NO DATA 5.25E+10 2.15E+10 5.54E+08 CS-136 5.92E+09 1.74E+10 6.50E+09 NO DATA 6.94E+09 1.42E+09 2.64E+08 CS-137 1.54E+11 1.80E+11 1.28E+10 NO DATA 4.84E+10 1.96E+10 5.63E+08 BA-140 2.87E+07 2.87E+04 1.48E+06 NO DATA 6.82E+03 1.76E+04 7.06E+06 CE-141 5.20E+03 3.17E+03 3.73E+02 NO DATA 9.78E+02 NO DATA 1.64E+06 CE-144 2.79E+05 1.14E+05 1.56E+04 NO DATA 4.61E+04 NO DATA 9.40E+04 PR-143 1.78E+02 6.66E+01 8.83E+00 NO DATA 2.47E+01 NO DATA 9.40E+04								
CS-134 1.09E+11 2.04E+11 2.06E+10 NO DATA 5.25E+10 2.15E+10 5.54E+08 CS-136 5.92E+09 1.74E+10 6.50E+09 NO DATA 6.94E+09 1.42E+09 2.64E+08 CS-137 1.54E+11 1.80E+11 1.28E+10 NO DATA 4.84E+10 1.96E+10 5.63E+08 BA-140 2.87E+07 2.87E+04 1.48E+06 NO DATA 6.82E+03 1.76E+04 7.06E+06 CE-141 5.20E+03 3.17E+03 3.73E+02 NO DATA 9.78E+02 NO DATA 1.64E+06 CE-144 2.79E+05 1.14E+05 1.56E+04 NO DATA 4.61E+04 NO DATA 1.60E+07 PR-143 1.78E+02 6.66E+01 8.83E+00 NO DATA 2.47E+01 NO DATA 9.40E+04								
CS-136 5.92E+09 1.74E+10 6.50E+09 NO DATA 6.94E+09 1.42E+09 2.64E+08 CS-137 1.54E+11 1.80E+11 1.28E+10 NO DATA 4.84E+10 1.96E+10 5.63E+08 BA-140 2.87E+07 2.87E+04 1.48E+06 NO DATA 6.82E+03 1.76E+04 7.06E+06 CE-141 5.20E+03 3.17E+03 3.73E+02 NO DATA 9.78E+02 NO DATA 1.64E+06 CE-144 2.79E+05 1.14E+05 1.56E+04 NO DATA 4.61E+04 NO DATA 1.60E+07 PR-143 1.78E+02 6.66E+01 8.83E+00 NO DATA 2.47E+01 NO DATA 9.40E+04								
CS-137 1.54E+11 1.80E+11 1.28E+10 NO DATA 4.84E+10 1.96E+10 5.63E+08 BA-140 2.87E+07 2.87E+04 1.48E+06 NO DATA 6.82E+03 1.76E+04 7.06E+06 CE-141 5.20E+03 3.17E+03 3.73E+02 NO DATA 9.78E+02 NO DATA 1.64E+06 CE-144 2.79E+05 1.14E+05 1.56E+04 NO DATA 4.61E+04 NO DATA 1.60E+07 PR-143 1.78E+02 6.66E+01 8.83E+00 NO DATA 2.47E+01 NO DATA 9.40E+04	CS-136	5.92E+09						
BA-140 2.87E+07 2.87E+04 1.48E+06 NO DATA 6.82E+03 1.76E+04 7.06E+06 CE-141 5.20E+03 3.17E+03 3.73E+02 NO DATA 9.78E+02 NO DATA 1.64E+06 CE-144 2.79E+05 1.14E+05 1.56E+04 NO DATA 4.61E+04 NO DATA 1.60E+07 PR-143 1.78E+02 6.66E+01 8.83E+00 NO DATA 2.47E+01 NO DATA 9.40E+04								
CE-141 5.20E+03 3.17E+03 3.73E+02 NO DATA 9.78E+02 NO DATA 1.64E+06 CE-144 2.79E+05 1.14E+05 1.56E+04 NO DATA 4.61E+04 NO DATA 1.60E+07 PR-143 1.78E+02 6.66E+01 8.83E+00 NO DATA 2.47E+01 NO DATA 9.40E+04								
CE-144 2.79E+05 1.14E+05 1.56E+04 NO DATA 4.61E+04 NO DATA 1.60E+07 PR-143 1.78E+02 6.66E+01 8.83E+00 NO DATA 2.47E+01 NO DATA 9.40E+04								
PR-143 1.78E+02 6.66E+01 8.83E+00 NO DATA 2.47E+01 NO DATA 9.40E+04								

^{*}mrem/yr per µCi/m³

TABLE 5-25 GOAT MILK PATHWAY FACTORS - R^{C}_{aij} (CHILD) (m²mrem/yr per μ Ci/sec)

ORGAN: ISOTOPE	BONE	LIVER	T.BODY	THYROID	KIDNEY	LUNG	GI-LLI
H-3	NO DATA	3.20E+03*	3.20E+03*	3.20E+03*	3.20E+03*	3.20E+03*	3.20E+03*
C-14	1.65E+06	3.29E+05	3.29E+05	3.29E+05	3.29E+05	3.29E+05	3.29E+05
P-32	9.32E+10	4.36E+09	3.59E+09	NO DATA	NO DATA	NO DATA	2.58E+09
CR-51	NO DATA	NO DATA	1.22E+04	6.77E+03	1.85E+03	1.24E+04	6.47E+05
MN-54	NO DATA	2.51E+06	6.70E+05	NO DATA	7.05E+05	NO DATA	2.11E+06
FE-55	1.45E+06	7.65E+05	2.38E+05	NO DATA	NO DATA	4.35E+05	1.42E+05
FE-59	1.55E+06	2.52E+06	1.25E+06	NO DATA	NO DATA	7.29E+05	2.62E+06
CO-58	NO DATA	1.46E+06	4.46E+06	NO DATA	NO DATA	NO DATA	8.49E+06
CO-60	NO DATA	5.16E+06	1.52E+07	NO DATA	NO DATA	NO DATA	2.86E+07
NI-63	3.55E+09	1.90E+08	1.21E+08	NO DATA	NO DATA	NO DATA	1.28E+07
ZN-65	4.96E+08	1.32E+09	8.22E+08	NO DATA	8.33E+08	NO DATA	2.32E+08
RB-86	NO DATA	1.05E+09	6.47E+08	NO DATA	NO DATA	NO DATA	6.77E+07
SR-89	1.39E+10	NO DATA	3.96E+08	NO DATA	NO DATA	NO DATA	5.37E+08
SR-90	2.35E+11	NO DATA	5.95E+10	NO DATA	NO DATA	NO DATA	3.16E+09
Y-90	3.86E+01	NO DATA	1.03E+00	NO DATA	NO DATA	NO DATA	1.10E+05
Y-91	4.67E+03	NO DATA	1.25E+02	NO DATA	NO DATA	NO DATA	6.22E+05
ZR-95	4.58E+02	1.01E+02	8.97E+01	NO DATA	1,44E+02	NO DATA	1,05E+05
NB-95	3.81E+04	1.48E+04	1.06E+04	NO DATA	1.39E+04	NO DATA	2.75E+07
MO-99	NO DATA	9.74E+06	2.41E+06	NO DATA	2.08E+07	NO DATA	8.05E+06
TC-99m	1.58E+00	3.10E+00	5.13E+01	NO DATA	4.50E+01	1.57E+00	1.76E+03
RU-103	5.10E+02	NO DATA	1.96E+02	NO DATA	1.28E+03	NO DATA	1.32E+04
RU-106	1.11E+04	NO DATA	1.38E+03	NO DATA	1.49E+04	NO DATA	1.72E+05
AG-110m	2.50E+07	1.69E+07	1.35E+07	NO DATA	3.15E+07	NO DATA	2.01E+09
TE-125m	8.84E+06	2.39E+06	1.18E+06	2.48E+06	NO DATA	NO DATA	8.53E+06
TE-127m	2.49E+07	6.71E+06	2.96E+06	5.96E+06	7.10E+07	NO DATA	2.02E+07
TE-129m	3.24E+07	9.06E+06	5.03E+06	1.05E+07	9.52E+07	NO DATA	3.96E+07
I-130	2.06E+06	4.17E+06	2.15E+06	4.59E+08	6.23E+06	NO DATA	1.95E+06
I-131	1.56E+09	1.57E+09	8.94E+08	5.20E+11	2.58E+09	NO DATA	1.40E+08
I-132	8.32E-01	1.52E+00	7.03E-01	7.09E+01	2.34E+00	NO DATA	1.80E+00
I-133	2.06E+07	2.55E+07	9.64E+06	4.73E+09	4.25E+07	NO DATA	1.03E+07
I-134	9.51E-12	1.77E-11	8.13E-12	4.06E-10	2.70E-11	NO DATA	1.17E-11
I-135	6.53E+04	1.17E+05	5.56E+04	1.04E+07	1.80E+05	NO DATA	8.95E+04
CS-134	6.76E+10	1.11E+11	2.34E+10	NO DATA	3.44E+10	1.23E+10	5.98E+08
CS-136	3.03E+09	8.33E+09	5.39E+09	NO DATA	4.44E+09	6.62E+08	2.93E+08
CS-137	9.65E+10	9.23E+10	1.36E+10	NO DATA	3.01E+10	1.08E+10	5.78E+08
BA-140	1.40E+07	1.22E+04	8.15E+05	NO DATA	3.98E+03	7.29E+03	7.07E+06
CE-141	2.62E+03	1.31E+03	1.94E+02	NO DATA	5.73E+02	NO DATA	1.63E+06
CE-144	1.94E+05	6.10E+04	1.04E+04	NO DATA	3.38E+04	NO DATA	1.59E+07
PR-143	8.61E+01	2.58E+01	4.27E+00	NO DATA	1.40E+01	NO DATA	9.29E+04
ND-147	5.33E+01	4.32E+01	3.34E+00	NO DATA	2.37E+01	NO DATA	6.84E+04
							-

^{*}mrem/yr per µCi/m³

TABLE 5-26 GOAT MILK PATHWAY FACTORS - R^{C}_{aij} (TEEN) $(m^{2}mrem/yr~per~\mu Ci)$

ORGAN: ISOTOPE	BONE	LIVER	T.BODY	THYROID	KIDNEY	LUNG	GI-LLI
H-3	NO DATA	2.02E+03*	2.02E+03*	2.02E+03*	2.02E+03*	2.02E+03*	2.02E+03*
C-14	6.70E+05	1.34E+05	1.34E+05	1.34E+05	1.34E+05	1.34E+05	1.34E+05
P-32	3.78E+10	2.34E+09	1.47E+09	NO DATA	NO DATA	NO DATA	3.18E+09
CR-51	NO DATA	NO DATA	5.94E+03	3.30E+03	1.30E+03	8.48E+03	9.98E+05
MN-54	NO DATA	1.68E+06	3.32E+05	NO DATA	5.00E+05	NO DATA	3.44E+06
FE-55	5.79E+05	4.11E+05	9.57E+04	NO DATA	NO DATA	2.60E+05	1.78E+05
FE-59	6.75E+05	1.58E+06	6.08E+05	NO DATA	NO DATA	4.97E+05	3.73E+06
CO-58	NO DATA	9.51E+05	2.19E+06	NO DATA	NO DATA	NO DATA	1.31E+07
CO-60	NO DATA	3.32E+06	7.47E+06	NO DATA	NO DATA	NO DATA	4.32E+07
NI-63	1.42E+09	1.00E+08	4.81E+07	NO DATA	NO DATA	NO DATA	1.60E+07
ZN-65	2.52E+08	8.76E+08	4.09E+08	NO DATA	5.61E+08	NO DATA	3.71E+08
RB-86	NO DATA	5.66E+08	2.66E+08	NO DATA	NO DATA	NO DATA	8.38E+07
SR-89	5.59E+09	NO DATA	1.60E+08	NO DATA	NO DATA	NO DATA	6.65E+08
SR-90	1.38E+11	NO DATA	3.40E+10	NO DATA	NO DATA	NO DATA	3.87E+09
Y-90	1.56E+01	NO DATA	4.21E-01	NO DATA	NO DATA	NO DATA	1.29E+05
Y-91	1.89E+03	NO DATA	5.07E+01	NO DATA	NO DATA	NO DATA	7.75E+05
ZR-95	1.98E+02	6.24E+01	4.29E+01	NO DATA	9.17E+01	NO DATA	1.44E+05
NB-95	1.69E+04	9.37E+03	5.16E+03	NO DATA	9.08E+03	NO DATA	4.01E+07
MO-99	NO DATA	5.33E+06	1.02E+06	NO DATA	1.22E+07	NO DATA	9.55E+06
TC-99m	6.87E-01	1.92E+00	2.48E+01	NO DATA	2.86E+01	1.06E+00	1.26E+03
RU-103	2.17E+02	NO DATA	9.27E+01	NO DATA	7.64E+02	NO DATA	1.81E+04
RU-106	4.47E+03	NO DATA	5.63E+02	NO DATA	8.62E+03	NO DATA	2.14E+05
AG-110m	1.15E+07	1.09E+07	6.62E+06	NO DATA	2.08E+07	NO DATA	3.06E+09
TE-125m	3.59E+06	1.29E+06	4.80E+05	1.00E+06	NO DATA	NO DATA	1.06E+07
TE-127m	1.01E+07	3.57E+06	1.20E+06	2.39E+06	4.08E+07	NO DATA	2.51E+07
TE-129m	1.32E+07	4.89E+06	2.08E+06	4.25E+06	5.51E+07	NO DATA	4.94E+07
I-130	8.82E+05	2.55E+06	1.02E+06	2.08E+08	3.93E+06	NO DATA	1.96E+06
I-131	6.44E+08	9.01E+08	4.84E+08	2.63E+11	1.55E+09	NO DATA	1.78E+08
I-132	3.52E-01	9.20E-01	3.30E-01	3.10E+01	1.45E+00	NO DATA	4.01E-01
I-133	8.48E+06	1.44E+07	4.39E+06	2.01E+09	2.52E+07	NO DATA	1.09E+07
I-134	4.03E-12	1.07E-11	3.84E-12	1.78E-10	1.68E-11	NO DATA	1.41E-13
I-135	2.75E+04	7.08E+04	2.62E+04	4.56E+06	1.12E+05	NO DATA	7.85E+04
CS-134	2.94E+10	6.91E+10	3.21E+10	NO DATA	2.20E+10	8.39E+09	8.60E+08
CS-136	1.34E+09	5.27E+09	3.54E+09	NO DATA	2.87E+09	4.52E+08	4.24E+08
CS-137	4.01E+10	5.33E+10	1.86E+10	NO DATA	1.82E+10	7.05E+09	7.59E+08
BA-140	5.82E+06	7.13E+03	3.75E+05	NO DATA	2.42E+03	4.80E+03	8.98E+06
CE-141	1.07E+03	7.12E+02	8.17E+01	NO DATA	3.35E+02	NO DATA	2.04E+06
CE-144	7.86E+04	3.25E+04	4.23E+03	NO DATA	1.94E+04	NO DATA	1.98E+07
PR-143	3.47E+01	1.39E+01	1.73E+00	NO DATA	8.06E+00	NO DATA	1.14E+05
ND-147	2.17E+01	2.36E+01	1.41E+00	NO DATA	1.38E+01	NO DATA	8.50E+04
	_						

^{*}mrem/yr per μ Ci/m 3

TABLE 5-27 GOAT MILK PATHWAY FACTORS - R^{C}_{aij} (ADULT) (m²mrem/yr per μ Ci/sec)

ORGAN: ISOTOPE	BONE	LIVER	T.BODY	THYROID	KIDNEY	LUNG	GI-LLI
H-3	NO DATA	1.55E+03*	1.55E+03*	1.55E+03*	1.55E+03*	1.55E+03*	1.55E+03*
C-14	3.63E+05	7.26E+04	7.26E+04	7.26E+04	7.26E+04	7.26E+04	7.26E+04
P-32	2.05E+10	1.27E+09	7.91E+08	NO DATA	NO DATA	NO DATA	2.30E+09
CR-51	NO DATA	NO DATA	3.43E+03	2.05E+03	7.56E+02	4.55E+03	8.63E+05
MN-54	NO DATA	1.01E+06	1.92E+05	NO DATA	2.99E+05	NO DATA	3.08E+06
FE-55	3.27E+05	2.26E+05	5.27E+04	NO DATA	NO DATA	1.26E+05	1.30E+05
FE-59	3.85E+05	9.06E+05	3.47E+05	NO DATA	NO DATA	2.53E+05	3.02E+06
CO-58	NO DATA	5.62E+05	1.26E+06	NO DATA	NO DATA	NO DATA	1.14E+07
CO-60	NO DATA	1.96E+06	4.33E+06	NO DATA	NO DATA	NO DATA	3.69E+07
NI-63	8.05E+08	5.58E+07	2.70E+07	NO DATA	NO DATA	NO DATA	1.16E+07
ZN-65	1.64E+08	5.22E+08	2.36E+08	NO DATA	3.49E+08	NO DATA	3.29E+08
RB-86	NO DATA	3.10E+08	1.45E+08	NO DATA	NO DATA	NO DATA	6.12E+07
SR-89	3.04E+09	NO DATA	8.73E+07	NO DATA	NO DATA	NO DATA	4.88E+08
SR-90	9.78E+10	NO DATA	2.40E+10	NO DATA	NO DATA	NO DATA	2.83E+09
Y-90	8.48E+00	NO DATA	2.28E-01	NO DATA	NO DATA	NO DATA	9.00E+04
Y-91	1.03E+03	NO DATA	2.75E+01	NO DATA	NO DATA	NO DATA	5.66E+05
ZR-95	1.13E+02	3.63E+01	2.46E+01	NO DATA	5.69E+01	NO DATA	1.15E+05
NB-95	9.90E+03	5.51E+03	2.96E+03	NO DATA	5.45E+03	NO DATA	3.34E+07
MO-99	NO DATA	2.96E+06	5.63E+05	NO DATA	6.71E+06	NO DATA	6.86E+06
TC-99m	3.95E-01	1.12E+00	1.42E+01	NO DATA	1.70E+01	5.47E-01	6.61E+02
RU-103	1.22E+02	NO DATA	5.24E+01	NO DATA	4.64E+02	NO DATA	1.42E+04
RU-106	2.44E+03	NO DATA	3.09E+02	NO DATA	4.72E+03	NO DATA	1.58E+05
AG-110m	6.96E+06	6.44E+06	3.82E+06	NO DATA	1.27E+07	NO DATA	2.63E+09
TE-125m	1.95E+06	7.07E+05	2.61E+05	5.87E+05	7.94E+06	NO DATA	7.79E+06
TE-127m	5.46E+06	1.95E+06	6.66E+05	1.40E+06	2.22E+07	NO DATA	2.83E+07
TE-129m	7.21E+06	2.69E+06	1.14E+06	2.48E+06	3.01E+07	NO DATA	3.63E+07
I-130	5.00E+05	1.47E+06	5.82E+05	1.25E+08	2.30E+06	NO DATA	1.27E+06
<u> I-131</u>	3.54E+08	5.06E+08	2.90E+08	1.66E+11	8.68E+08	NO DATA	1.34E+08
I-132	1.98E-01	5.29E-01	1.85E-01	1.85E+01	8.43E-01	NO DATA	9.93E-02
I-133	4.62E+06	8.03E+06	2.45E+06	1.18E+09	1.40E+07	NO DATA	7.22E+06
I-134	2.27E+12	6.16E-12	2.20E-12	1.07E-10	9.80E-12	NO DATA	5.37E-15
I-135	1.55E+04	4.06E+04	1.50E+04	2.68E+06	6.51E+04	NO DATA	4.59E+04
CS-134	1.69E+10	4.03E+10	3.29E+10	NO DATA	1.30E+10	4.32E+09	7.04E+08
<u>CS-136</u>	7.88E+08	3.11 <u>E</u> +09	2.24E+09	NO DATA	1.73E+09	2.37E+08	3.53E+08
CS-137	2.21E+10	3.03E+10	1.98E+10	NO DATA	1.02E+10	3.41E+09	5.84E+08
BA-140	3.23E+06	4.05E+03	2.11E+05	NO DATA	1.38E+03	2.32E+03	6.65E+06
<u>CE</u> -141	5.80E+02	3.92E+02	4.45E+01	NO DATA	1.82E+02	NO DATA	1.50E+06
CE-144	4.29E+04	1.79E+04	2.30E+03	NO DATA	1.06E+04	NO DATA	1.45E+07
PR-143	1.89E+01	7.56E+00	9.35E-01	NO DATA	4.37E+00	NO DATA	8.26E+04
ND-147	1.13E+01	1.30E+01	7.79E-01	NO DATA	7.64E+00	NO DATA	6.25E+04

^{*}mrem/yr per μCi/m³

TABLE 5-28 MEAT PATHWAY FACTORS - R^{M}_{aij} (CHILD) (m²mrem/yr per μ Ci/sec)

ORGAN: ISOTOPE	BONE	LIVER	T.BODY	THYROID	KIDNEY	LUNG	GI-LLI
H-3	NO DATA	2.33E+02*	2.33E+02*	2.33E+02*	2.33E+02*	2.33E+02*	2.33E+02*
C-14	5.29E+05	1.06E+05	1.06E+05	1.06E+05	1.06E+05	1.06E+05	1.06E+05
P-32	7.43E+09	3.47E+08	2.86E+08	NO DATA	NO DATA	NO DATA	2.05E+08
CR-51	NO DATA	NO DATA	8.78E+03	4.88E+03	1.33E+03	8.90E+03	4.66E+05
MN-54	NO DATA	8.03E+06	2.14E+06	NO DATA	2.25E+06	NO DATA	6.74E+06
FE-55	4.58E+08	2.43E+08	7.52E+07	NO DATA	NO DATA	1.37E+08	4.50E+07
FE-59	3.76E+08	6.09E+08	3.03E+08	NO DATA	NO DATA	1.76E+08	6.34E+08
CO-58	NO DATA	1.64E+07	5.03E+07	NO DATA	NO DATA	NO DATA	9.58E+07
CO-60	NO DATA	6.93E+07	2.04E+08	NO DATA	NO DATA	NO DATA	3.84E+08
NI-63	2.91E+10	1.56E+09	9.90E+08	NO DATA	NO DATA	NO DATA	1.05E+08
ZN-65	3.75E+08	1.00E+09	6.22E+08	NO DATA	6.30E+08	NO DATA	1.76E+08
RB-86	NO DATA	5.76E+08	3.54E+08	NO DATA	NO DATA	NO DATA	3.71E+07
SR-89	4.80E+08	NO DATA	1.37E+07	NO DATA	NO DATA	NO DATA	1.86E+07
SR-90	1.04E+10	NO DATA	2.64E+09	NO DATA	NO DATA	NO DATA	1.40E+08
Y-90	1.73E+02	NO DATA	4.62E+00	NO DATA	NO DATA	NO DATA	4.91E+05
Y-91	1.80E+06	NO DATA	4.81E+04	NO DATA	NO DATA	NO DATA	2.40E+08
ZR-95	2.67E+06	5.87E+05	5.22E+05	NO DATA	8.40E+05	NO DATA	6.12E+08
NB-95	3.10E+06	1.21E+06	8.61E+05	NO DATA	1.13E+06	NO DATA	2.23E+09
MO-99	NO DATA	1.14E+05	2.83E+04	NO DATA	2.44E+05	NO DATA	9.45E+04
TC-99m	6.01E-21	1.18E-20	1.95E-19	NO DATA	1.71E-19	5.98E-21	6.71E-18
RU-103	1.55E+08	NO DATA	5.96E+07	NO DATA	3.90E+08	NO DATA	4.01E+09
RU-106	4.43E+09	NO DATA	5.53E+08	NO DATA	5.99E+09	NO DATA	6.90E+10
AG-110m	8.41E+06	5.68E+06	4.54E+06	NO DATA	1.06E+07	NO DATA	6.75E+08
TE-125m	5.69E+08	1.54E+08	7.58E+07	1.60E+08	NO DATA	NO DATA	5.49E+08
TE-127m	1.77E+09	4.78E+08	2.11E+08	4.24E+08	5.06E+09	NO DATA	1.44E+09
TE-129m	1.79E+09	4.99E+08	2.77E+08	5.76E+08	5.25E+09	NO DATA	2.18E+09
I-130	2.91E-06	5.89E-06	3.03E-06	6.49E-04	8.80E-06	NO DATA	2.75E-06
<u>l-131</u>	1.65E+07	1.66E+07	9.46E+06	5.50E+09	2.73E+07	NO DATA	1.48E+06
I-132	1.05E-58	1.93E-58	8.86E-59	8.93E-57	2.95E-58	NO DATA	2.27E-58
I-133	5.75E-01	7.10E-01	2.69E-01	1.32E+02	1.18E+00	NO DATA	2.86E-01
i-134	0.00E+00	0.00E+00	0.00E+00	0.00E+00	0.00E+00	NO DATA	0.00E+00
I-135	6.86E-17	1.23E-16	5.83E-17	1.09E-14	1.89E-16	NO DATA	9.38E-17
CS-134	9.20E+08	1.51E+09	3.18E+08	NO DATA	4.68E+08	1.68E+08	8.14E+06
CS-136	1.62E+07	4.45E+07	2.88E+07	NO DATA	2.37E+07	3.53E+06	1.56E+06
CS-137	1.33E+09	1.27E+09	1.88E+08	NO DATA	4.15E+08	1.49E+08	7.98E+06
BA-140	4.38E+07	3.84E+04	2.56E+06	NO DATA	1.25E+04	2.29E+04	2.22E+07
CE-141	2.22E+04	1.11E+04	1.64E+03	NO DATA	4.85E+03	NO DATA	1.38E+07
CE-144	2.31E+06	7.24E+05	1.23E+05	NO DATA	4.01E+05	NO DATA	1.89E+08
PR-143	3.34E+04	1.00E+04	1.66E+03	NO DATA	5.43E+03	NO DATA	3.60E+07
ND-147	1.17E+04	9.47E+03	7.33E+02	NO DATA	5.20E+03	NO DATA	1.50E+07

^{*}mrem/yr per µCi/m³

TABLE 5-29 MEAT PATHWAY FACTORS - R^{M}_{aij} (TEEN) (m²mrem/yr per μ Ci)

ODCAN							
ORGAN: ISOTOPE	BONE	LIVER	T.BODY	THYROID	KIDNEY	LUNG	GI-LLI
	NO DATA	1.005.001	1.00= 00*	1005 004	4.005.004	1.005.001	1 005 001
H-3	NO DATA	1.93E+02*	1.93E+02*	1.93E+02*	1.93E+02*	1.93E+02*	1.93E+02*
C-14	2.81E+05	5.62E+04	5.62E+04	5.62E+04	5.62E+04	5.62E+04	5.62E+04
P-32	3.95E+09	2.45E+08	1.53E+08	NO DATA	NO DATA	NO DATA	3.32E+08
CR-51	NO DATA	NO DATA	5.65E+03	3.14E+03	1.24E+03	8.07E+03	9.50E+05
MN-54	NO DATA	7.02E+06	1.39E+06	NO DATA	2.09E+06	NO DATA	1.44E+07
FE-55	2.38E+08	1.69E+08	3.94E+07	NO DATA	NO DATA	1.07E+08	7.31E+07
FE-59	2.12E+08	4.95E+08	1.91E+08	NO DATA	NO DATA	1.56E+08	1.17E+09
CO-58	NO DATA	1.41E+07	3.25E+07	NO DATA	NO DATA	NO DATA	1.94E+08
CO-60	NO DATA	5.84E+07	1.32E+08	NO DATA	NO DATA	NO DATA	7.61E+08
NI-63	1.52E+10	1.07E+09	5.15E+08	NO DATA	NO DATA	NO DATA	1.71E+08
ZN-65	2.50E+08	8.69E+08	4.05E+08	NO DATA	5.56E+08	NO DATA	3.68E+08
RB-86	NO DATA	4.05E+08	1.90E+08	NO DATA	NO DATA	NO DATA	6.00E+07
SR-89	2.54E+08	NO DATA	7.27E+06	NO DATA	NO DATA	NO DATA	3.02E+07
SR-90	8.04E+09	NO DATA	1.99E+09	NO DATA	NO DATA	NO DATA	2.26E+08
Y-90	9.11E+01	NO DATA	2.45E+00	NO DATA	NO DATA	NO DATA	7.51E+05
Y-91	9.55E+05	NO DATA	2.56E+04	NO DATA	NO DATA	NO DATA	3.91E+08
ZR-95	1.50E+06	4.74E+05	3.25E+05	NO DATA	6.93E+05	NO DATA	1.09E+09
NB-95	1.79E+06	9.94E+05	5.47E+05	NO DATA	9.64E+05	NO DATA	4.25E+09
MO-99	NO DATA	8.20E+04	1.56E+04	NO DATA	1.88E+05	NO DATA	1.47E+05
TC-99m	3.42E-21	9.54E-21	1.24E-19	NO DATA	1.42E-19	5.29E-21	6.26E-18
RU-103	8.57E+07	NO DATA	3.66E+07	NO DATA	3.02E+08	NO DATA	7.16E+09
RU-106	2.36E+09	NO DATA	2.97E+08	NO DATA	4.54E+09	NO DATA	1.13E+11
AG-110m	5.04E+06	4.77E+06	2.90E+06	NO DATA	9.10E+06	NO DATA	1.34E+09
TE-125m	3.03E+08	1.09E+08	4.06E+07	8.47E+07	NO DATA	NO DATA	8.95E+08
TE-127m	9.40E+08	3.33E+08	1.12E+08	2.24E+08	3.81E+09	NO DATA	2.34E+09
TE-129m	9.49E+08	3.52E+08	1.50E+08	3.06E+08	3.97E+09	NO DATA	3.56E+09
l-130	1.63E-06	4.71E-06	1.88E-06	3.84E-04	7.25E-06	NO DATA	3.62E-06
I-131	8.89E+06	1.24E+07	6.69E+06	3.63E+09	2.14E+07	NO DATA	2.46E+06
I-132	5.78E-59	1.51E-58	5.42E-59	5.09E-57	2.38E-58	NO DATA	6.58E-59
I-133	3.09E-01	5.25E-01	1.60E-01	7.32E+01	9.20E+01	NO DATA	3.97E-01
I-134	0.00E+00	0.00E+00	0.00E+00	0.00E+00	0.00E+00	NO DATA	0.00E+00
I-135	3.79E-17	9.75E-17	3.61E-17	6.27E-15	1.54E-16	NO DATA	1.08E-16
CS-134	5.22E+08	1.23E+09	5.70E+08	NO DATA	3.91E+08	1.49E+08	1.53E+07
CS-136	9.36E+06	3.68E+07	2.47E+07	NO DATA	2.01E+07	3.16E+06	2.96E+06
CS-137	7.24E+08	9.63E+08	3.35E+08	NO DATA	3.28E+08	1.27E+08	1.37E+07
BA-140	2.37E+07	2.91E+04	1.53E+06	NO DATA	9.86E+03	1.96E+04	3.66E+07
CE-141	1.17E+04	7.83E+03	9.00E+02	NO DATA	3.69E+03	NO DATA	2.24E+07
CE-144	1.23E+06	5.10E+05	6.62E+04	NO DATA	3.04E+05	NO DATA	3.10E+08
PR-143	1.77E+04	7.06E+03	8.80E+02	NO DATA	4.10E+03	NO DATA	5.82E+07
ND-147	6.22E+03	6.76E+03	4.05E+02	NO DATA	3.97E+03	NO DATA	2.44E+07
ND-171	0.222700	3.7 OL TOO	-T.UULTUZ	NO DATA	0.01 LT00	NODAIA	2.77LTUI

^{*}mrem/yr per µCi/m³

TABLE 5-30 MEAT PATHWAY FACTORS - R^{M}_{aij} (ADULT) (m²mrem/yr per μ Ci/sec)

C-14 3.33E+05 6.66E+04 7.75E+06 NO DATA NO DATA NO DATA 1.75E+06 MO DATA 1.75E+08 NO DATA 2.31E+07 7.51E+07 NO DATA NO DATA 1.13E+08 1.17E+08 1.17E+	RGAN: DTOPE	BONE	LIVER	T.BODY	THYROID	KIDNEY	LUNG	GI-LLI
P-32 4.65E+09 2.89E+08 1.80E+08 NO DATA NO DATA 5.23E+08 CR-51 NO DATA NO DATA 7.05E±03 4.21E+03 1.55E±03 9.35E±03 1.77E+06 MN-54 NO DATA 9.19E+06 1.75E±06 NO DATA 2.73E±06 NO DATA 2.81E±07 FE-55 2.94E±08 2.03E±08 4.74E±07 NO DATA NO DATA 1.13E±08 1.17E±08 FE-59 2.66E±08 6.24E±08 2.39E±08 NO DATA NO DATA NO DATA 1.3E±08 2.08E±09 CO-58 NO DATA 1.83E±07 4.09E±07 NO DATA NO DATA NO DATA AND DATA NO DATA	H-3 NC	O DATA	3.24E+02*	3.24E+02*	3.24E+02*	3.24E+02*	3.24E+02*	3.24E+02*
CR-51 NO DATA NO DATA 7.05E+03 4.21E+03 1.55E+03 9.35E+03 1.77E+06 MN-54 NO DATA 9.19E+06 1.75E+06 NO DATA 2.73E+06 NO DATA 2.81E+07 FE-55 2.94E+08 2.03E+08 4.74E+07 NO DATA NO DATA 1.13E+08 1.17E+08 FE-59 2.66E+08 6.24E+08 2.39E+08 NO DATA NO DATA 1.74E+08 2.08E+09 CO-58 NO DATA 1.83E+07 4.09E+07 NO DATA NO DATA NO DATA 3.70E+08 CO-60 NO DATA 7.51E+07 1.66E+08 NO DATA NO DATA NO DATA 1.41E+09 ZN-65 3.56E+08 1.13E+09 6.32E+08 NO DATA NO DATA NO DATA NO DATA NO DATA 7.57E+08 NO DATA 7.13E+08 RB-86 NO DATA 4.87E+08 2.27E+08 NO DATA NO DATA NO DATA NO DATA NO DATA 4.83E+07 SR-89 3.01E+08 NO DATA 3.05E+09 NO D	C-14 3.3	33E+05	6.66E+04	6.66E+04	6.66E+04	6.66E+04	6.66E+04	6.66E+04
MN-54	P-32 4.6	65E+09	2.89E+08	1.80E+08	NO DATA	NO DATA	NO DATA	5.23E+08
FE-55 2.94E+08 2.03E+08 4.74E+07 NO DATA NO DATA 1.13E+08 1.17E+08 FE-59 2.66E+08 6.24E+08 2.39E+08 NO DATA NO DATA 1.74E+08 2.08E+09 CO-58 NO DATA 1.83E+07 4.09E+07 NO DATA NO DATA NO DATA 3.70E+08 NO DATA 7.51E+07 1.66E+08 NO DATA NO DATA NO DATA 1.41E+09 NI-63 1.89E+10 1.31E+09 6.32E+08 NO DATA NO DATA NO DATA NO DATA 1.41E+09 NI-63 3.56E+08 1.13E+09 5.12E+08 NO DATA NO DATA NO DATA NO DATA 7.13E+08 RB-86 NO DATA 4.87E+08 2.27E+08 NO DATA NO DATA NO DATA NO DATA 9.61E+07 SR-89 3.01E+08 NO DATA 8.64E+06 NO DATA NO DATA NO DATA NO DATA 4.83E+07 SR-90 1.24E+10 NO DATA 3.05E+09 NO DATA NO DATA NO DATA NO DATA 3.59E+08 Y-90 1.09E+02 NO DATA 2.92E+00 NO DATA NO DATA NO DATA NO DATA 1.15E+06 Y-91 1.13E+06 NO DATA 3.03E+04 NO DATA NO DATA NO DATA 6.23E+08 ZR-95 1.87E+06 6.00E+05 4.06E+05 NO DATA 9.41E+05 NO DATA 1.90E+09 NO DATA 9.91E+04 1.89E+04 NO DATA 2.24E+05 NO DATA 2.30E+06 TC-99m 4.32E-21 1.22E-20 1.56E-19 NO DATA 1.86E-19 5.99E-21 7.23E-18 RU-103 1.05E+08 NO DATA 3.55E+08 NO DATA 1.21E+09 NO DATA 1.22E+09 NO DATA 1.22E+09 NO DATA 1.22E-10 NO	:R-51 NC	O DATA	NO DATA	7.05E+03	4.21E+03	1.55E+03	9.35E+03	1.77E+06 _
FE-59 2.66E+08 6.24E+08 2.39E+08 NO DATA NO DATA 1.74E+08 2.08E+09 CO-58 NO DATA 1.83E+07 4.09E+07 NO DATA N								2.81E+07
CO-58 NO DATA 1.83E+07 4.09E+07 NO DATA NO DATA 3.70E+08 CO-60 NO DATA 7.51E+07 1.66E+08 NO DATA NO DATA NO DATA 1.41E+09 NI-63 1.89E+10 1.31E+09 6.32E+08 NO DATA NO DATA NO DATA NO DATA NO DATA 2.73E+08 ZN-65 3.56E+08 1.13E+09 5.12E+08 NO DATA 7.57E+08 NO DATA 7.13E+08 RB-86 NO DATA 4.87E+08 2.27E+08 NO DATA 1.56E+08 NO DATA 1.56E+08 NO DATA NO DATA 1.56E+08 NO DATA NO DATA 1.26E+06 NO DATA 1.26E+06 <td>E-55 2.9</td> <td>94E+08</td> <td>2.03E+08</td> <td>4.74E+07</td> <td>NO DATA</td> <td>NO DATA</td> <td></td> <td>1.17E+08</td>	E-55 2.9	94E+08	2.03E+08	4.74E+07	NO DATA	NO DATA		1.17E+08
CO-60 NO DATA 7.51E+07 1.66E+08 NO DATA NO DATA NO DATA 1.41E+09 NI-63 1.89E+10 1.31E+09 6.32E+08 NO DATA NO DATA NO DATA 2.73E+08 ZN-65 3.56E+08 1.13E+09 5.12E+08 NO DATA NO DATA NO DATA 7.13E+08 RB-86 NO DATA 4.87E+08 2.27E+08 NO DATA NO DATA NO DATA NO DATA 9.41E+07 SR-89 3.01E+08 NO DATA 3.05E+09 NO DATA 1.15E+06 Y-90 1.09E+02 NO DATA 3.03E+04 NO DATA NO DATA NO DATA NO DATA 1.15E+06 Y-91 1.13E+06 NO DATA 3.03E+04 NO DATA NO DATA NO DATA 1.90E+09 NB-95 2.30E+06 1.28E+06 6.86E+05 NO DATA	E-59 2.6	66E+08	6.24E+08	2.39E+08	NO DATA	NO DATA	1.74E+08	2.08E+09
NI-63 1.89E+10 1.31E+09 6.32E+08 NO DATA NO DATA NO DATA 2.73E+08	O-58 NC	O DATA	1.83E+07	4.09E+07				3.70E+08
ZN-65 3.56E+08 1.13E+09 5.12E+08 NO DATA 7.57E+08 NO DATA 7.13E+08 RB-86 NO DATA 4.87E+08 2.27E+08 NO DATA NO DATA NO DATA 9.61E+07 SR-89 3.01E+08 NO DATA 8.64E+06 NO DATA 1.90E+09 NB-95 1.30E+06 6.00E+05 4.06E+05 NO DATA 1.26E+06 NO DATA 7.75E+09 MO-99 NO DATA 9.91E+04 1.89E+04 NO DATA 1.36E+06 NO DATA 1.30E+05				1.66E+08	NO DATA	NO DATA	NO DATA	1.41E+09
RB-86 NO DATA 4.87E+08 2.27E+08 NO DATA NO DATA 9.61E+07 SR-89 3.01E+08 NO DATA 8.64E+06 NO DATA NO DATA NO DATA NO DATA 4.83E+07 SR-90 1.24E+10 NO DATA 3.05E+09 NO DATA NO DATA NO DATA NO DATA NO DATA 3.59E+08 Y-90 1.09E+02 NO DATA 2.92E+00 NO DATA NO DATA NO DATA NO DATA NO DATA NO DATA 1.15E+06 Y-91 1.13E+06 NO DATA 3.03E+04 NO DATA NO DATA NO DATA NO DATA 1.90E+09 NB-95 1.87E+06 6.00E+05 4.06E+05 NO DATA 9.41E+05 NO DATA 1.90E+09 MO-99 NO DATA 9.91E+04 1.89E+04 NO DATA 1.26E+06 NO DATA 2.30E+05 TC-99m 4.32E-21 1.22E-20 1.56E-19 NO DATA 1.86E-19 5.99E-21 7.23E-18 RU-103 1.05E+08 NO DATA 4.53E+07 NO DATA	VI-63 1.8	89E+10	1.31E+09	6.32E+08	NO DATA	NO DATA	NO DATA	2.73E+08
SR-89 3.01E+08 NO DATA 8.64E+06 NO DATA NO DATA 4.83E+07 SR-90 1.24E+10 NO DATA 3.05E+09 NO DATA NO DATA NO DATA 3.59E+08 Y-90 1.09E+02 NO DATA 2.92E+00 NO DATA NO DATA NO DATA NO DATA 1.15E+06 Y-91 1.13E+06 NO DATA 3.03E+04 NO DATA NO DATA NO DATA NO DATA 6.23E+08 ZR-95 1.87E+06 6.00E+05 4.06E+05 NO DATA 9.41E+05 NO DATA 1.90E+09 NB-95 2.30E+06 1.28E+06 6.86E+05 NO DATA 1.26E+06 NO DATA 1.90E+09 MO-99 NO DATA 9.91E+04 1.89E+04 NO DATA 2.24E+05 NO DATA 2.30E+05 TC-99m 4.32E-21 1.22E-20 1.56E-19 NO DATA 1.86E-19 5.99E-21 7.23E-18 RU-103 1.05E+08 NO DATA 4.53E+07 NO DATA 4.02E+08 NO DATA 1.82E+11 AG-110m </td <td>'N-65 3.5</td> <td>.56E+08</td> <td>1.13E+09</td> <td></td> <td>NO DATA</td> <td>7.57E+08</td> <td>NO DATA</td> <td>7.13E+08</td>	'N-65 3.5	.56E+08	1.13E+09		NO DATA	7.57E+08	NO DATA	7.13E+08
SR-90 1.24E+10 NO DATA 3.05E+09 NO DATA NO DATA 3.59E+08 Y-90 1.09E+02 NO DATA 2.92E+00 NO DATA NO DATA NO DATA NO DATA 1.15E+06 Y-91 1.13E+06 NO DATA 3.03E+04 NO DATA NO DATA NO DATA NO DATA 0.23E+08 ZR-95 1.87E+06 6.00E+05 4.06E+05 NO DATA 9.41E+05 NO DATA 1.90E+09 NB-95 2.30E+06 1.28E+06 6.86E+05 NO DATA 1.26E+06 NO DATA 7.75E+09 MO-99 NO DATA 9.91E+04 1.89E+04 NO DATA 2.24E+05 NO DATA 2.30E+05 TC-99m 4.32E-21 1.22E-20 1.56E-19 NO DATA 1.86E-19 5.99E-21 7.23E-18 RU-103 1.05E+08 NO DATA 4.53E+07 NO DATA 4.02E+08 NO DATA 1.23E+10 RU-106 2.81E+09 NO DATA 3.55E+08 NO DATA 1.21E+07 NO DATA 1.82E+11 AG-110m	1B-86 NC	O DATA	4.87E+08	2.27E+08	NO DATA	NO DATA	NO DATA	9.61E+07
Y-90 1.09E+02 NO DATA 2.92E+00 NO DATA NO DATA NO DATA 1.15E+06 Y-91 1.13E+06 NO DATA 3.03E+04 NO DATA NO DATA NO DATA NO DATA 6.23E+08 ZR-95 1.87E+06 6.00E+05 4.06E+05 NO DATA 9.41E+05 NO DATA 1.90E+09 NB-95 2.30E+06 1.28E+06 6.86E+05 NO DATA 1.26E+06 NO DATA 7.75E+09 MO-99 NO DATA 9.91E+04 1.89E+04 NO DATA 2.24E+05 NO DATA 2.30E+05 TC-99m 4.32E-21 1.22E-20 1.56E-19 NO DATA 1.86E-19 5.99E-21 7.23E-18 RU-103 1.05E+08 NO DATA 4.53E+07 NO DATA 4.02E+08 NO DATA 1.23E+10 RU-106 2.81E+09 NO DATA 3.55E+08 NO DATA 5.42E+09 NO DATA 1.82E+11 AG-110m 6.67E+06 6.17E+06 3.67E+06 NO DATA 1.21E+07 NO DATA 1.43E+09 TE-	3.0° 3.0°	01E+08	NO DATA	8.64E+06	NO DATA	NO DATA	NO DATA	4.83E+07
Y-91 1.13E+06 NO DATA 3.03E+04 NO DATA NO DATA NO DATA 6.23E+08 ZR-95 1.87E+06 6.00E+05 4.06E+05 NO DATA 9.41E+05 NO DATA 1.90E+09 NB-95 2.30E+06 1.28E+06 6.86E+05 NO DATA 1.26E+06 NO DATA 7.75E+09 MO-99 NO DATA 9.91E+04 1.89E+04 NO DATA 2.24E+05 NO DATA 2.30E+05 TC-99m 4.32E-21 1.22E-20 1.56E-19 NO DATA 1.86E-19 5.99E-21 7.23E-18 RU-103 1.05E+08 NO DATA 4.53E+07 NO DATA 4.02E+08 NO DATA 1.23E+10 RU-106 2.81E+09 NO DATA 3.55E+08 NO DATA 5.42E+09 NO DATA 1.82E+11 AG-110m 6.67E+06 6.17E+06 3.67E+06 NO DATA 1.21E+07 NO DATA 2.52E+09 TE-125m 3.59E+08 1.30E+08 4.81E+07 1.08E+08 1.46E+09 NO DATA 3.75E+09 TE-129m <	R-90 1.2	24E+10	NO DATA	3.05E+09	NO DATA	NO DATA	NO DATA	3.59E+08
Y-91 1.13E+06 NO DATA 3.03E+04 NO DATA NO DATA NO DATA 6.23E+08 ZR-95 1.87E+06 6.00E+05 4.06E+05 NO DATA 9.41E+05 NO DATA 1.90E+09 NB-95 2.30E+06 1.28E+06 6.86E+05 NO DATA 1.26E+06 NO DATA 7.75E+09 MO-99 NO DATA 9.91E+04 1.89E+04 NO DATA 2.24E+05 NO DATA 2.30E+05 TC-99m 4.32E-21 1.22E-20 1.56E-19 NO DATA 1.86E-19 5.99E-21 7.23E-18 RU-103 1.05E+08 NO DATA 4.53E+07 NO DATA 4.02E+08 NO DATA 1.23E+10 RU-106 2.81E+09 NO DATA 3.55E+08 NO DATA 5.42E+09 NO DATA 1.82E+11 AG-110m 6.67E+06 6.17E+06 3.67E+06 NO DATA 1.21E+07 NO DATA 2.52E+09 TE-125m 3.59E+08 1.30E+08 4.81E+07 1.08E+08 1.46E+09 NO DATA 3.75E+09 TE-129m <	Y-90 1.0	.09E+02	NO DATA	2.92E+00	NO DATA	NO DATA	NO DATA	1.15E+06
NB-95 2.30E+06 1.28E+06 6.86E+05 NO DATA 1.26E+06 NO DATA 7.75E+09 MO-99 NO DATA 9.91E+04 1.89E+04 NO DATA 2.24E+05 NO DATA 2.30E+05 TC-99m 4.32E-21 1.22E-20 1.56E-19 NO DATA 1.86E-19 5.99E-21 7.23E-18 RU-103 1.05E+08 NO DATA 4.53E+07 NO DATA 4.02E+08 NO DATA 1.23E+10 RU-106 2.81E+09 NO DATA 3.55E+08 NO DATA 5.42E+09 NO DATA 1.82E+11 AG-110m 6.67E+06 6.17E+06 3.67E+06 NO DATA 1.21E+07 NO DATA 2.52E+09 TE-125m 3.59E+08 1.30E+08 4.81E+07 1.08E+08 1.46E+09 NO DATA 1.43E+09 TE-127m 1.12E+09 3.99E+08 1.36E+08 2.85E+08 4.54E+09 NO DATA 5.70E+09 TE-129m 1.13E+09 4.22E+08 1.79E+08 3.89E+08 4.73E+09 NO DATA 5.15E-06 I-130	Y-91 1.1	13E+06	NO DATA	3.03E+04	NO DATA	NO DATA	NO DATA	6.23E+08
MO-99 NO DATA 9.91E+04 1.89E+04 NO DATA 2.24E+05 NO DATA 2.30E+05 TC-99m 4.32E-21 1.22E-20 1.56E-19 NO DATA 1.86E-19 5.99E-21 7.23E-18 RU-103 1.05E+08 NO DATA 4.53E+07 NO DATA 4.02E+08 NO DATA 1.23E+10 RU-106 2.81E+09 NO DATA 3.55E+08 NO DATA 5.42E+09 NO DATA 1.82E+11 AG-110m 6.67E+06 6.17E+06 3.67E+06 NO DATA 1.21E+07 NO DATA 2.52E+09 TE-125m 3.59E+08 1.30E+08 4.81E+07 1.08E+08 1.46E+09 NO DATA 1.43E+09 TE-127m 1.12E+09 3.99E+08 1.36E+08 2.85E+08 4.54E+09 NO DATA 3.75E+09 TE-129m 1.13E+09 4.22E+08 1.79E+08 3.89E+08 4.73E+09 NO DATA 5.15E-06 I-130 2.03E-06 5.98E-06 2.36E-06 5.07E-04 9.33E-06 NO DATA 4.05E+06 I-131	'R-95 1.8	.87E+06	6.00E+05	4.06E+05	NO DATA	9.41E+05	NO DATA	1.90E+09
TC-99m 4.32E-21 1.22E-20 1.56E-19 NO DATA 1.86E-19 5.99E-21 7.23E-18 RU-103 1.05E+08 NO DATA 4.53E+07 NO DATA 4.02E+08 NO DATA 1.23E+10 RU-106 2.81E+09 NO DATA 3.55E+08 NO DATA 5.42E+09 NO DATA 1.82E+11 AG-110m 6.67E+06 6.17E+06 3.67E+06 NO DATA 1.21E+07 NO DATA 2.52E+09 TE-125m 3.59E+08 1.30E+08 4.81E+07 1.08E+08 1.46E+09 NO DATA 1.43E+09 TE-127m 1.12E+09 3.99E+08 1.36E+08 2.85E+08 4.54E+09 NO DATA 3.75E+09 TE-129m 1.13E+09 4.22E+08 1.79E+08 3.89E+08 4.73E+09 NO DATA 5.70E+09 I-130 2.03E-06 5.98E-06 2.36E-06 5.07E-04 9.33E-06 NO DATA 5.15E-06 I-131 1.07E+07 1.54E+07 8.80E+06 5.03E+09 2.63E+07 NO DATA 4.05E+06	√1B-95 2.3	30E+06	1.28E+06	6.86E+05	NO DATA	1.26E+06	NO DATA	7.75E+09
TC-99m 4.32E-21 1.22E-20 1.56E-19 NO DATA 1.86E-19 5.99E-21 7.23E-18 RU-103 1.05E+08 NO DATA 4.53E+07 NO DATA 4.02E+08 NO DATA 1.23E+10 RU-106 2.81E+09 NO DATA 3.55E+08 NO DATA 5.42E+09 NO DATA 1.82E+11 AG-110m 6.67E+06 6.17E+06 3.67E+06 NO DATA 1.21E+07 NO DATA 2.52E+09 TE-125m 3.59E+08 1.30E+08 4.81E+07 1.08E+08 1.46E+09 NO DATA 1.43E+09 TE-127m 1.12E+09 3.99E+08 1.36E+08 2.85E+08 4.54E+09 NO DATA 3.75E+09 TE-129m 1.13E+09 4.22E+08 1.79E+08 3.89E+08 4.73E+09 NO DATA 5.70E+09 I-130 2.03E-06 5.98E-06 2.36E-06 5.07E-04 9.33E-06 NO DATA 5.15E-06 I-131 1.07E+07 1.54E+07 8.80E+06 5.03E+09 2.63E+07 NO DATA 4.05E+06	1O-99 NC	O DATA	9.91E+04	1.89E+04	NO DATA	2.24E+05	NO DATA	2.30E+05
RU-106 2.81E+09 NO DATA 3.55E+08 NO DATA 5.42E+09 NO DATA 1.82E+11 AG-110m 6.67E+06 6.17E+06 3.67E+06 NO DATA 1.21E+07 NO DATA 2.52E+09 TE-125m 3.59E+08 1.30E+08 4.81E+07 1.08E+08 1.46E+09 NO DATA 1.43E+09 TE-127m 1.12E+09 3.99E+08 1.36E+08 2.85E+08 4.54E+09 NO DATA 3.75E+09 TE-129m 1.13E+09 4.22E+08 1.79E+08 3.89E+08 4.73E+09 NO DATA 5.70E+09 I-130 2.03E-06 5.98E-06 2.36E-06 5.07E-04 9.33E-06 NO DATA 5.15E-06 I-131 1.07E+07 1.54E+07 8.80E+06 5.03E+09 2.63E+07 NO DATA 4.05E+06		.32E-21	1.22E-20	1.56E-19	NO DATA	1.86E-19	5.99E-21	7.23E-18
AG-110m 6.67E+06 6.17E+06 3.67E+06 NO DATA 1.21E+07 NO DATA 2.52E+09 TE-125m 3.59E+08 1.30E+08 4.81E+07 1.08E+08 1.46E+09 NO DATA 1.43E+09 TE-127m 1.12E+09 3.99E+08 1.36E+08 2.85E+08 4.54E+09 NO DATA 3.75E+09 TE-129m 1.13E+09 4.22E+08 1.79E+08 3.89E+08 4.73E+09 NO DATA 5.70E+09 I-130 2.03E-06 5.98E-06 2.36E-06 5.07E-04 9.33E-06 NO DATA 5.15E-06 I-131 1.07E+07 1.54E+07 8.80E+06 5.03E+09 2.63E+07 NO DATA 4.05E+06	U-103 1.0	.05E+08	NO DATA	4.53E+07	NO DATA	4.02E+08	NO DATA	1.23E+10
AG-110m 6.67E+06 6.17E+06 3.67E+06 NO DATA 1.21E+07 NO DATA 2.52E+09 TE-125m 3.59E+08 1.30E+08 4.81E+07 1.08E+08 1.46E+09 NO DATA 1.43E+09 TE-127m 1.12E+09 3.99E+08 1.36E+08 2.85E+08 4.54E+09 NO DATA 3.75E+09 TE-129m 1.13E+09 4.22E+08 1.79E+08 3.89E+08 4.73E+09 NO DATA 5.70E+09 I-130 2.03E-06 5.98E-06 2.36E-06 5.07E-04 9.33E-06 NO DATA 5.15E-06 I-131 1.07E+07 1.54E+07 8.80E+06 5.03E+09 2.63E+07 NO DATA 4.05E+06	U-106 2.8	.81E+09	NO DATA	3.55E+08	NO DATA	5.42E+09	NO DATA	1.82E+11
TE-127m 1.12E+09 3.99E+08 1.36E+08 2.85E+08 4.54E+09 NO DATA 3.75E+09 TE-129m 1.13E+09 4.22E+08 1.79E+08 3.89E+08 4.73E+09 NO DATA 5.70E+09 I-130 2.03E-06 5.98E-06 2.36E-06 5.07E-04 9.33E-06 NO DATA 5.15E-06 I-131 1.07E+07 1.54E+07 8.80E+06 5.03E+09 2.63E+07 NO DATA 4.05E+06	 à-110m 6.6	.67E+06	6.17E+06	3.67E+06		1.21E+07	NO DATA	2.52E+09
TE-129m 1.13E+09 4.22E+08 1.79E+08 3.89E+08 4.73E+09 NO DATA 5.70E+09 I-130 2.03E-06 5.98E-06 2.36E-06 5.07E-04 9.33E-06 NO DATA 5.15E-06 I-131 1.07E+07 1.54E+07 8.80E+06 5.03E+09 2.63E+07 NO DATA 4.05E+06	-125m 3.6	.59E+08	1.30E+08	4.81E+07	1.08E+08	1.46E+09	NO DATA	1.43E+09
I-130 2.03E-06 5.98E-06 2.36E-06 5.07E-04 9.33E-06 NO DATA 5.15E-06 I-131 1.07E+07 1.54E+07 8.80E+06 5.03E+09 2.63E+07 NO DATA 4.05E+06	-127m 1.1	.12E+09	3.99E+08	1.36E+08	2.85E+08	4.54E+09	NO DATA	3.75E+09
I-131 1.07E+07 1.54E+07 8.80E+06 5.03E+09 2.63E+07 NO DATA 4.05E+06	-129m 1.1	.13E+09	4.22E+08	1.79E+08	3.89E+08	4.73E+09	NO DATA	5.70E+09
	l-130 2.0	.03E-06	5.98E-06	2.36E-06	5.07E-04	9.33E-06	NO DATA	5.15E-06
1400 7405 50 4045 50 0075 50 0075 57 0045 50 100 5474 00505 50	l-131 1.0	.07E+07	1.54E+07	8.80E+06	5.03E+09	2.63E+07	NO DATA	4.05E+06
1-132 /.13E-59 1.91E-58 6.6/E-59 6.6/E-5/ 3.04E-58 NO DATA 3.58E-59	l-132 7.	.13E-59	1.91E-58	6.67E-59	6.67E-57	3.04E-58	NO DATA	3.58E-59
I-133 3.70E-01 6.43E-01 1.96E-01 9.45E+01 1.12E+00 NO DATA 5.78E-01	l-133 3.	.70E-01	6.43E-01	1.96E-01	9.45E+01	1.12E+00	NO DATA	5.78E-01
I-134	i-134 0.0	.00E+00	0.00E+00	0.00E+00	0.00E+00	0.00E+00	NO DATA	0.00E+00
I-135 4.65E-17 1.22E-16 4.49E-17 8.03E-15 1.95E-16 NO DATA 1.38E-16	l-135 4.	.65E-17	1.22E-16	4.49E-17	8.03E-15	1.95E-16	NO DATA	1.38E-16
	S-134 6.5	.53E+08	1.55E+09	1.27E+09		5.03E+08	1.67E+08	2.72E+07
CS-136 1.20E+07 4.75E+07 3.42E+07 NO DATA 2.65E+07 3.63E+06 5.40E+06	S-136 1.2	.20E+07	4.75E+07	3.42E+07	NO DATA	2.65E+07	3.63E+06	5.40E+06
CS-137 8.69E+08 1.19E+09 7.78E+08 NO DATA 4.03E+08 1.34E+08 2.30E+07	S-137 8.6	.69E+08	1.19E+09	7.78E+08	NO DATA	4.03E+08	1.34E+08	2.30E+07
				1.89E+06	NO DATA		2.07E+04	5.94E+07
				1.07E+03			NO DATA	3.61E+07
	E-144 1.4			7.83E+04	NO DATA	3.62E+05	NO DATA	4.93E+08
		.09E+04	8.40E+03	1.04E+03	NO DATA	4.85E+03	NO DATA	9.17E+07
ND-147 7.04E+03 8.14E+03 4.87E+02 NO DATA 4.76E+03 NO DATA 3.91E+07	D-147 7.0	.04E+03	8.14E+03	4.87E+02	NO DATA	4.76E+03	NO DATA	3.91E+07

^{*}mrem/yr per μ Ci/m³

TABLE 5-31 VEGETATION PATHWAY FACTORS - R^{V}_{aij} (CHILD) (m²mrem/yr per μ Ci/sec)

ORGAN: ISOTOPE	BONE	LIVER	T.BODY	THYROID	KIDNEY	LUNG	GI-LLI
H-3	NO DATA	4.01E+03*	4.01E+03*	4.01E+03*	4.01E+03*	4.01E+03*	4.01E+03*
C-14	3.50E+06	7.01E+05	7.01E+05	7.01E+05	7.01E+05	7.01E+05	7.01E+05
P-32	3.37E+09	1.57E+08	1.30E+08	NO DATA	NO DATA	NO DATA	9.30E+07
CR-51	NO DATA	NO DATA	1.17E+05	6.49E+04	1.77E+04	1.18E+05	6.20E+06
MN-54	NO DATA	6.64E+08	1.77E+08	NO DATA	1.86E+08	NO DATA	5.58E+08
FE-55	8.02E+08	4.25E+08	1.32E+08	NO DATA	NO DATA	2.40E+08	7.88E+07
FE-59	3.98E+08	6.43E+08	3.21E+08	NO DATA	NO DATA	1.87E+08	6.70E+08
CO-58	NO DATA	6.44E+07	1.97E+08	NO DATA	NO DATA	NO DATA	3.76E+08
CO-60	NO DATA	3.79E+08	1.12E+09	NO DATA	NO DATA	NO DATA	2.10E+09
NI-63	3.95E+10	2.11E+09	1.34E+09	NO DATA	NO DATA	NO DATA	1.42E+08
ZN-65	8.11E+08	2.16E+09	1.34E+09	NO DATA	1.36E+09	NO DATA	3.79E+08
RB-86	NO DATA	4.53E+08	2.79E+08	NO DATA	NO DATA	NO DATA	2.91E+07
SR-89	3.59E+10	NO DATA	1.03E+09	NO DATA	NO DATA	NO DATA	1.39E+09
SR-90	1.24E+12	NO DATA	3.14E+11	NO DATA	NO DATA	NO DATA	1.67E+10
Y-90	2.31E+04	NO DATA	6.18E+02	NO DATA	NO DATA	NO DATA	6.58E+07
Y-91	1.86E+07	NO DATA	4.97E+05	NO DATA	NO DATA	NO DATA	2.48E+09
ZR-95	3.86E+06	8.49E+05	7.56E+05	NO DATA	1.22E+06	NO DATA	8.86E+08
NB-95	4.10E+05	1.60E+05	1.14E+05	NO DATA	1.50E+05	NO DATA	2.95E+08
MO-99	NO DATA	7.67E+06	1.90E+06	NO DATA	1.64E+07	NO DATA	6.35E+06
TC-99m	4.70E+00	9.21E+00	1.53E+02	NO DATA	1.34E+02	4.68E+00	5.24E+03
RU-103	1.54E+07	NO DATA	5.90E+06	NO DATA	3.86E+07	NO DATA	3.97E+08
RU-106	7.45E+08	NO DATA	9.30E+07	NO DATA	1.01E+09	NO DATA	1.16E+10
AG-110m	3.21E+07	2.17E+07	1.73E+07	NO DATA	4.04E+07	NO DATA	2.58E+09
TE-125m	3.51E+08	9.52E+07	4.68E+07	9.86E+07	NO DATA	NO DATA	3.39E+08
TE-127m	1.32E+09	3.56E+08	1.57E+08	3.16E+08	3.77E+09	NO DATA	1.07E+09
TE-129m	8.43E+08	2.35E+08	1.31E+08	2.72E+08	2.47E+09	NO DATA	1.03E+09
I-130	6.10E+05	1.23E+06	6.35E+05	1.36E+08	1.84E+06	NO DATA	5.77E+05
I-131	1.43E+08	1.44E+08	8.16E+07	4.75E+10	2.36E+08	NO DATA	1.28E+07
I-132	9.20E+01	1.69E+02	7.77E+01	7.84E+03	2.59E+02	NO DATA	1.99E+02
I-133	3.53E+06	4.36E+06	1.65E+06	8.11E+08	7.27E+06	NO DATA	1.76E+06
I-134	1.50E-04	2.79E-04	1.28E-04	6.41E-03	4.26E-04	NO DATA	1.85E-04
I-135	6.28E+04	1.13E+05	5.34E+04	1.00E+07	1.73E+05	NO DATA	8.61E+04
CS-134	1.60E+10	2.63E+10	5.55E+09	NO DATA	8.15E+09	2.92E+09	1.42E+08
CS-136	8.23E+07	2.26E+08	1.46E+08	NO DATA	1.20E+08	1.80E+07	7.95E+06
CS-137	2.39E+10	2.29E+10	3.38E+09	NO DATA	7.46E+09	2.68E+09	1.43E+08
BA-140	2.77E+08	2.42E+05	1.62E+07	NO DATA	7.89E+04	1.45E+05	1.40E+08
CE-141	6.56E+05	3.27E+05	4.85E+04	NO DATA	1.43E+05	NO DATA	4.08E+08
CE-144	1.27E+08	3.99E+07	6.79E+06	NO DATA	2.21E+07	NO DATA	1.04E+10
PR-143	1.45E+05	4.37E+04	7.22E+03	NO DATA	2.36E+04	NO DATA	1.57E+08
ND-147	7.16E+04	5.80E+04	4.49E+03	NO DATA	3.18E+04	NO DATA	9.18E+07

^{*}mrem/yr per µCi/m³

TABLE 5-32 VEGETATION PATHWAY FACTORS - R^{V}_{aij} (TEEN) (m²mrem/yr per μ Ci/sec)

ORGAN: ISOTOPE	BONE	LIVER	T.BODY	THYROID	KIDNEY	LUNG .	GI-LLI
H-3	NO DATA	2.59E+03*	2.59E+03*	2.59E+03*	2.59E+03*	2.59E+03*	2.59E+03*
C-14	1.45E+06	2.91E+05	2.91E+05	2.91E+05	2.91E+05	2.91E+05	2.91E+05
P-32	1.61E+09	9.97E+07	6.24E+07	NO DATA	NO DATA	NO DATA	1.35E+08
CR-51	NO DATA	NO DATA	6.12E+04	3.40E+04	1.34E+04	8.74E+04	1.03E+07
MN-54	NO DATA	4.54E+08	9.01E+07	NO DATA	1.36E+08	NO DATA	9.32E+08
FE-55	3.26E+08	2.31E+08	5.39E+07	NO DATA	NO DATA	1.46E+08	1.00E+08
_FE-59	1.79E+08	4.18E+08	1.61E+08	NO DATA	NO DATA	1.32E+08	9.88E+08
CO-58	NO DATA	4.36E+07	1.01E∓08	NO DATA	NO DATA	NO DATA	6.02E+08
CO-60	NO DATA	2.49E+08	5.60E+08	NO DATA	NO DATA	NO DATA	3.24E+09
NI-63	1.61E+10	1.14E+09	5.46E+08	NO DATA	NO DATA	NO DATA	1.81E+08
ZN-65	4.23E+08	1.47E+09	6.86E+08	NO DATA	9.41E+08	NO DATA	6.23E+08
RB-86	NO DATA	2.72E+08	1.28E+08	NO DATA	NO DATA	NO DATA	4.02E+07
SR-89	1.51E+10	NO DATA	4.32E+08	NO DATA	NO DATA	NO DATA	1.80E+09
SR-90	7.50E+11	NO DATA	1.85E+11	NO DATA	NO DATA	NO DATA	2.11E+10
Y-90	1.25E+04	NO DATA	3.37E+02	NO DATA	NO DATA	NO DATA	1.03E+08
Y-91	7.84E+06	NO DATA	2.10E+05	NO DATA	NO DATA	NO DATA	3.21E+09
ZR-95	1.73E+06	5.46E+05	3.75E+05	NO DATA	8.02E+05	NO DATA	1.26E+09
NB-95	1.92E+05	1.07E+05	5.86E+04	NO DATA	1.03E+05	NO DATA	4.56E+08
MO-99	NO DATA	5.64E+06	1.08E+06	NO DATA	1.29E+07	NO DATA	1.01E+07
TC-99m	2.73E+00	7.61E+00	9.86E+01	NO DATA	1.13E+02	4.23E+00	5.00E+03
RU-103	6.81E+06	NO DATA	2.91E+06	NO DATA	2.40E+07	NO DATA	5.69E+08
RU-106	3.09E+08	NO DATA	3.89E+07	NO DATA	5.95E+08	NO DATA	1.48E+10
AG-110m	1.51E+07	1.43E+07	8.72E+06	NO DATA	2.72E+07	NO DATA	4.03E+09
TE-125m	1.49E+08	5.35E+07	1.99E+07	4.15E+07	NO DATA	NO DATA	4.38E+08
TE-127m	5.52E+08	1.96E+08	6.57E+07	1.31E+08	2.24E+09	NO DATA	1.38E+09
TE-129m	3.60E+08	1.34E+08	5.70E+07	1.16E+08	1.51E+09	NO DATA	1.35E+09
I-130	3.50E+05	1.01E+06	4.05E+05	8.26E+07	1.56E+06	NO DATA _	7.79E+05
I-131	7.66E+07	1.07E+08	5.76E+07	3.13E+10	1.85E+08	NO DATA	2.12E+07
I-132	5.19E+01	1.36E+02	4.87E+01	4.58E+03	2.14E+02	NO DATA	5.91E+01
_ l-133	1.93E+06	3.28E+06	1.00E+06	4.58E+08	5.75E+06	NO DATA	2.48E+06
I-134	8.44E-05	2.24E-04	8.03E-05	3.73E-03	3.53E-04	NO DATA	2.95E-06
i-135	3.53E+04	9.09E+04	3.37E+04	5.85E+06	1.44E+05	NO DATA	1.01E+05
_CS-134	7.10E+09	1.67E+10	7.75E+09	NO DATA	5.31E+09	2.03E+09	2.08E+08
CS-136	4.37E+07	1.72E+08	1.16E+08	NO DATA	9.37E+07	1.48E+07	1.38E+07
CS-137	1.01E+10	1.35E+10	4.70E+09	NO DATA	4.59E+09	1.78E+09	1.92E+08
BA-140	1.38E+08	1.69E+05	8.89E+06	NO DATA	5.73E+04	1.14E+05	2.13E+08
CE-141	2.83E+05	1.89E+05	2.17E+04	NO DATA	8.90E+04	NO DATA	5.41E+08
CE-144	5.29E+07	2.19E+07	2.84E+06	NO DATA	1.31E+07	NO DATA	1.33E+10
PR-143	7.00E+04	2.79E+04	3.48E+03	NO DATA	1.62E+04	NO DATA	2.30E+08
ND-147	3.62E+04	3.94E+04	2.36E+03	NO DATA	2.31E+04	NO DATA	1.42E+08
	_						

^{*}mrem/yr per μ Ci/m 3

TABLE 5-33

VEGETATION PATHWAY FACTORS - R^{V}_{aij} (ADULT) (m²mrem/yr per μ Ci/sec)

ORGAN: ISOTOPE	BONE	LIVER	T.BODY	THYROID	KIDNEY	LUNG	Gl-LLI
H-3	NO DATA	2.26E+03*	2.26E+03*	2.26E+03*	2.26E+03*	2.26E+03*	2.26E+03*
C-14	8.97E+05	1.79E+05	1.79E+05	1.79E+05	1.79E+05	1.79E+05	1.79E+05
P-32	1.40E+09	8.70E+07	5.41E+07	NO DATA.	NO DATA	NO DATA	1.57E+08
CR-51	NO DATA	NO DATA	4.60E+04	2.75E+04	1.01E+04	6.11E+04	1.16E+07
MN-54	NO DATA	3.13E+08	5.96E+07	NO DATA	9.30E+07	NO DATA	9.58E+08
FE-55	2.10E+08	1.45E+08	3.38E+07	NO DATA	NO DATA	8.10E+07	8.33E+07
FE-59	1.26E+08	2.96E+08	1.13E+08	NO DATA	NO DATA	8.27E+07	9.86E+08
CO-58	NO DATA	3.08E+07	6.90E+07	NO DATA	NO DATA	NO DATA	6.24E+08
CO-60	NO DATA	1.67E+08	3.69E+08	NO DATA	NO DATA	NO DATA	3.14E+09
NI-63	1.04E+10	7.21E+08	3.49E+08	NO DATA	NO DATA	NO DATA	1.50E+08
ZN-65	3.18E+08	1.01E+09	4.57E+08	NO DATA	6.76E+08	NO DATA	6.36E+08
RB-86	NO DATA	2.19E+08	1.02E+08	NO DATA	NO DATA	NO DATA	4.33E+07
SR-89	9.95E+09	NO DATA	2.86E+08	NO DATA	NO DATA	NO DATA	1.60E+09
SR-90	6.04E+11	NO DATA	1.48E+11	NO DATA	NO DATA	NO DATA	1.75E+10
Y-90	1.33E+04	NO DATA	3.56E+02	NO DATA	NO DATA	NO DATA	1.41E+08
Y-91	5.12E+06	NO DATA	1.37E+05	NO DATA	NO DATA	NO DATA	2.82E+09
ZR-95	1.18E+06	3.79E+05	2.56E+05	NO DATA	5.94E+05	NO DATA	1.20E+09
NB-95	1.42E+05	7.91E+04	4.25E+04	NO DATA	7.82E+04	NO DATA	4.80E+08
MO-99	NO DATA	6.12E+06	1.16E+06	NO DATA	1.39E+07	NO DATA	1.42E+07
TC-99m	3.09E+00	8.73E+00	1.11E+02	NO DATA	1.33E+02	4.28E+00	5.16E+03
RU-103	4.77E+06	NO DATA	2.06E+06	NO DATA	1.82E+07	NO DATA	5.57E+08
RU-106	1.93E+08	NO DATA	2.44E+07	NO DATA	3.73E+08	NO DATA	1.25E+10
AG-110m	1.05E+07	9.75E+06	5.79E+06	. NO DATA	1.92E+07	NO DATA	3.98E+09
TE-125m	9.67E+07	3.51E+07	1.30E+07	2.91E+07	3.93E+08	NO DATA	3.86E+08
TE-127m	3.49E+08	1.25E+08	4.26E+07	8.93E+07	1.42E+09	NO DATA	1.17E+09
TE-129m	2.51E+08	9.35E+07	3.97E+07	8.61E+07	1.05E+09	NO DATA	1.26E+09
I-130	3.91E+05	1.15E+06	4.55E+05	9.77E+07	1.80E+06	NO DATA	9.93E+05
I-131	8.07E+07	1.15E+08	6.62E+07	3.78E+10	1.98E+08	NO DATA	3.05E+07
I-132	5.77E+01	1.54E+02	5.40E+01	5.40E+03	2.46E+02	NO DATA	2.90E+01
I-133	2.09E+06	3.63E+06	1.11E+06	5.34E+08	6.34E+06	NO DATA	3.26E+06
I-134	9.33E-05	2.53E-04	9.06E-05	4.39E-03	4.03E-04	NO DATA	2.12E-07
I-135	3.91E+04	1.02E+05	3.77E+04	6.75E+06	1.64E+05	NO DATA	1.16E+05
CS-134	4.67E+09	1.11E+10	9.08E+09	NO DATA	3.59E+09	1.19E+09	1.94E+08
CS-136	4.26E+07	1.68E+08	1.21E+08	NO DATA	9.35E+07	1.28E+07	1.91E+07
CS-137	6.36E+09	8.70E+09	5.70E+09	NO DATA	2.95E+09	9.82E+08	1.68E+08
BA-140	1.29E+08	1.62E+05	8.43E+06	NO DATA	5.50E+04	9.26E+04	2.65E+08
CE-141	1.97E+05	1.33E+05	1.51E+04	NO DATA	6.19E+04	NO DATA	5.09E+08
CE-144	3.28E+07	1.37E+07	1.76E+06	NO DATA	8.14E+06	NO DATA	1.11E+10
PR-143	6.26E+04	2.51E+04	3.10E+03	NO DATA	1.45E+04	NO DATA	2.74E+08
ND-147	3.33E+04	3.85E+04	2.31E+03	NO DATA	2.25E+04	NO DATA	1.85E+08
	2						

^{*}mrem/yr per µCi/m³

TABLE 5-34 GROUND PLANE PATHWAY FACTORS - R^{G}_{i} (m²mrem/yr per μ Ci/sec)

ISOTOPE	TOTAL BODY	SKIN	ISOTOPE	TOTAL BODY	SKIN
H-3	0.00E+00	0.00E+00	I-134	4.46E+05	5.30E+05
C-14	0.00E+00	0.00E+00	Y-90	4.50E+03	5.31E+03
P-32	0.00E+00	0.00E+00	Y-91	1.07E+06	1.21E+06
CR-51	4.65E+06	5.50E+06	ZR-95	2.45E+08	2.85E+08
MN-54	1.38E+09	1.62E+09	NB-95	1.37E+08	1.61E+08
MO-99	3.99E+06	4.62E+06	TC-99m	1.84E+05	2.11E+05
FE-55	0.00E+00	0.00E+00	RU-103	1.08E+08	1.26E+08
FE-59	2.73E+08	3.20E+08	RU-106	4.22E+08	5.06E+08
CO-58	3.80E+08	4.45E+08	TE-127m	9.16E+04	1.08E+05
CO-60	2.32E+10	2.73E+10	i-131	1.72E+07	2.09E+07
NI-63	0.00E+00	0.00E+00	l-132	1.25E+06	1.47E+06
AG-110m	3.44E+09	4.01E+09	l-135	2.53E+06	2.95E+06
TE-125m	1.56E+06	2.13E+06	CS-134	6.87E+09	8.01E+09
ZN-65	7.48E+08	8.60E+08	CS-136	1.51E+08	1.71E+08
TE-129m	1.98E+07	2.31E+07	BA-140	2.05E+07	2.35E+07
RB-86	8.98E+06	1.03E+07	CE-141	1.37E+07	1.54E+07
I-130	5.50E+06	6.68E+06	CE-144	6.96E+07	8.05E+07
SR-89	2.16E+04	2.50E+04	PR-143	0.00E+00	0.00E+00
SR-90	NO DATA	NO DATA	ND-147	8.39E+06	1.01E+07
I-133	2.45E+06	2.98E+06			

TABLE 5-35 X/Q, D/Q AT THE SITE BOUNDARY 5-YEAR AVERAGE VALUES FROM 2008-2012 MET DATA

			No Decay Undepleted	8 Day Decay Depleted	
		Range	X/Q	X/Q	D/Q
	Direction	(m)	(sec/m^3)	(sec/m^3)	(1/m^2)
site boundary	E	1219	1.06E-07	9.73E-08	2.36E-09
site boundary	ENE	1219	7.93E-08	7.30E-08	1.58E-09
site boundary	ESE	4816	5.25E-08	4.83E-08	4.64E-10
site boundary	N	1400	1.57E-07	1.44E-07	2.65E-09
site boundary	NE	1097	1.09E-07	9.99E-08	2.01E-09
site boundary	NNE	1341	1.42E-07	1.30E-07	2.52E-09
site boundary	NNW	1585	9.44E-08	8.70E-08	1.25E-09
site boundary	NW	1463	6.11E-08	5.66E-08	9.30E-10
site boundary	S	3343	4.44E-08	4.16E-08	4.49E-10
site boundary	SE	3842	5.58E-08	5.17E-08	5.29E-10
site boundary	SSE	3353	3.99E-08	3.73E-08	3.80E-10
site boundary	SSW	4633	3.01E-08	2.80E-08	2.40E-10
site boundary	SW	5121	4.23E-08	3.95E-08	2.45E-10
site boundary	W	2256	3.45E-08	3.26E-08	3.53E-10
site boundary	WNW	1097	5.30E-08	4.90E-08	8.05E-10
site boundary	wsw	3414	3.42E-08	3.24E-08	2.59E-10

TABLE 5-36 X/Q, D/Q AT SPECIFIC LOCATIONS WITHIN THE CPS SITE BOUNDARY 5-YEAR AVERAGE VALUES FROM 2008-2012 MET DATA

	Direction	Range (m)	No Decay Undepleted X/Q (sec/m/3)	8 Day Decay Depleted X/Q (sec/m^3)	D/Q (1/m^2)
Table 3.4-4	ESE	1287	1.46E-07	1.34E-07	3.19E-09
Table 3.4-4	NW	335	3.60E-07	3.45E-07	4.12E-09
Table 3.4-4	SE	495	3.87E-07	3.66E-07	7.47E-09
Table 3.4-4	SSE	2736	4.51E-08	4.22E-08	4.91E-10
Table 3.4-4	SSW	1372	6.87E-08	6.33E-08	1.37E-09
Table 3.4-4	SW	1219	9.96E-08	9.16E-08	1.66E-09
Table 3.4-4	WSW	2414	3.87E-08	3.65E-08	4.01E-10

TABLE 5-37 X/Q, D/Q AT RESIDENCES IN EACH SECTOR 5-YEAR AVERAGE VALUES FROM 2008-2012 MET DATA*

		Range	No Decay Undepleted X/Q	8 Day Decay Depleted X/Q	D/Q
	Direction	(m)	(sec/m^3)	(sec/m^3)	(1/m^2)
residence	Е	1670	7.97E-08	7.31E-08	1.54E-09
residence	ENE	2860	4.35E-08	4.05E-08	4.78E-10
residence	ESE	5140	4.95E-08	4.56E-08	4.19E-10
residence	N	1500	1.48E-07	1.35E-07	2.43E-09
residence	NE	6980	2.94E-08	2.74E-08	1.43E-10
residence	NNE	3760	6.88E-08	6.36E-08	5.71E-10
residence	NNW	2050	8.48E-08	7.89E-08	9.01E-10
residence	NW	4700	4.21E-08	4.00E-08	1.98E-10
residence	S	6600	2.60E-08	2.41E-08	1.64E-10
residence	SE	7100	3.25E-08	2.98E-08	2.04E-10
residence	SSE	4520	3.21E-08	2.99E-08	2.51E-10
residence	SSW	4680	2.99E-08	2.78E-08	2.37E-10
residence	SW	5870	3.83E-08	3.57E-08	1.99E-10
residence	W	3220	3.24E-08	3.08E-08	2.27E-10
residence	WNW	2640	4.28E-08	4.07E-08	3.16E-10
residence	WSW	5530	2.60E-08	2.46E-08	1.32E-10

^{*}The residence identified in each sector was that household having the highest dose commitment as identified by the 2013 Annual Land Use Census.

6.0 TOTAL DOSE

The annual (calendar year) dose or dose commitment to any MEMBER OF THE PUBLIC due to releases of radioactivity and to radiation from uranium fuel cycle sources shall be limited to less than or equal to 25 mrem to the total body or any organ, except the thyroid, which shall be limited to less than or equal to 75 mrem. Total dose requirements are further discussed in Part I RECS Section 3/4.5.

7.0 RADIOLOGICAL ENVIRONMENTAL MONITORING PROGRAM

The primary requirements for the Clinton Power Station Radiological Environmental Monitoring Program (REMP) are set forth in Part I RECS Table 4.6-1 and shown by location in Figure 7-1 through Figure 7-4. In addition to the required sampling program, CPS will perform supplemental periodic and long-term sampling analyses in order to better monitor environmental exposure pathways. These samples will not be listed in this manual.

FIGURE 7-1
REMP LOCATIONS WITHIN 1 MILE OF CPS

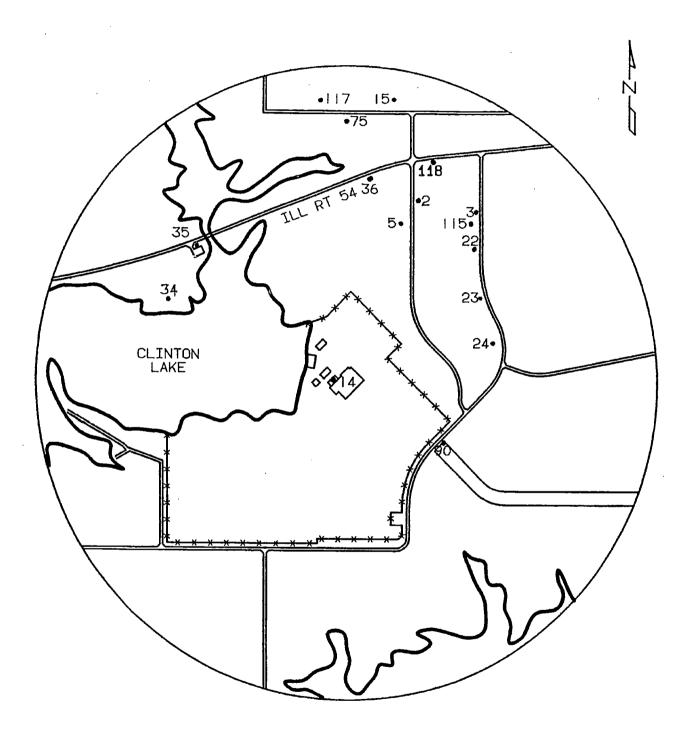


FIGURE 7-2 REMP LOCATIONS 1-2 MILES FROM CPS

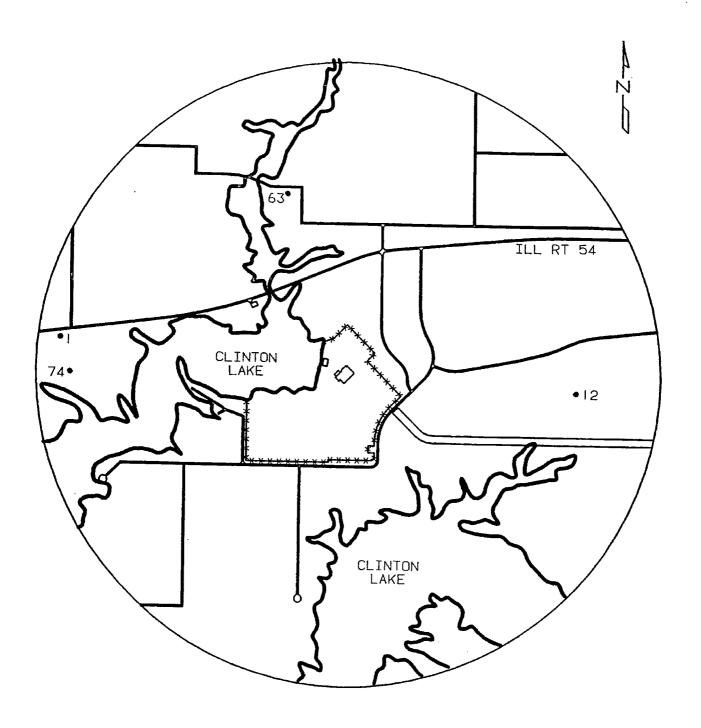


FIGURE 7-3
REMP LOCATIONS 2-5 MILES FROM CPS

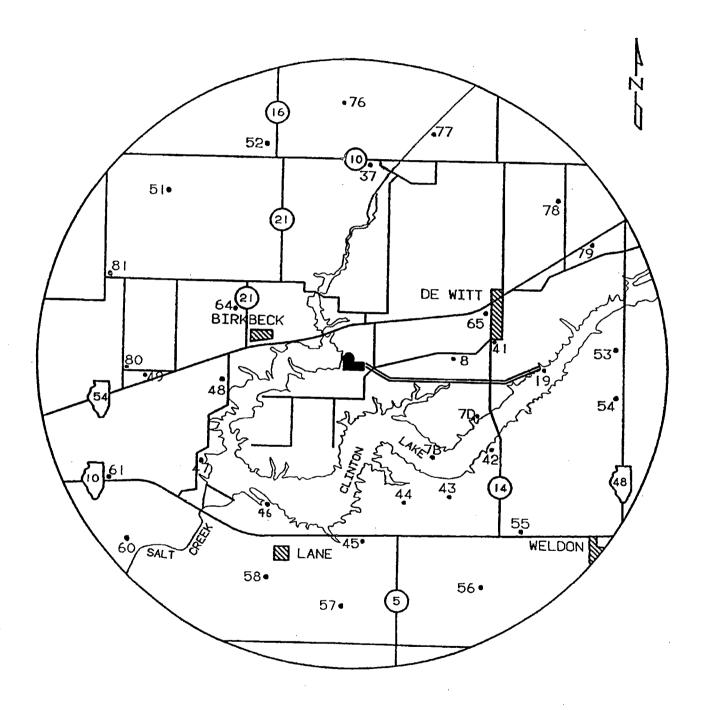
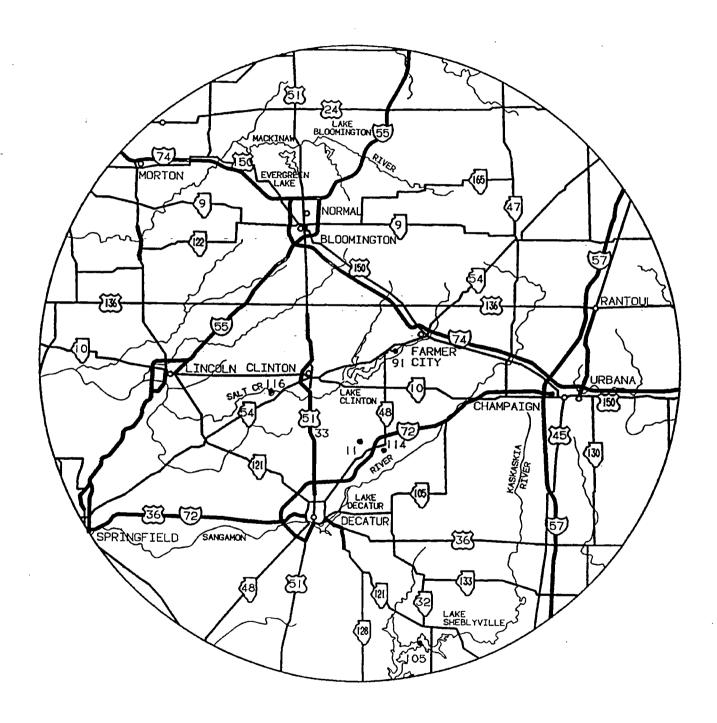


FIGURE 7-4
REMP LOCATIONS GREATER THAN 5 MILES FROM CPS



8.0 LAND USE CENSUS

A land use census shall be conducted and shall identify within a distance of 8 km (5 miles) the location in each of the 16 meteorological sectors of the nearest milk animal, the nearest residence and the nearest garden* of greater than 50 m² (500 ft2) producing broad leaf vegetation. For elevated or mixed-mode releases as defined in Regulatory Guide 1.111, Revision 1, July 1977, the land use census shall also identify within a distance of 5 km (3 miles) the location in each of the 16 meteorological sectors of all milk animals and all gardens of greater than 50 m² producing broad leaf vegetation. This requirement is further discussed in Part I RECS Section 3/4.7.

9.0 INTERLABORATORY COMPARISON PROGRAM

All analyses for CPS Radiological Environmental Monitoring Program are performed by a corporate approved contractor laboratory. The contractor laboratory takes part in an interlaboratory comparison (cross-check) program. This is a program operated by agencies/laboratories which supply environmental-type samples (e.g., milk or water) containing concentrations of radionuclides known to the issuing laboratory but not to the participant laboratory. The purpose of such a program is to provide an independent check on the contractor laboratory's analytical procedures and to alert it to any possible problems.

Any issues identified through the interlaboratory comparison program are investigated by the contractor laboratory. The results of the investigation and the corrective actions are reported in the Annual Radiological Environmental Operating Report.

Operation and Surveillance Requirements for the Interlaboratory Comparison Program are prescribed in Part I RECS Section 3/4.8.

10.0 ATMOSPHERIC TRANSPORT AND DISPERSION MODEL

10.1 INTRODUCTION

The atmospheric transport and dispersion model used by Clinton Power Station is a straight-line, sector- averaged Gaussian model designed to estimate average relative concentrations at various receptor points. The model was developed in accordance with routine release analysis procedures specified by Regulatory Guide 1.111 (Revision 1 July 1977), Section C.1.c "Constant Mean Wind Direction Models".

All meteorological and dose calculations prescribed in this manual are based on meteorological data concurrent with the time of release or the annual average values. Near-real time meteorological data processing is described in Section 10.2.

10.2 CONCURRENT METEOROLOGICAL DATA PROCESSING

Meteorological data is acquired and processed through a model which utilizes bi-level hourly meteorological tower data or single level joint frequency data to perform the required analysis. Three distinct release modes are treated: elevated, ground and mixed. A set of four output arrays are generated for each dose receptor location as follows:

- a. Relative undecayed, undepleted plume concentration (X/Q)
- b. Relative decayed and depleted radioiodine and particulate concentration (D2DPXQ) [8 day decay]
- c. Relative decayed noble gas concentration (D1XQ) [2.26 day decay]
- d. Relative particulate and radioiodine deposition (D/Q)

Since the Regulatory Guide 1.111 depletion and deposition curves are defined only within the range encompassing 100 to 200,000 meters, analysis results are not considered valid outside this range. The following sections describe the calculations performed by the transport and dispersion model for a one hour time interval.

10.2.1 Determination of Pasquill Stability Class

The Pasquill Stability Class is determined by categorizing the temperature gradient, ΔT , into one of several ranges between -0.900 and 0.900 °C/meter according to the following equation:

$$\Delta T = (T_U - T_L)/(H_U - H_L), °C/meter$$
 (10-1)

Where: T_U = Meteorological (met) tower upper level temperature, °C

T_L = Meteorological tower lower level temperature, °C

H_U = Meteorological tower upper level instrumentation height

= 60 meters

H_L = Meteorological tower level instrumentation height

= 10 meters

 ΔT is then classified according to the following scheme:

Pasquill Stability	Defining Condition
A (Extremely Unstable)	$-0.900 < \Delta T \le -0.019$
В	$-0.019 < \Delta T \le -0.017$
С	$-0.017 < \Delta T \le -0.015$
D (Neutral)	$-0.015 < \Delta T \le -0.005$
E	$-0.005 < \Delta T \le 0.015$
F	$0.015 < \Delta T \le 0.040$
G (Extremely Stable)	$0.040 < \Delta T \le 0.900$
Invalid	$\Delta T \le -0.900 \text{ or } \Delta T > 0.900$

10.2.2 Calculation of Stack Height Wind Speed

The wind speed at the release point (HVAC Exhaust Stack or Standby Gas Treatment System Exhaust Stack) height, STACWS, is calculated using the expressions:

$$STACWS = WSPU (STACKH/HU)^{P}$$
, meter/sec (10-2)

Where: WSPU = Upper met tower level wind speed, meter/sec

WSPL = Lower met tower level wind speed, meter/sec

STACKH = Physical release point stack height

P = Wind power law exponent, 0.25 for stabilities A, B, C; 0.33 for stability D; 0.5 for stabilities E, F, G, dimensionless. These coefficients come from <u>The Recommended Guide for the Prediction of the Dispersion of Airborne Effluents</u>, May 1968.

All other parameters are as defined for equation (10-1).

10.2.3 Determination of Release Mode and the Entrainment Coefficient

The mode of release can be elevated, ground or mixed; the latter being a combination of the first two. The mode of release, as well as an entrainment coefficient, TCORR, are determined from the stack height, STACH, building height, BLDGHT, stack exit velocity, EXITV, and wind speed at the stack height, STACWS.

For effluents exhausted from release points that are higher than twice the height of adjacent solid structures,

$$STACKH > 2$$
 (BLDGHT), $TCORR = 0.0$ (10-3)

the release is considered completely elevated and the entrainment coefficient is zero. For effluents released from points less than the height of adjacent solid structures, a ground-level release is assumed

$$STACKH < BLDGHT, TCORR = 1.0$$
 (10-4)

and the entrainment coefficient is unity. For effluents released from points or vents at the level of, or above, adjacent solid structures, but lower than elevated release points,

$$2(BLDGHT) > STACKH > BLDGHT$$
 (10-5)

the release is treated as elevated, ground or mixed according to the following relationships:

ELEVATED: TCORR =
$$0.00 \text{ if EXITV} > 5(\text{STACWS})$$
 (10-6)

$$\underline{\mathsf{GROUND}}: \ \mathsf{TCORR} = 1.0 \ \mathsf{if} \ \mathsf{EXITV} < \mathsf{STACWS} \tag{10-7}$$

$$\frac{\text{MIXED}: TCORR = 0.30-0.06(EXITV/STACWS) if}{5(STACWS) \ge EXITV > 1.5 (STACWS)}$$
(10-8)

$$TCORR = 2.58-1.58(EXITV/STACWS)$$
 if $1.5(STACWS)$ > $EXITV > (STACWS)$ (10-9)

In the mixed mode, the release is considered to occur as an elevated release 100 (1-TCORR) percent of the time and as a ground release 100 (TCORR) percent of the time. Each of these cases are then evaluated separately and the concentration X/Q calculated according to the fraction of the time each release occurs.

10.2.4 Calculation of Vertical Standard Deviation

The vertical plume spread (vertical standard deviation), σz is a function of the distance from the release point to the reception point for a given Pasquill stability class. The numerical value of σz is obtained by linear interpolation of the values in the following table which are taken from Regulatory Guide 1.145:

TABLE 10.2-1 σz Values

Distance (meters)	Stability Class							
	Α	В	С	D	Е	F	G	
200	31	21	15	10	6	4	3	
500	120	55	34	19	13	8	5	
1000	530	124	64	32	21	13	8	
2000	1000	340	120	52	34	20	13	
3000	1000	800	170	68	44	25	16	
6000	1000	1000	300	110	71	35	23	
10000	1000	1000	450	147	85	45	28	
30000	1000	1000	1000	275	130	65	40	
50000	1000	1000	1000	350	155	75	50	
80000	1000	1000	1000	460	180	85	55	

The values in this table are limited by the "mixing height lid" which is specified at 1000m.

10.2.5 Calculation of the Building Wake Correction

For ground-based and mixed-mode releases, an adjustment is made in the calculation of X/Q that takes into consideration initial mixing of the effluent plume within the building wake. This adjustment is an additional factor added in quadrature to the vertical plume spread equation (10-10):

$$\Sigma_{\rm z} = [\sigma_{\rm z}^2 + 0.5 \, ({\rm BLDGHT})^2/\pi]^{\rm w}$$
 (10-10)

with the requirement that $\boldsymbol{\Sigma}_z$ is restricted to values

$$\Sigma_{z} \leq (3)^{\text{``}} (\sigma_{z}). \tag{10-11}$$

10.2.6 Calculation of Momentum Plume Rise

For elevated or mixed-mode releases only, the amount of plume rise due to the initial vertical momentum of the exhausted effluent, ΔH , is calculated. For Pasquill stability classes A,B,C and D, ΔH is calculated per section 10.2.6.1; for classes E,F and G, section 10.2.6.2 is used.

10.2.6.1 ΔH For Pasquill Class A,B,C and D

 ΔH is calculated using both equations (10-12) and (10-13) and the minimum value is selected for use.

$$\Delta H_1 = 1.44(STACD)(EXITV/STACWS)^{2/3}(X/STACD)^{1/3}$$
 (10-12)

$$\Delta H_2 = 3.0(STACD)(EXITV/STACWS), meter$$
 (10-13)

Where: STACD = Internal release point stack diameter

= 3.77 meters (HVAC Exhaust Stack)

= 0.44 meters (SGTS Exhaust Stack)

EXITV = Stack exit velocity, meter/second

X = Distance to specified receptor, meter

All other parameters are as defined previously.

10.2.6.2 △H For Pasquill Class E,F and G

 ΔH is determined by selecting the minimum value calculated by equations (10-12) and (10-13) above and equations (10-14) and (10-15) below:

$$\Delta H3 = 4.0[(0.5(EXITV)(STACD))^2/S]^T$$
, meter (10-14)

$$\Delta H_4 = 1.5[(0.5(EXITV)(STACD))^2/STACWS]^{1/3}(S)^{-1/6}, meter$$
 (10-15)

Where: S = Restoring acceleration per unit vertical displacement for adiabatic motion, sec⁻²

 $= 9.8 * T_z/(273+T_{amb})$

 T_z = 0.025 (E stability - default value)

 T_z = 0.05 (F stability - default value)

 T_z = 0.075 (G stability - default value)

T_{amb} = Ambient air temperature (°C) [If temperature is missing, the default value will be used]

All other parameters are as defined in section 10.2.6.1.

10.2.7 Calculation of the Effective Plume Height

The effective plume height, H, is determined using section 10.2.6 results for the momentum plume rise, ΔH , and the terrain height, TERAIN:

$$H = STACKH + \Delta H - TERAIN, meter$$
 (10-16)

Where: TERAIN = Difference between the plant base height above mean sea level (MSL) and the receptor point height above MSL, meter >0.0.

10.2.8 Determination of Affected Sectors

The wind direction for the hour determined which sector will be affected. Sectors are 22.5° arcs and are classified according to the following scheme:

TABLE 10.2-2 WIND DIRECTION TABLE

Sector Number	Compass Direction	Wind Direction (WD)
1	N	0.0° ≤ WD < 11.25° or
		$348.75^{\circ} \le WD \le 360.00^{\circ}$
2	NNE	11.25° ≤ WD < 33.75°
3	NE	$33.75^{\circ} \leq WD < 56.25^{\circ}$
4	ENE	56.25° ≤ WD < 78.75°
5	E	78.75° ≤ WD < 101.25°
6	ESE	101.25° ≤ WD < 123.75°
7	SE	123.75° ≤ WD < 146.25°
8	SSE	146.25° ≤ WD < 168.75°
9	S	168.75° ≤ WD < 191.25°
10	SSW	191.25° ≤ WD < 213.75°
11	SW	213.75° ≤ WD < 236.25°
12	WSW	236.25° ≤ WD < 258.75°
13	W	258.75° < WD < 281.25°
14	WNW	281.25° < WD < 303.75°
15	NW	$303.75^{\circ} \le WD < 326.25^{\circ}$
16	NNW	326.25° ≤ WD < 348.75°

For elevated releases, the wind speed at the upper met tower level is used; ground releases use the speed of the wind at the lower met tower level. The wind direction is the same at both levels. During periods of calm wind, the wind speed is set at 0.5 meters/second the anemometer threshold value and assigned the direction measured for the hour.

10.2.9 Calculation of Depletion and Deposition Factors

The depletion, DPF, and deposition, DPSF, factors are taken from the tables below which have been derived from curves found in Regulatory Guide 1.111. Both the DPF and DPSF values depend on the effective plume height, H, the stability class, S, and the distance, X, to the receptor.

The Regulatory Guide 1.111 curves represent plumes that are 100, 60, 30, and 0 (ground-level) meters above the ground. For plume heights and receptor distances other than those listed, the factors are interpolated from the tables. The model assumes that, after full plume rise is achieved, the plume cannot get higher from the ground. The derivation of these curves assumed no change in terrain height with downwind distance. Since topography does change with distance, as does the vertical distance between the plume centerline and the ground, use more than one depletion or deposition value as the plume travels away from the plant with distance.

TABLE 10.2-3 DPF - DEPLETION FACTORS FROM FIGURES 2 THROUGH 5 OF REGULATORY GUIDE 1.111

Height of	Pasquill	Distance (meters)									
Release (m)	Stability Class	200	500	1,000	2,000	3,000	6,000	10,000	30,000	50,000	80,000
Ground	All	0.970	0.936	0.900	0.860	0.832	0.770	0.714	0.590	0.517	0.440
30	A,B,C,	0.990	0.964	0.935	0.900	0.875	0.828	0.793	0.680	0.590	0.478
30	D .	1.000	0.985	0.960	0.920	0.900	0.850	0.810	0.707	0.650	0.593
30	E,F,G	1.000	1.000	1.000	1.000	1.000	1.000	0.970	0.792	0.664	0.546
60	A,B,C	1.000	0.985	0.967	0.942	0.928	0.878	0.839	0.700	0.617	0.500
60	D	1.000	1.000	1.000	0.970	0.950	0.910	0.870	0.767	0.707	0.646
60	E,F,G	1.000	1.000	1.000	1.000	1.000	1.000	1.000	1.000	1.000	0.977
100	A,B,C	1.000	1.000	0.978	0.950	0.932	0.885	0.850	0.725	0.628	0.500
100	D	1.000	1.000	1.000	0.989	0.982	0.946	0.910	0.807	0.746	0.685
100	E,F,G	1.000	1.000	1.000	1.000	1.000	1.000	1.000	1.000	1.000	1.000

TABLE 10.2-4

DPSF - DEPOSITION FACTORS
FROM FIGURES 6 THROUGH 9 OF REGULATORY GUIDE 1.111 (m-1)*

Height of	Pasquill	Distance (meters)									
Release (m) Stability Class	200	500	1,000	2,000	3,000	6,000	10,000	30,000	50,000	80,000	
Ground	All	1.25E-04	8.00E-05	5.40E-05	3.20E-05	2.60E-05	1.50E-05	9.90E-06	4.50E-06	3.00E-06	2.00E-06
30	All	1.10E-04	8.00E-05	4.20E-05	2.40E-05	1.80E-05	1.10E-05	8.00E-06	4.80E-06	4.00E-06	3.50E-06
30	A,B,C,	5.50E-06	4.10E-06	4.80E-05	3.00E-05	2.40E-05	1.30E-05	8.00E-06	3.40E-06	2.30E-06	1.60E-06
30	D	1.00E-11	1.00E-10	1.00E-09	1.00E-08	1.00E-07	2.00E-06	6.30E-06	8.80E-06	5.30E-06	3.00E-06
60	E,F,G	1.80E-05	4.40E-05	3.80E-05	2.40E-05	1.80E-05	1.10E-05	8.20E-06	5.00E-06	4.20E-06	3.50E-06
60	A,B,C	2.80E-07	5.50E-06	1.60E-05	2.00E-05	1.80E-05	1.30E-05	8.90E-06	3.60E-06	2.50E-06	1.70E-06
60	D	1.00E-14	1.00E-13	1.00E-12	1.00E-11	1.00E-10	1.00E-09	1.00E-08	1.60E-08	2.00E-07	6.80E-07
100	E,F,G	4.00E-06	2.60E-05	3.30E-05	2.40E-05	1.70E-05	1.10E-05	8.10E-06	5.00E-06	4.50E-06	3.70E-06
100	A,B,C	1.00E-08	2.60E-07	2.50E-06	9.00E-06	1.10E-05	1.00E-05	7.50E-06	3.90E-06	2.80E-06	1.90E-06
100	D	1.00E-08	2.60E-07	2.50E-06	9.00E-06	1.10E-05	1.00E-05	7.50E-06	3.90E-06	2.80E-06	1.90E-06
100	E,F,G	1.00E-15	1.00E-15	1.00E-18	1.00E-15						

10.2.10 Ground Level X/Q, D2DPXQ, D1XQ, D/Q Analysis

10.2.10.1 Undecayed, Undepleted Plume Relative Concentration, X/Q

The atmospheric concentration of effluent at ground level, normalized by the source term Q, is given by the following equation:

$$X/Q = 2.032(TCORR)/WSP_L(X)A_{min}, sec/m3$$
(10-17)

Where:
$$A_{min}$$
 = The lesser of the two values obtained by equations (10-10) and (10-11), meter

2.032 = The constant
$$(2/\pi)^{\text{w}}$$
 divided by the width in radians of a 22.5° sector (i.e., $\pi/8$, dimensionless

10.2.10.2 Decayed, Depleted Radioiodine and Particulate Relative Concentration, D2DPXQ

The decayed, depleted radioiodine concentration, D2DPXQ, is calculated in accordance with the following equation:

$$D2DPXQ = DPF(DC2)X/Q, sec/m3$$
(10-18)

$$= \exp[-0.693(X)/t_{*}(WSP_{1})]$$

$$=$$
 exp[-0.693(X)/(8 day)(24 hr/day)(3600 sec/hr)(WSP_L)]

$$=$$
 exp[-1.00E-06(X/WSP_L)]

10.2.10.3 Decayed Noble Gas Plume Relative Concentration, D1XQ

The decayed noble gas plume relative concentration, D1XQ, is calculated in accordance with the following equation:

$$D1XQ = DC1 (X/Q), sec/m^3$$
 (10-19)

Where: DC1 = The noble gas decay factor, dimensionless

 $= \exp[-0.693(X)/t_{*}(WSP_{L})]$

= exp [-0.693(X)/(2.26 day)(24 hr/day) (3600 sec/hr)(WSP_L)]

= exp [-3.55E-06 (X/WSP_L)]

10.2.10.4 Radioiodine and Particulate Relative Deposition, D/Q

The relative deposition for radioiodines and particulates, D/Q is calculated in accordance with the following equation:

$$D/Q = [DPSF(DC2)(TCORR)]/[(2\pi/16)X], m^{-2}$$
 (10-20)

Where: DPSF = The deposition factor calculated per section 10.2.9, m⁻¹

10.2.11 Elevated X/Q, D2DPXQ, D1XQ, D/Q Analysis

DC2

10.2.11.1 Undecayed, Undepleted Plume Relative Concentration, X/Q

The atmospheric concentration of effluent at elevated level, normalized by the source term Q, is given by the following equation:

$$X/Q = [2.032(1-TCORR)exp[-0.5(H/\sigma_z)^2]]/[STACWS(X) \sigma_z], sec/m^3$$
 (10-21)

Where: All parameters are as previously defined.

10.2.11.2 Decayed, Depleted Radioiodine and Particulate Relative Concentration, D2DPXQ

The calculation of D2DPXQ for elevated releases follows section 10.2.10.2 methodology with the exception that the WSPL value used in the calculation of DC2 in equation (10-21) is replaced by the STACWS value and the equation (10-24) X/Q is used.

$$D2DPXQ = DPF(DC2)X/Q, sec/m3$$
(10-22)

Where: DPF = The depletion factor calculated per section 10.2.9, dimensionless

= The radioiodine 8 day decay factor, dimensionless

 $= \exp[-0.693(X)/t_{\text{**}}(STACWS)]$

= exp[-0.693(X)/(8 day)(24 hr/day)(3600 sec/hr) (STACWS)]

= exp[-1.00E-06(X/ STACWS)]

10.2.11.3 Decayed Noble Gas Plume Relative Concentration, D1XQ

The calculation of D1XQ for elevated releases follows section 10.2.10.3 methodology by substituting the equation (10-24) X/Q value into equation (10-22) and STACWS for WSPL in the calculation of DC1.

$$D1XQ = DC1 (X/Q), sec/m3$$

(10-23)

Where: DC1

1

= The noble gas decay factor, dimensionless

= exp $[-0.693(X)/t_{\circ}(STACWS)]$

= exp [-0.693(X)/(2.26 day)(24 hr/day (3600 sec/hr)(

STACWS)]

= exp [-3.55E-06 (X/STACWS)]

10.2.11.4 Radioiodine and Particulate Relative Deposition, D/Q

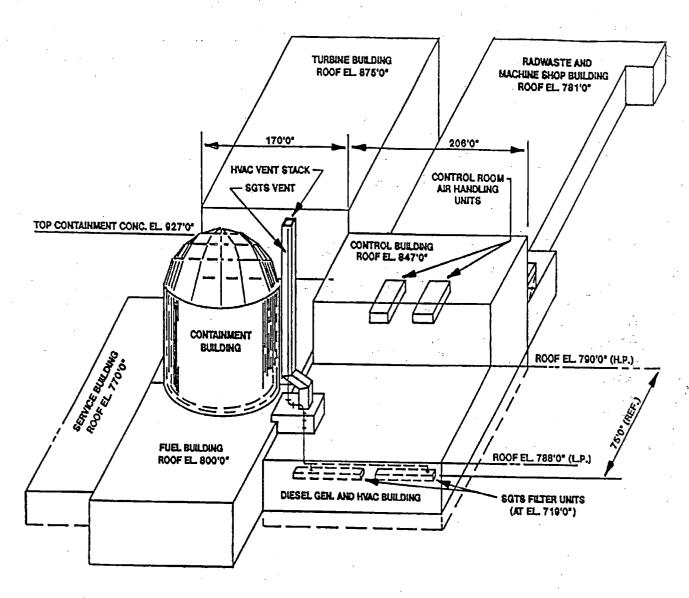
The calculation of D/Q for elevated releases follows section 10.2.10.4 methodology by substituting (1-TCORR) for the TCORR term in equation (10-23) and STACWS for WSPL in the calculation of DC2.

$$D/Q = [DPSF(1-TCORR)]/[(2\pi/16)X], m^{-2}$$

(10-24)

Where: DPSF = The deposition factor calculated per section 10.2.9, m⁻¹

Table 10.2-5
GASEOUS EFFLUENT RELEASE POINT CHARACTERISTICS



	HVAC Exhaust Stack	SGTS Exhaust Stack
Release Point Height (m)	61	61
Building Height (m)	58	58
Release Point Geometry	Duct	Pipe
Release Point Area (m ²)	11.15	0.15
Release Point Diameter (m)	3.77*	0.44
Annual Average Flow Rate (m ³ /sec)	111.71	1.89
Vertical Exit Velocity (m/sec)	10.02	12.49
~		